JSC ProCredit Bank

International Financial Reporting Standards Consolidated and Separate Financial Statements, Management Report and Independent Auditors' Report 31 December 2021

TABLE OF CONTENTS

INDEPENDENT AUDITORS' REPORT

CONSOLIDATED AND SEPARATE FINANCIAL STATEMENTS

CC	ONSOLIDATED AND SEPARATE STATEMENTS OF FINANCIAL POSITION	1
CC	ONSOLIDATED AND SEPARATE STATEMENTS OF PROFIT OR LOSS AND	
	THER COMPREHENSIVE INCOME	2
	DNSOLIDATED AND SEPARATE STATEMENTS OF CHANGES IN EQUITY	3
	ONSOLIDATED AND SEPARATE STATEMENTS OF CASH FLOWS	4
	TOOLIDATED THAD SELFMANTE STATEMENTS OF CASHITES WS	7
NC	OTES TO THE CONSOLIDATED AND SEPARATE FINANCIAL STATEMENTS	
1.		5
2.	BUSINESS ENVIRONMENT	5
3.	SUMMARY OF SIGNIFICANT ACCOUNTING POLICIES	
4.	USE OF ESTIMATES AND JUDGEMENTS	
	NEW STANDARS AND INTERPRETATIONS NOT YET ADOPTED	
	CASH AND BALANCES WITH THE NBG	
7.	DUE FROM BANKS	
8.	INVESTMENTS IN DEBT SECURITIES	
9.	INVESTMENTS	
	LOANS AND ADVANCES TO CUSTOMERS	
	INVESTMENT PROPERTIES	
12.	INTANGIBLE ASSETS	28
13.	PROPERTY AND EQUIPMENT	29
	RIGHT-OF-USE ASSETS	
15.	OTHER ASSETS	30
16.	DUE TO BANKS	31
17.	CUSTOMER ACCOUNTS	31
18.	OTHER BORROWED FUNDS	33
19.	OTHER LIABILITIES	34
20.	INCOME TAXES	34
	SUBORDINATED DEBT	
22.	SHARE CAPITAL AND SHARE PREMIUM	35
23.	NET DEBT RECONCILIATION	36
24.	NET INTEREST INCOME	37
	FEE AND COMMISSION INCOME AND EXPENSES	
	OTHER ADMINISTRATIVE EXPENSES	
	OTHER OPERATING INCOME AND EXPENSES	
28.	FINANCIAL RISK AND CAPITAL MANAGEMENT	39
	FAIR VALUE OF FINANCIAL INSTRUMENTS	
	CONTINGENT LIABILITIES AND COMMITMENTS	
	RELATED PARTY TRANSACTIONS	
32.	EVENTS AFTER THE END OF THE REPORTING PERIOD	64
~ -		
CO	NSOLIDATED AND SEPARATE MANAGEMENT REPORT	65



Tel: +995 32 2545 845 Fax: +995 32 2188 188 www.bdo.ge

INDEPENDENT AUDITOR'S REPORT

To the Shareholders and Management of JSC ProCredit Bank

Report on the Audit of the Consolidated and Separate Financial Statements

Opinion

We have audited the consolidated and separate financial statements of JSC ProCredit Bank (the "Bank") and its subsidiary (the "Group") which comprise:

- the consolidated and separate statements of financial position as at 31 December 2021;
- the consolidated and separate statements of comprehensive income, consolidated and separate statements of changes in equity, and consolidated and separate statements of cash flows for the year then ended; and
- notes to the consolidated and separate financial statements, including a summary of significant accounting policies.

In our opinion, the accompanying consolidated and separate financial statements present fairly, in all material respects, the consolidated and separate financial position of the Group and the Bank as at 31 December 2021, and their consolidated and separate financial performance and their cash flows for the year then ended in accordance with International Financial Reporting Standards (IFRSs).

Basis for Opinion

We conducted our audit in accordance with International Standards on Auditing (ISAs). Our responsibilities under those standards are further described in the Auditor's Responsibilities for the Audit of the Consolidated and Separate Financial Statements section of our report. We are independent of the Group and the Bank in accordance with the International Ethics Standards Board for Accountants' Code of Ethics for Professional Accountants (IESBA Code) together with the ethical requirements that are relevant to our audit of the consolidated and separate financial statements in Georgia, and we have fulfilled our other ethical responsibilities in accordance with these requirements and the IESBA Code. We believe that the audit evidence we have obtained is sufficient and appropriate to provide a basis for our opinion.

Other Matter

The consolidated and separate financial statements of JSC ProCredit Bank and its subsidiary for the year ended 31 December 2020, were audited by another auditor who expressed an unmodified opinion on those statements on 6 May 2021.



Other Information

Other information comprises the information included in the Group's and the Bank's consolidated and separate management report. Other information was obtained before the date of auditor's report and management is responsible for it. Our opinion on the consolidated and separate financial statements does not cover the other information.

In connection with our audit of the consolidated and separate financial statements, our responsibility is to read the other information and, in doing so, consider whether the other information is materially inconsistent with the consolidated and separate financial statements, or our knowledge obtained in the audit or otherwise appears to be materially misstated. If, based on the work we have performed, we conclude that there is a material misstatement of this other information, we are required to report that fact. We have nothing to report in this regard.

Responsibilities of Management and Those Charged with Governance for the Consolidated and Separate Financial Statements

Management is responsible for the preparation and fair presentation of the consolidated and separate financial statements in accordance with IFRSs, and for such internal control as management determines is necessary to enable the preparation of consolidated and separate financial statements that are free from material misstatement, whether due to fraud or error.

In preparing the consolidated and separate financial statements, management is responsible for assessing the Group's and the Bank's ability to continue as a going concern, disclosing, as applicable, matters related to going concern and using the going concern basis of accounting unless management either intends to liquidate the Group and the Bank or to cease operations, or has no realistic alternative but to do so.

Those charged with governance are responsible for overseeing the Group's and the Bank's consolidated and separate financial reporting process.

Auditor's Responsibilities for the Audit of the Consolidated and Separate Financial Statements

Our objectives are to obtain reasonable assurance about whether the consolidated and separate financial statements as a whole are free from material misstatement, whether due to fraud or error, and to issue an auditor's report that includes our opinion. Reasonable assurance is a high level of assurance, but is not a guarantee that an audit conducted in accordance with ISAs will always detect a material misstatement when it exists. Misstatements can arise from fraud or error and are considered material if, individually or in the aggregate, they could reasonably be expected to influence the economic decisions of users taken on the basis of these consolidated and separate financial statements.

As part of an audit in accordance with ISAs, we exercise professional judgment and maintain professional scepticism throughout the audit. We also:

Identify and assess the risks of material misstatement of the consolidated and separate financial statements, whether due to fraud or error, design and perform audit procedures responsive to those risks, and obtain audit evidence that is sufficient and appropriate to provide a basis for our opinion. The risk of not detecting a material misstatement resulting from fraud is higher than for one resulting from error, as fraud may involve collusion, forgery, intentional omissions, misrepresentations, or the override of internal control.



- Obtain an understanding of internal control relevant to the audit in order to design audit procedures
 that are appropriate in the circumstances, but not for the purpose of expressing an opinion on the
 effectiveness of the Group's and the Bank's internal control.
- Evaluate the appropriateness of accounting policies used and the reasonableness of accounting estimates and related disclosures made by management.
- Conclude on the appropriateness of management's use of the going concern basis of accounting and, based on the audit evidence obtained, whether a material uncertainty exists related to events or conditions that may cast significant doubt on the Group's and the Bank's ability to continue as a going concern. If we conclude that a material uncertainty exists, we are required to draw attention in our auditor's report to the related disclosures in the consolidated and separate financial statements or, if such disclosures are inadequate, to modify our opinion. Our conclusions are based on the audit evidence obtained up to the date of our auditor's report. However, future events or conditions may cause the Group and the Bank to cease to continue as a going concern.
- Evaluate the overall presentation, structure and content of the consolidated and separate financial statements represent the underlying transactions and events in a manner that achieves fair presentation.
- Obtain sufficient appropriate audit evidence regarding the financial information of the entities or business activities within the Group to express an opinion on the consolidated financial statements. We are responsible for the direction, supervision and performance of the group audit. We remain solely responsible for our audit opinion.

We communicate with those charged with governance regarding, among other matters, the planned scope and timing of the audit and significant audit findings, including any significant deficiencies in internal control that we identify during our audit.

Report on Other Legal and Regulatory Requirements

In our opinion, based on the work undertaken in the course of the audit:

- The information given in the Group's and the Bank's 2021 consolidated and separate management report is consistent in all material respect with the 2021 consolidated and separate financial statements; and
- The 2021 consolidated and separate management report includes the information required by the Article 7 of the Georgian Law on Accounting, Reporting and Auditing in all material respect.

Responsibilities of Management and Those Charged with Governance for the Consolidated and Separate Management report

Management is responsible for the preparation of the consolidated and separate management report in accordance with the Georgian Law on Accounting, Reporting and Auditing.

Those charged with governance are responsible for overseeing the preparation process of consolidated and separate management report.



Auditor's responsibilities for the Consolidated and Separate Management report

Our responsibility is to express opinion on the consolidated and separate management report provided by the Group and the Bank as of whether it is consistent with the consolidated and separate financial statements as well as whether it includes information required by Law on accounting, reporting and auditing, Article 7.

The engagement partner responsible for the audit resulting in this independent auditor's report is:

vane Zhuzhunashvili (Registration # SARAS-A-720718)

For and on behalf of BDO Audit LLC

Tbilisi, Georgia

13 May 2022

Tel: +995 32 2545 845 Tel: +995 32 2188 188 www.bdo.ge

INDEPENDENT AUDITOR'S REPORT

To the Shareholders and Management of JSC ProCredit Bank

Report on the Audit of the Consolidated and Separate Financial Statements

Opinion

We have audited the consolidated and separate financial statements of JSC ProCredit Bank (the "Bank") and its subsidiary (the "Group") which comprise:

- the consolidated and separate statements of financial position as at 31 December 2021;
- the consolidated and separate statements of comprehensive income, consolidated and separate statements of changes in equity, and consolidated and separate statements of cash flows for the year then ended; and
- notes to the consolidated and separate financial statements, including a summary of significant accounting policies.

In our opinion, the accompanying consolidated and separate financial statements present fairly, in all material respects, the consolidated and separate financial position of the Group and the Bank as at 31 December 2021, and their consolidated and separate financial performance and their cash flows for the year then ended in accordance with International Financial Reporting Standards (IFRSs).

Basis for Opinion

We conducted our audit in accordance with International Standards on Auditing (ISAs). Our responsibilities under those standards are further described in the *Auditor's Responsibilities for the Audit of the Consolidated and Separate Financial Statements section* of our report. We are independent of the Group and the Bank in accordance with the International Ethics Standards Board for Accountants' *Code of Ethics for Professional Accountants* (IESBA Code) together with the ethical requirements that are relevant to our audit of the consolidated and separate financial statements in Georgia, and we have fulfilled our other ethical responsibilities in accordance with these requirements and the IESBA Code. We believe that the audit evidence we have obtained is sufficient and appropriate to provide a basis for our opinion.

Other Matter

The consolidated and separate financial statements of JSC ProCredit Bank and its subsidiary for the year ended 31 December 2020, were audited by another auditor who expressed an unmodified opinion on those statements on 6 May 2021.



Other Information

Other information comprises the information included in the Group's and the Bank's consolidated and separate management report. Other information was obtained before the date of auditor's report and management is responsible for it. Our opinion on the consolidated and separate financial statements does not cover the other information.

In connection with our audit of the consolidated and separate financial statements, our responsibility is to read the other information and, in doing so, consider whether the other information is materially inconsistent with the consolidated and separate financial statements, or our knowledge obtained in the audit or otherwise appears to be materially misstated. If, based on the work we have performed, we conclude that there is a material misstatement of this other information, we are required to report that fact. We have nothing to report in this regard.

Responsibilities of Management and Those Charged with Governance for the Consolidated and Separate Financial Statements

Management is responsible for the preparation and fair presentation of the consolidated and separate financial statements in accordance with IFRSs, and for such internal control as management determines is necessary to enable the preparation of consolidated and separate financial statements that are free from material misstatement, whether due to fraud or error.

In preparing the consolidated and separate financial statements, management is responsible for assessing the Group's and the Bank's ability to continue as a going concern, disclosing, as applicable, matters related to going concern and using the going concern basis of accounting unless management either intends to liquidate the Group and the Bank or to cease operations, or has no realistic alternative but to do so.

Those charged with governance are responsible for overseeing the Group's and the Bank's consolidated and separate financial reporting process.

Auditor's Responsibilities for the Audit of the Consolidated and Separate Financial Statements

Our objectives are to obtain reasonable assurance about whether the consolidated and separate financial statements as a whole are free from material misstatement, whether due to fraud or error, and to issue an auditor's report that includes our opinion. Reasonable assurance is a high level of assurance, but is not a guarantee that an audit conducted in accordance with ISAs will always detect a material misstatement when it exists. Misstatements can arise from fraud or error and are considered material if, individually or in the aggregate, they could reasonably be expected to influence the economic decisions of users taken on the basis of these consolidated and separate financial statements.

As part of an audit in accordance with ISAs, we exercise professional judgment and maintain professional scepticism throughout the audit. We also:

Identify and assess the risks of material misstatement of the consolidated and separate financial statements, whether due to fraud or error, design and perform audit procedures responsive to those risks, and obtain audit evidence that is sufficient and appropriate to provide a basis for our opinion. The risk of not detecting a material misstatement resulting from fraud is higher than for one resulting from error, as fraud may involve collusion, forgery, intentional omissions, misrepresentations, or the override of internal control.



- Obtain an understanding of internal control relevant to the audit in order to design audit procedures that are appropriate in the circumstances, but not for the purpose of expressing an opinion on the effectiveness of the Group's and the Bank's internal control.
- Evaluate the appropriateness of accounting policies used and the reasonableness of accounting estimates and related disclosures made by management.
- Conclude on the appropriateness of management's use of the going concern basis of accounting and, based on the audit evidence obtained, whether a material uncertainty exists related to events or conditions that may cast significant doubt on the Group's and the Bank's ability to continue as a going concern. If we conclude that a material uncertainty exists, we are required to draw attention in our auditor's report to the related disclosures in the consolidated and separate financial statements or, if such disclosures are inadequate, to modify our opinion. Our conclusions are based on the audit evidence obtained up to the date of our auditor's report. However, future events or conditions may cause the Group and the Bank to cease to continue as a going concern.
- Evaluate the overall presentation, structure and content of the consolidated and separate financial statements represent the underlying transactions and events in a manner that achieves fair presentation.
- Obtain sufficient appropriate audit evidence regarding the financial information of the entities or business activities within the Group to express an opinion on the consolidated financial statements. We are responsible for the direction, supervision and performance of the group audit. We remain solely responsible for our audit opinion.

We communicate with those charged with governance regarding, among other matters, the planned scope and timing of the audit and significant audit findings, including any significant deficiencies in internal control that we identify during our audit.

Report on Other Legal and Regulatory Requirements

In our opinion, based on the work undertaken in the course of the audit:

- The information given in the Group's and the Bank's 2021 consolidated and separate management report is consistent in all material respect with the 2021 consolidated and separate financial statements; and
- The 2021 consolidated and separate management report includes the information required by the Article 7 of the Georgian Law on Accounting, Reporting and Auditing in all material respect.

Responsibilities of Management and Those Charged with Governance for the Consolidated and Separate Management report

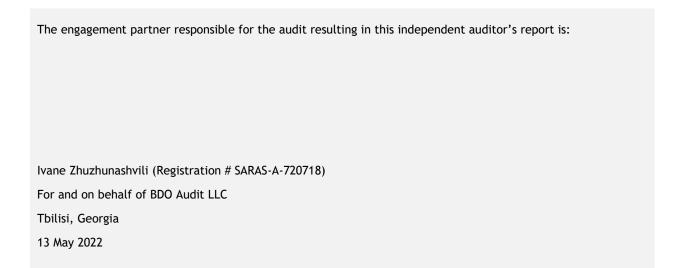
Management is responsible for the preparation of the consolidated and separate management report in accordance with the Georgian Law on Accounting, Reporting and Auditing.

Those charged with governance are responsible for overseeing the preparation process of consolidated and separate management report.



Auditor's responsibilities for the Consolidated and Separate Management report

Our responsibility is to express opinion on the consolidated and separate management report provided by the Group and the Bank as of whether it is consistent with the consolidated and separate financial statements as well as whether it includes information required by Law on accounting, reporting and auditing, Article 7.



Consolidated and Separate Statements of Financial Position

in '000 GEL		Consoli	idated	Separate			
11 000 GEE		31 December	31 December	31 December	31 December		
	Notes	2021	2020	2021	2020		
Assets				12757 1275 127			
Cash and balances with the NBG	6	186,602	199,902	186,602	199,902		
Mandatory reserve deposits with NBG		204,717	215,459	204,717	215,459		
Investments in debt securities	8	41,690	51,465	41,690	51,465		
Investments in equity securities	9	234	234	234	234		
Investments in subsidiary	9	, -	-	6,100	6,100		
Due from banks	7	15,164	31,978	15,162	31,978		
Financial assets at fair value through profit or loss		1,306	-	1,306	-		
Loans and advances to customers	10	1,329,729	1,354,923	1,329,729	1,354,923		
Current tax asset			4,019	-	4,019		
Investment properties	11	4,949	5,103	4,940	5,094		
	12	1,519	781	1,519	781		
Intangible assets	13	44,247	47,875	44,247	47,875		
Property and equipment	14	1,694	1,951	1,694	1,951		
Right-of-use assets Other assets	15	7,496	9,668	5,491	6,297		
			1 022 250	1 042 421	1,926,078		
Total assets		1,839,347	1,923,358	1,843,431	1,720,078		
Liabilities							
Due to banks	16	1,103	55,717	1,103	55,717		
Financial liabilities at fair value through		100	3,415	100	3,415		
profit or loss	17	1.011.720	977,404	1,018,055	982,985		
Customer accounts	17	1,011,729		514,936			
Other borrowed funds	18	514,936	582,858	25,400			
Subordinated debt	21	25,400	53,753	1,886			
Lease liabilities	23	1,886	2,300	6,085	1		
Current tax liability	32020	6,085		1275 (1000)			
Other liabilities	19	7,121	1,462	7,028			
Other provisions	900000	855	721	855			
Deferred tax liability	20	1,291	2,639	1,291	2,639		
Total liabilities		1,570,506	1,680,269	1,576,739	1,685,485		
Equity							
Share capital	22	112,483	100,352	112,483	100,352		
Share premium	22	72,118		500000000000000000000000000000000000000	51,324		
Retained earnings		84,240					
Total equity		268,841	243,089	266,692	240,593		
Total equity and liabilities		1,839,347	1,923,358	1,843,431	1,926,078		

Approved for issue and signed on behalf of the Board of Directors on 13 May 2022.

Marita Sheshaberidze Director Nana Chikvaidze Chief Accountant

Consolidated and Separate Statements of Profit or Loss and Other Comprehensive Income

in '000 GEL		Consoli	dated	Separate		
m oo GEE	Notes	2021	2020	2021	2020	
Interest income calculated using effective interest rate method Interest expense		111,717 (39,007)	94,796 (37,948)	111,717 (39,007)	94,796 (37,948)	
Net interest income	24	72,710	56,848	72,710	56,848	
Reversal/(Charge) of impairment losses on loans	10	3,853	(4,868)	3,853	(4,868)	
Net interest income after provision for loan impairment		76,563	51,980	76,563	51,980	
Fee and commission income	25	13,599	11,835	13,599	11,836	
Fee and commission expenses	25	(12,319)	(11,791)	(12,319)	(11,791)	
Net (loss)/gain from trading in foreign currency		16,146	(360)	16,146	(360)	
Net foreign exchange translation gain/(loss)		(10,057)	12,142	(10,057)	12,142	
Fair value change of derivatives		4,712	(2,267)	4,712	(2,267)	
Personnel expenses		(14,263)	(13,140)	(14,204)	(13,085)	
Other administrative expenses	26	(25,039)	(22,524)	(24,981)	(22,470)	
Other operating income	27(a)	4,861	5,090	2,826	3,862	
Other operating expense	27(b)	(4,003)	(1,168)	(1,738)	(1,159)	
Profit before income tax		50,200	29,797	50,547	28,688	
Income tax expense	20	(8,755)	(1,062)	(8,755)	(1,062)	
Profit and total comprehensive income for the year		41,445	28,735	41,792	27,626	

Approved for issue and signed on behalf of the Board of Directors on 13 May 2022.

Marita Sheshaberidze

Director

Nana Chikvaidze Chief Accountant

Consolidated and Separate Statements of Changes in Equity

in '000 GEL		Consoli	idated		Separate				
	Notes	Share capital	Share premium	Retained earnings	Total	Share capital	Share premium	Retained earnings	Total
Balance at 1 January 2020		100,352	51,324	62,678	214,354	100,352	51,324	61,291	212,967
Total comprehensive income					- 1				
Profit for the year			-	28,735	28,735			27,626	27,626
Total comprehensive income for the year		-	-	28,735	28,735	-		27,626	27,626
Balance at 31 December 2020		100,352	51,324	91,413	243,089	100,352	51,324	88,917	240,593
Balance at 1 January 2021		100,352	51,324	91,413	243,089	100,352	51,324	88,917	240,593
Total comprehensive income Profit for the year		-	-	41,445	41,445	_		41,792	41,792
Total comprehensive income for the year		-	-	41,445	41,445	-	٠	41,792	41,792
Dividends declared	22		-	(48,618)	(48,618)			(48,618)	(48,618)
Shares issued	22	12,131	20,794	-	32,925	12,131	20,794	-	32,925
Transactions with owners, recorded directly in equity		12,131	20,794	(48,618)	(15,693)	12,131	20,794	(48,618)	(15,693)
Balance at 31 December 2021		112,483	72,118	84,240	268,841	112,483	72,118	82,091	266,692

Approved for issue and signed on behalf of the Board of Directors on 13 May 2022.

Marita Sheshaberidze

Director

Nana Chikvaidze Chief Accountant

Consolidated and Separate Statements of Cash Flows

n '000 GEL		Consoli	dated	Separate		
11 000 GEE	Notes	2021	2020	2021	2020	
				50 5 4 5	20.700	
Profit before income tax	1202.0	50,200	29,797	50,547	28,688	
(Release)/Accrual of provision for loan impairment	10	(3,853)	4,868	(3,853)	4,868	
Depreciation and amortization		4,952	5,637	4,952	5,628	
Net foreign exchange translation loss/(gain)		10,057	(12,142)	10,057	(12,142)	
Fair value change of derivatives		(4,712)	2,267	(4,712)	2,267	
Accrual of other provisions		73	195	73	195	
Gain from disposal of property and equipment		(563)	(1,577)	(563)	(1,577)	
Net interest income		(72,710)	(52,559)	(72,710)	(52,559)	
Operating cash flows before changes in operating assets and liabilities		(16,556)	(23,514)	(16,209)	(24,632)	
Net change in assets and liabilities from operating activities after non-cash items:			,			
Mandatory reserve deposit with the NBG		(5,981)	(8,374)	(5,981)	(8,374)	
Loans and advances to customers		(81,696)	(111,550)	(81,696)	(110,254)	
Other assets		2,212	2,240	847	2,181	
Due to banks		(51,977)	(30,604)	(51,977)	(30,604)	
Financial assets and liabilities at fair value through profit or loss		91	(110)	91	(110)	
Customer accounts		97,195	105,704	97,940	107,197	
Other liabilities		6,058	(90)	6,331	(192)	
Total net change in assets and liabilities from operating		500 900 900 900	200000000000000000000000000000000000000			
activities after non-cash items		(34,098)	(42,784)	(34,445)	(40,156)	
Interest received		115,549	87,861	115,549	87,861	
Interest paid		(36,997)	(41,394)	(36,997)	(41,394)	
Income tax paid		-	(2,493)	-	(2,493)	
Net cash from/(used in) operating activities		27,898	(22,324)	27,898	(20,814)	
The cust it of the custom the custom to the						
Purchase of property and equipment and intangible assets		(3,587)	(2,944)	(3,587)	(2,944)	
Proceeds from sale of property and equipment and investment		2,498	4,363	2,498	2,853	
properties		2,498	4,303	2,470	2,055	
Purchase of investments in debt securities		(95,283)	(130,651)	(95,283)	(130,651)	
Proceeds from sale of investments in debt securities		104,898	101,139	104,898	101,139	
Cash flows from/(used in) investing activities		8,526	(28,093)	8,526	(29,603)	
Dividends paid	22	(48,618)	-	(48,618)	9	
Shares issued		32,925	-	32,925		
Payment of lease liabilities		(556)	(1,648)	(556)	(1,648	
Proceeds from other borrowed funds		54,051	162,592	54,051	162,592	
Repayments of other borrowed funds		(64,509)	(71,822)	(64,509)	(71,822	
Payments of subordinated debts		(23,647)	-	(23,647)		
Cash flows (used in)/from financing activities		(50,354)	89,122	(50,354)	89,122	
Cash nows (used in)/Holl imakeing activities						
Net (decrease)/increase in cash and cash equivalents		(13,930)	38,705	(13,930)	38,70	
Cash and cash equivalents at the beginning of the year		231,880	170,472	231,880	170,472	
Effects of exchange rate changes		(16,184)	22,703	(16,184)	22,70	
Zaran da		* CONTROL OF	11/20/20/20/20			
Cash and cash equivalents at the end of the year	6	201,766	231,880	201,766	231,880	

Approved for issue and signed on behalf of the Board of Directors on 13 May 2022.

Marita Sheshaberidze

Director

Nana Chikvaidze

Chief Accountant

4

Consolidated and Separate Statements of Financial Position

in '000 GEL		Consol		Separate		
		31 December	31 December	31 December	31 December	
	Notes	2021	2020	2021	2020	
Assets		106 602	100.002	107 700	100.002	
Cash and balances with the NBG	6	186,602	199,902	186,602	199,902	
Mandatory reserve deposits with NBG	0	204,717	215,459	204,717	215,459	
Investments in debt securities	8	41,690	51,465	41,690	51,465	
Investments in equity securities	9	234	234	234	234	
Investments in subsidiary	9	-	-	6,100	6,100	
Due from banks	7	15,164	31,978	15,162	31,978	
Financial assets at fair value through profit or		1,306	_	1,306	_	
loss		ŕ				
Loans and advances to customers	10	1,329,729	1,354,923	1,329,729	1,354,923	
Current tax asset		-	4,019	-	4,019	
Investment properties	11	4,949	5,103	4,940	5,094	
Intangible assets	12	1,519	781	1,519	781	
Property and equipment	13	44,247	47,875	44,247	47,875	
Right-of-use assets	14	1,694	1,951	1,694	1,951	
Other assets	15	7,496	9,668	5,491	6,297	
Total assets		1,839,347	1,923,358	1,843,431	1,926,078	
Liabilities						
Due to banks	16	1,103	55,717	1,103	55,717	
Financial liabilities at fair value through		100	3,415	100	3,415	
profit or loss			,			
Customer accounts	17	1,011,729	977,404	1,018,055	982,985	
Other borrowed funds	18	514,936	582,858	514,936	582,858	
Subordinated debt	21	25,400	53,753	25,400	53,753	
Lease liabilities	23	1,886	2,300	1,886	2,300	
Current tax liability		6,085	-	6,085	-	
Other liabilities	19	7,121	1,462	7,028	1,097	
Other provisions		855	721	855	721	
Deferred tax liability	20	1,291	2,639	1,291	2,639	
Total liabilities		1,570,506	1,680,269	1,576,739	1,685,485	
Equity	22		400 4==		100 2==	
Share capital	22	112,483	100,352	112,483	100,352	
Share premium	22	72,118	51,324	72,118	51,324	
Retained earnings		84,240	91,413	82,091	88,917	
Total equity		268,841	243,089	266,692	240,593	
Total equity and liabilities		1,839,347	1,923,358	1,843,431	1,926,078	

Approved for issue and signed on behalf of the Board of Directors on 13 May 2022.					
Marita Sheshaberidze Director	Nana Chikvaidze Chief Accountant				

Consolidated and Separate Statements of Profit or Loss and Other Comprehensive Income

in '000 GEL		Consoli	dated	Separate		
	Notes	2021	2020	2021	2020	
Interest income calculated using effective interest rate method Interest expense		111,717 (39,007)	94,796 (37,948)	111,717 (39,007)	94,796 (37,948)	
Net interest income	24	72,710	56,848	72,710	56,848	
Reversal/(Charge) of impairment losses on loans	10	3,853	(4,868)	3,853	(4,868)	
Net interest income after provision for loan impairment		76,563	51,980	76,563	51,980	
Fee and commission income	25	13,599	11,835	13,599	11,836	
Fee and commission expenses	25	(12,319)	(11,791)	(12,319)	(11,791)	
Net (loss)/gain from trading in foreign currency		16,146	(360)	16,146	(360)	
Net foreign exchange translation gain/(loss)		(10,057)	12,142	(10,057)	12,142	
Fair value change of derivatives		4,712	(2,267)	4,712	(2,267)	
Personnel expenses		(14,263)	(13,140)	(14,204)	(13,085)	
Other administrative expenses	26	(25,039)	(22,524)	(24,981)	(22,470)	
Other operating income	27(a)	4,861	5,090	2,826	3,862	
Other operating expense	27(b)	(4,003)	(1,168)	(1,738)	(1,159)	
Profit before income tax		50,200	29,797	50,547	28,688	
Income tax expense	20	(8,755)	(1,062)	(8,755)	(1,062)	
Profit and total comprehensive income for the year		41,445	28,735	41,792	27,626	

Approved for issue and signed on behalf of	of the Board of Directors on 13 May 2022.
Marita Sheshaberidze Director	Nana Chikvaidze Chief Accountant

Consolidated and Separate Statements of Changes in Equity

in '000 GEL	Consolidated Separate				rate				
	Notes	Share capital	Share premium	Retained earnings	Total	Share capital	Share premium	Retained earnings	Total
Balance at 1 January 2020		100,352	51,324	62,678	214,354	100,352	51,324	61,291	212,967
Total comprehensive income									
Profit for the year		-	-	28,735	28,735	1	-	27,626	27,626
Total comprehensive income for the year		-	-	28,735	28,735	-	-	27,626	27,626
Balance at 31 December 2020		100,352	51,324	91,413	243,089	100,352	51,324	88,917	240,593
Balance at 1 January 2021		100,352	51,324	91,413	243,089	100,352	51,324	88,917	240,593
Total comprehensive income									
Profit for the year		-	-	41,445	41,445	-	-	41,792	41,792
Total comprehensive income for the year		-	-	41,445	41,445	-	-	41,792	41,792
Dividends declared	22	-	-	(48,618)	(48,618)			(48,618)	(48,618)
Shares issued	22	12,131	20,794	-	32,925	12,131	20,794	-	32,925
Transactions with owners, recorded directly in equity		12,131	20,794	(48,618)	(15,693)	12,131	20,794	(48,618)	(15,693)
Balance at 31 December 2021		112,483	72,118	84,240	268,841	112,483	72,118	82,091	266,692

Approved for issue and signed on behalf of t	he Board of Directors on 13 May 2022.
Marita Sheshaberidze Director	Nana Chikvaidze Chief Accountant

Consolidated and Separate Statements of Cash Flows

in '000 GEL		Consol	idated	Separate		
	Notes	2021	2020	2021	2020	
Profit before income tax		50.200	29,797	50 547	20 (00	
(Release)/Accrual of provision for loan impairment	10	50,200 (3,853)	4,868	50,547 (3,853)	28,688 4,868	
Depreciation and amortization	10	4,952	5,637	4,952	5,628	
Net foreign exchange translation loss/(gain)		10,057	(12,142)	10,057	(12,142)	
Fair value change of derivatives		(4,712)	2,267	(4,712)	2,267	
Accrual of other provisions		73	195	73	195	
Gain from disposal of property and equipment		(563)	(1,577)	(563)	(1,577)	
Net interest income		(72,710)	(52,559)	(72,710)	(52,559)	
Operating cash flows before changes in operating assets and						
liabilities		(16,556)	(23,514)	(16,209)	(24,632)	
Net change in assets and liabilities from operating activities after non-cash items:						
Mandatory reserve deposit with the NBG		(5,981)	(8,374)	(5,981)	(8,374)	
Loans and advances to customers		(81,696)	(111,550)	(81,696)	(110,254)	
Other assets		2,212	2,240	847	2,181	
Due to banks		(51,977)	(30,604)	(51,977)	(30,604)	
Financial assets and liabilities at fair value through profit or loss		91	(110)	91	(110)	
Customer accounts		97,195	105,704	97,940	107,197	
Other liabilities		6,058	(90)	6,331	(192)	
Total net change in assets and liabilities from operating activities after non-cash items		(34,098)	(42,784)	(34,445)	(40,156)	
Interest received		115,549	87,861	115,549	87,861	
Interest paid		(36,997)	(41,394)	(36,997)	(41,394)	
Income tax paid		_	(2,493)	_	(2,493)	
Net cash from/(used in) operating activities		27,898	(22,324)	27,898	(20,814)	
Purchase of property and equipment and intangible assets		(3,587)	(2,944)	(3,587)	(2,944)	
Proceeds from sale of property and equipment and investment		(3,367)	(2,)44)	(3,367)	(2,)44)	
properties		2,498	4,363	2,498	2,853	
Purchase of investments in debt securities		(95,283)	(130,651)	(95,283)	(130,651)	
Proceeds from sale of investments in debt securities		104,898	101,139	104,898	101,139	
Cash flows from/(used in) investing activities		8,526	(28,093)	8,526	(29,603)	
			, , , ,		` ' '	
Dividends paid	22	(48,618)	-	(48,618)	-	
Shares issued		32,925	-	32,925	-	
Payment of lease liabilities		(556)	(1,648)	(556)	(1,648)	
Proceeds from other borrowed funds		54,051	162,592	54,051	162,592	
Repayments of other borrowed funds		(64,509)	(71,822)	(64,509)	(71,822)	
Payments of subordinated debts		(23,647)	-	(23,647)	_	
Cash flows (used in)/from financing activities		(50,354)	89,122	(50,354)	89,122	
Net (decrease)/increase in cash and cash equivalents		(13,930)	38,705	(13,930)	38,705	
Cash and cash equivalents at the beginning of the year		231,880	170,472	231,880	170,472	
Effects of exchange rate changes		(16,184)	22,703	(16,184)	22,703	
Cash and cash equivalents at the end of the year	6	201,766	231,880	201,766	231,880	
Cash and Cash equivalents at the thu of the year	U	201,700	431,000	201,700	231,000	

Approved for issue and signed on behalf	of the Board of Directors on 13 May 2022.
Marita Sheshaberidze	Nana Chikvaidze
Director	Chief Accountant

1. ORGANIZATION AND OPERATIONS

These consolidated and separate financial statements (hereafter the "Financial Statements") include the financial statements of JSC ProCredit Bank (the Bank) and its subsidiary (together referred to as the Group). The Bank and its subsidiary are joint stock and limited liability companies, respectively, as it is defined under the Law of Georgia on Entrepreneurs and are incorporated and domiciled in Georgia. The Bank was registered by Vake District Court on 04 January 1999, registration number is 204851197.

JSC ProCredit Bank is a development-oriented bank specialized for small and medium enterprises operating on the territory of Georgia. For supervisory purposes the Bank has the general banking licence number 233 issued on 13 May 1999 and is therefore supervised by the National Bank of Georgia (the NBG).

The address of the Bank's registered office is: 21 Al. Kazbegi Avenue, 0160, Tbilisi, Georgia. The Bank's head office is located in Tbilisi. The Bank serves its clients through 4 branches, 1 service points and 7 self-service areas in Tbilisi, Kutaisi, Batumi and Zugdidi.

The Bank has one wholly-owned subsidiary, LLC ProCredit Properties, which was formed as a limited liability company under Georgian law on 23 July 2007 with the principal activity of holding and managing movable and immovable properties acquired through auctions resulting from defaults of the Bank's customers.

The Bank is wholly owned by its immediate and ultimate parent company ProCredit Holding AG & Co. KGaA (the Parent). As of 31 December 2021 and 31 December 2020, the following shareholders directly owned more than 5% of the total outstanding shares of the Parent:

% of ownership interest held as of 31 December

	31 Decem	ber
	2021	2020
Zeitinger Invest GmbH	17	17
KfW - Kreditanstalt für Wiederaufbau	13.2	13.2
DOEN Foundation	12.5	12.5
IFC - International Finance Corporation	10	10
TIAA-CREF - Teachers Insurance and Annuity Association	8.6	8.6
Other	38.7	38.7
Total	100	100

Other shareholders individually owned less than 5% of the outstanding shares. As at 31 December 2021 and 31 December 2020 the Group and Bank had no ultimate controlling party.

Refer to Note 31 for related party transactions.

2. BUSINESS ENVIRONMENT

The Group's and Bank's operations are located in Georgia. Consequently, the Group and the Bank are exposed to the economic and financial markets of Georgia, which display characteristics of an emerging market. The legal, tax and regulatory frameworks continue development, but are subject to varying interpretations and frequent changes which together with other legal and fiscal impediments contribute to the challenges faced by entities operating in Georgia. The consolidated and separate financial statements reflect management's assessment of the impact of the Georgian business environment on the operations and the financial position of the Group and the Bank. The future business environment may differ from management's assessment.

3. SUMMARY OF SIGNIFICANT ACCOUNTING POLICIES

Basis of preparation

These Financial Statements have been prepared in accordance with International Financial Reporting Standards ("IFRSs").

The Financial Statements are prepared on the historical cost basis except financial instruments at fair value through profit or loss (FVTPL) and financial instruments at fair value through other comprehensive income (FVTOCI). The Group and the Bank accounts for derivative (foreign currency contracts) as fair value through profit or loss and investment in equity shares of as fair value through other comprehensive income.

Basis of consolidation

Subsidiaries are those investees, including structured entities, that the Group controls because the Group (i) has power to direct relevant activities of the investees that significantly affect their returns, (ii) has exposure, or rights, to variable returns from its involvement with the investees, and (iii) has the ability to use its power over the investees to affect the amount of investor's returns. The existence and effect of substantive rights, including substantive potential voting rights, are considered when assessing whether the Group has power over another entity. For a right to be substantive, the holder must have practical ability to exercise that right when decisions about the direction of the relevant activities of the investee need to be made. The Group may have power over an investee even when it holds less than majority of voting power in an investee. In such a case, the Group assesses the size of its voting rights relative to the size and dispersion of holdings of the other vote holders to determine if it has de-facto power over the investee. Protective rights of other investors, such as those that relate to fundamental changes of investee's activities or apply only in exceptional circumstances, do not prevent the Group from controlling an investee. Subsidiaries are consolidated from the date on which control is transferred to the Group, and are deconsolidated from the date on which control ceases.

Intercompany transactions, balances and unrealised gains on transactions between group companies are eliminated; unrealised losses are also eliminated unless the cost cannot be recovered. The Bank and all of its subsidiaries use uniform accounting policies consistent with the Group's and the Bank's policies.

Subsidiaries

Subsidiaries are investees controlled by the Group and Bank. The Group and the Bank controls an investee when it is exposed to, or has rights to, variable returns from its involvement with the investee and has the ability to affect those returns through its power over the investee. In particular, the Group consolidates investees that it controls on the basis of de facto circumstances, including cases when protective rights arising from collateral agreements on lending transactions become significant. The financial statements of subsidiaries are included in the consolidated financial statements from the date that control commences until the date that control ceases.

The Bank accounts for its investments in subsidiaries at cost and consistently applies same accounting policies for each category of investments. Investments in subsidiaries is measured at acquisition cost less impairment losses.

The Bank accounts for investment in subsidiaries from the date that control effectively commences until the date that control effectively ceases.

Financial instruments - key measurement terms

Fair value is the price that would be received to sell an asset or paid to transfer a liability in an orderly transaction between market participants at the measurement date. The best evidence of fair value is price in an active market. An active market is one in which transactions for the asset or liability take place with sufficient frequency and volume to provide pricing information on an ongoing basis. Fair value of financial instruments traded in an active market is measured as the product of the quoted price for the individual asset or liability and the quantity held by the entity. This is the case even if a market's normal daily trading volume is not sufficient to absorb the quantity held and placing orders to sell the position in a single transaction might affect the quoted price.

Notes to the financial statements - 31 December 2021

A portfolio of financial derivatives or other financial assets and liabilities that are not traded in an active market is measured at the fair value of a group of financial assets and financial liabilities on the basis of the price that would be received to sell a net long position (i.e. an asset) for a particular risk exposure or paid to transfer a net short position (i.e. a liability) for a particular risk exposure in an orderly transaction between market participants at the measurement date.

Valuation techniques such as discounted cash flow models or models based on recent arm's length transactions or consideration of financial data of the investees, are used to measure fair value of certain financial instruments for which external market pricing information is not available. Fair value measurements are analysed by level in the fair value hierarchy as follows: (i) level one are measurements at quoted prices (unadjusted) in active markets for identical assets or liabilities, (ii) level two measurements are valuations techniques with all material inputs observable for the asset or liability, either directly (that is, as prices) or indirectly (that is, derived from prices), and (iii) level three measurements are valuations not based on solely observable market data (that is, the measurement requires significant unobservable inputs).

Transaction costs are incremental costs that are directly attributable to the acquisition, issue or disposal of a financial instrument. An incremental cost is one that would not have been incurred if the transaction had not taken place. Transaction costs include fees and commissions paid to agents (including employees acting as selling agents), advisors, brokers and dealers, levies by regulatory agencies and securities exchanges, and transfer taxes and duties. Transaction costs do not include debt premiums or discounts, financing costs or internal administrative or holding costs.

Amortised cost ("AC") is the amount at which the financial instrument was recognised at initial recognition less any principal repayments, plus accrued interest, and for financial assets less any allowance for expected credit losses. Accrued interest includes amortisation of transaction costs deferred at initial recognition and of any premium or discount to maturity amount using the effective interest method. Accrued interest income and accrued interest expense, including both accrued coupon and amortised discount or premium (including fees deferred at origination, if any), are not presented separately and are included in the carrying values of related items in the statement of financial position.

The effective interest method is a method of allocating interest income or interest expense over the relevant period, so as to achieve a constant periodic rate of interest (effective interest rate) on the carrying amount. The effective interest rate is the rate that exactly discounts estimated future cash payments or receipts (excluding future credit losses) through the expected life of the financial instrument or a shorter period, if appropriate, to the gross carrying amount of the financial instrument.

The effective interest rate discounts cash flows of variable interest instruments to the next interest repricing date, except for the premium or discount, which reflects the credit spread over the floating rate specified in the instrument, or other variables that are not reset to market rates. Such premiums or discounts are amortised over the whole expected life of the instrument. The present value calculation includes all fees paid or received between parties to the contract that are an integral part of the effective interest rate. For assets that are purchased or originated credit impaired ("POCI") at initial recognition, the effective interest rate is adjusted for credit risk, i.e. it is calculated based on the expected cash flows on initial recognition instead of contractual payments.

Financial instruments – initial recognition

Trade receivables and debt securities issued are initially recognized when they are originated. All other financial assets and financial liabilities are initially recognized when the Group and/or Bank becomes a party to the contractual provisions of the instrument.

A financial asset (unless it is a trade receivable without a significant financing component) or financial liability is initially measured at fair value plus, for an item not at FVTPL, transaction costs that are directly attributable to its acquisition or issue. A trade receivable without a significant financing component is initially measured at the transaction price.

Notes to the financial statements - 31 December 2021

All purchases and sales of financial assets that require delivery within the time frame established by regulation or market convention ("regular way" purchases and sales) are recorded at trade date, which is the date on which the Group and Bank commits to deliver a financial asset. All other purchases are recognized when the entity becomes a party to the contractual provisions of the instrument.

Financial assets – classification and subsequent measurement – measurement categories

The Group and Bank classifies financial assets in the following measurement categories: Fair value through profit or loss ("FVTPL"), fair value through other comprehensive income ("FVOCI") and amortised cost ("AC"). The classification and subsequent measurement of debt financial assets depends on: (i) the Group's and Bank's model for managing the related assets portfolio and (ii) the cash flow characteristics of the asset.

Financial assets - classification and subsequent measurement - business model

The business model reflects how the Group and Bank manages the assets in order to generate cash flows – whether the Group's and Bank's objective is: (i) solely to collect the contractual cash flows from the assets ("hold to collect contractual cash flows and the cash flows arising from the sale of assets ("hold to collect contractual cash flows and sell") or, if neither of (i) and (ii) is applicable, the financial assets are classified as part of "other" business model and measured at FVTPL.

Business model is determined for a group of assets (on a portfolio level) based on all relevant evidence about the activities that the Group and Bank undertake to achieve the objective set out for the portfolio available at the date of the assessment. Factors considered by the Group and Bank in determining the business model include the purpose and composition of a portfolio, past experience on how the cash flows for the respective assets were collected, and how risks are assessed and managed. Refer to Note 4 for critical judgements applied by the Group and Bank in determining the business models for its financial assets.

On initial recognition of an equity investment that is not held for trading, the Group/Bank may irrevocably elect to present subsequent changes in the investment's fair value in OCI. This election is made on an investment-by-investment basis. The Group/Bank has elected to account as such Investments in equity securities.

Financial assets - classification and subsequent measurement - cash flow characteristics

Where the business model is to hold assets to collect contractual cash flows or to hold contractual cash flows and sell, the Group and Bank assesses whether the cash flows represent solely payments of principal and interest ("SPPI"). Financial assets with embedded derivatives are considered in their entirety when determining whether their cash flows are consistent with the SPPI feature. In making this assessment, the Group and Bank considers whether the contractual cash flows are consistent with a basic lending arrangement, i.e. interest includes only consideration for credit risk, time value of money, other basic lending risks and profit margin.

Where the contractual terms introduce exposure to risk or volatility that is inconsistent with a basic lending arrangement, the financial asset is classified and measured at FVTPL. The SPPI assessment is performed on initial recognition of an asset and it is not subsequently reassessed. Refer to Note 4 for critical judgements applied by the Group and Bank in performing the SPPI test for its financial assets.

Financial assets – reclassification

Financial instruments are reclassified only when the business model for managing the portfolio as a whole changes. The reclassification has a prospective effect and takes place from the beginning of the first reporting period that follows after the change in the business model.

Expected Credit Losses – ECL

The Group and Bank assesses, on a forward-looking basis, the ECL for debt instruments measured at AC and FVOCI and for the exposures arising from loan commitments and financial guarantee contracts. The Group and Bank measures ECL and recognizes credit loss allowance at each reporting date. The measurement of ECL reflects: (i) an unbiased and probability weighted amount that is determined by evaluating a range of possible outcomes, (ii) time value of money and (iii) all reasonable and supportable information that is available without undue cost and effort at the end of each reporting period about past events, current conditions and forecasts of future conditions.

Debt instruments measured at AC are presented in the consolidated and separate statement of financial position net of the allowance for ECL. For loan commitments and financial guarantees, a separate provision for ECL is recognized as a liability in the consolidated and separate statements of financial position. For debt instruments at FVOCI, changes in amortized cost, net of allowance for ECL, are recognized in profit or loss and other changes in carrying value are recognized in OCI as gains less losses on debt instruments at FVOCI.

The Group and Bank applies a three stage model for impairment, based on changes in credit quality since initial recognition. A financial instrument that is not credit-impaired on initial recognition is classified in Stage 1. Financial assets in Stage 1 have their ECL measured at an amount equal to the portion of lifetime ECL that results from default events possible within the next 12 months or until contractual maturity, if shorter ("12 Months ECL"). If the Group and Bank identifies a significant increase in credit risk ("SICR") since initial recognition, the asset is transferred to Stage 2 and its ECL is measured based on ECL on a lifetime basis, that is, up until contractual maturity but considering expected prepayments, if any ("Lifetime ECL"). Refer to Note 28 for a description of how the Group and Bank determines when a SICR has occurred. If the Group and Bank determines that a financial asset is credit-impaired, the asset is transferred to Stage 3 and its ECL is measured as a Lifetime ECL. The Group's and Bank's definition of credit impaired assets and definition of default is explained in Note 28. For financial assets that are purchased or originated credit-impaired ("POCI Assets"), the ECL is always measured as a Lifetime ECL. Note 28 provides information about inputs, assumptions and estimation techniques used in measuring ECL, including an explanation of how the Group and Bank incorporates forward-looking information in the ECL models.

As an exception, for certain financial instruments, such as credit lines and overdrafts, that may include both a loan and an undrawn commitment component, the Group and Bank measures expected credit losses over the period that the Group and Bank is exposed to credit risk, that is, until the expected credit losses would be mitigated by credit risk management actions, even if that period extends beyond the maximum contractual period. This is because contractual ability to demand repayment and cancel the undrawn commitment does not limit the exposure to credit losses to such contractual notice period.

Financial assets - write-off

Financial assets are written-off, in whole or in part, when the Group and Bank exhausted all practical recovery efforts and has concluded that there is no reasonable expectation of recovery. The write-off represents a derecognition event. The Group and Bank may write-off financial assets that are still subject to enforcement activity when the Group and Bank seeks to recover amounts that are contractually due, however, there is no reasonable expectation of recovery.

Financial assets - derecognition

The Group and Bank derecognizes financial assets when (a) the assets are redeemed or the rights to cash flows from the assets otherwise expired or (b) the Group and Bank has transferred the rights to the cash flows from the financial assets or entered into a qualifying pass-through arrangement while (i) also transferring substantially all risks and rewards of ownership of the assets or (ii) neither transferring nor retaining substantially all risks and rewards of ownership, but not retaining control. Control is retained if the counterparty does not have the practical ability to sell the asset in its entirety to an unrelated third party without needing to impose restrictions on the sale.

Financial assets - modification

The Group and Bank sometimes renegotiates or otherwise modifies the contractual terms of the financial assets. The Group and Bank assesses whether the modification of contractual cash flows is substantial considering, among other, the following factors: any new contractual terms that substantially affect the risk profile of the asset, significant change in interest rate, change in the currency denomination, new collateral or credit enhancement that significantly affects the credit risk associated with the asset or a significant extension of a loan when the borrower is not in financial difficulties.

If the modified terms are substantially different, the rights to cash flows from the original asset expire and the Group and Bank derecognises the original financial asset and recognizes a new asset at its fair value. The date of renegotiation is considered to be the date of initial recognition for subsequent impairment calculation purposes, including determining whether a SICR has occurred. The Group and Bank also assesses whether the new loan or debt instrument meets the SPPI criterion. Any difference between the carrying amount of the original asset derecognised and fair value of the new substantially modified asset is recognized in profit or loss, unless the substance of the difference is attributed to a capital transaction with owners.

In a situation where the renegotiation was driven by financial difficulties of the counterparty and inability to make the originally agreed payments, the Group and Bank compares the original and revised expected cash flows to assets whether the risks and rewards of the asset are substantially different as a result of the contractual modification. If the risks and rewards do not change, the modified asset is not substantially different from the original asset and the modification does not result in derecognition. The Group and Bank recalculates the gross carrying amount by discounting the modified contractual cash flows by the original effective interest rate (or credit-adjusted effective interest rate for POCI financial assets), and recognises a modification gain or loss in profit or loss.

Financial liabilities – measurement categories

Financial liabilities are classified as subsequently measured at AC, except for (i) financial liabilities at FVTPL: this classification is applied to derivatives, financial liabilities held for trading (e.g. short positions in securities), contingent consideration recognized by an acquirer in a business combination and other financial liabilities designated as such at initial recognition and (ii) financial guarantee contracts and loan commitments.

Financial liabilities - derecognition

Financial liabilities are derecognized when they are extinguished (i.e. when the obligation specified in the contract is discharged, cancelled or expires).

An exchange between the Group and Bank and its original lenders of debt instruments with substantially different terms, as well as substantial modifications of the terms and conditions of existing financial liabilities, are accounted for as an extinguishment of the original financial liability and the recognition of a new financial liability. The terms are substantially different if the discounted present value of the cash flows under the new terms, including any fees paid net of any fees received and discounted using the original effective interest rate, is at least 10% different from the discounted present value of the remaining cash flows of the original financial liability. If an exchange of debt instruments or modification of terms is accounted for as an extinguishment, any costs or fees incurred are recognized as part of the gain or loss on the extinguishment. If the exchange or modification is not accounted for as an extinguishment, any costs or fees incurred adjust the carrying amount of the liability and are amortized over the remaining term of the modified liability.

Modifications of liabilities that do not result in extinguishment are accounted for as a change in estimate using a cumulative catch up method, with any gain or loss recognized in profit or loss, unless the economic substance of the difference in carrying values is attributed to a capital transaction with owners.

Financial instruments – offsetting

Financial assets and liabilities are offset and the net amount reported in the consolidated and separate statement of financial position when there is a legally enforceable right to set off the recognized amounts and there is an intention to settle on a net basis, or realize the asset and settle the liability simultaneously.

Foreign currency translation

(a) Functional and presentation currency

The national currency of Georgia is the Georgian lari (GEL), which is the Bank's and its subsidiary's functional currency and the currency in which these Consolidated and Separate Financial Statements are presented. Management has determined the functional currency to be the GEL as it reflects the economic substance of the underlying events and circumstances of the Group and Bank. The GEL is not convertible outside Georgia.

All financial information presented in GEL has been rounded to the nearest thousand except when otherwise indicated.

(b) Transactions and balances

Foreign currency transactions are translated into the functional currency using the exchange rates prevailing at the dates of the transactions. Foreign exchange gains and losses resulting from the settlement of such transactions and from the translation at year-end exchange rates of monetary assets and liabilities denominated in foreign currencies are recognised in the profit or loss.

Monetary items denominated in foreign currency are translated with the closing rate as at the reporting date. The foreign currency gain or loss on monetary items is the difference between amortised cost in the functional currency at the beginning of the period, adjusted for effective interest and payments during the period, and the amortised cost in foreign currency translated at the exchange rate at the end of the reporting period.

Non-monetary items measured at fair value in a foreign currency are translated using the exchange rates at the date when the fair value was determined.

Non-monetary items measured at historical cost denominated in foreign currency are translated with the exchange rate as of the date of initial recognition.

Foreign currency differences arising on retranslation are recognized in profit or loss. However, foreign currency differences arising from the translation of the following items are recognised in OCI:

- an investment in equity securities designated as at FVOCI (except on impairment, in which case foreign currency differences that have been recognised in OCI are reclassified to profit or loss).

The reporting exchange rates and average rates for the period used in the consolidated and separate statement of financial position and the consolidated and separate statement of profit or loss and other comprehensive income are listed in Note 28.

Cash and cash equivalents

Cash and cash equivalents are items which are readily convertible to known amounts of cash and are subject to an insignificant risk of changes in value. Cash and cash equivalents include cash on hand, amounts due from the National Bank of Georgia (NBG), excluding mandatory reserves, and all interbank placements and interbank receivables with original maturities of less than three months. Funds restricted for a period of more than three months on origination are excluded from cash and cash equivalents. Cash and cash equivalents are carried at AC because: (i) they are held for collection of contractual cash flows and those cash flows represent SPPI, and (ii) they are not designated at FVTPL.

Notes to the financial statements - 31 December 2021

The payments or receipts presented in the consolidated and separate statement of cash flows represent the Group's and Bank's transfers of cash and cash equivalents, including amounts charged or credited to current accounts of the Group and Bank's counterparties held with the Group and Bank, such as loan interest income or principal collected by charging the customer's current account or interest payments or disbursement of loans credited to the customer's current account, which represent cash or cash equivalent from the customer's perspective.

Mandatory reserve deposits with the National Bank of Georgia

Mandatory reserve deposits with the NBG are carried at AC and are not available to finance the Group's and Bank's day to day operations. Hence they are not considered as part of cash and cash equivalents for the purposes of the consolidated and separate statements of cash flows.

Due from banks

Amounts due from banks include placements with the banks with original maturities of more than three months. Amounts due from banks are recorded when the Group and Bank advances money to counterparty banks. Amounts due from banks are carried at AC when: (i) they are held for the purposes of collecting contractual cash flows and those cash flows represent SPPI, and (ii) they are not designated at FVTPL. Otherwise they are carried at Fair value ("FV").

Repossessed collateral

Repossessed collateral represents financial and non-financial assets acquired by the Group and Bank in settlement of overdue loans. The Group and Bank recognises repossessed assets in the consolidated and separate statement of financial position when it has the full and final settlement rights to the collateral, and when it is entitled to retain any excess proceeds from the realisation of the collateral.

At initial recognition repossessed assets are measured at the lower of the cost and the fair value less costs to sell and are included in premises and equipment, other financial assets or inventories within other assets depending on their nature and the Group's and Bank's intention with respect to recovery of these assets. They are subsequently re-measured and accounted for in accordance with the accounting policies for these categories of assets.

The carrying amount of the repossessed assets is measured based on the carrying value of the defaulted loan, including expenditure incurred in the process of collateral foreclosure. Fair value less costs to sell is the estimated selling price of the collateral in the ordinary course of business, less the related selling costs.

Investments in debt securities

Based on the business model and the cash flow characteristics, the Group and Bank classifies investments in debt securities as carried at AC, these are initially measured at fair value plus incremental transaction costs, and subsequently at their amortised cost using the effective interest method. Debt securities are carried at AC if they are held for collection of contractual cash flows and where those cash flows represent SPPI, and if they are not voluntarily designated at FVTPL in order to significantly reduce an accounting mismatch.

The Group and Bank considers investment securities to have low credit risk. If a debt security had low credit risk at the date of initial application of IFRS 9, then the Group has assumed that credit risk on the asset had not increased significantly since its initial recognition.

The Group and Bank measures loss allowances at an amount equal to 12-month ECL. ECL for exposures in Stage 1 is calculated by multiplying the 12-month PD by LGD and EAD.

Notes to the financial statements - 31 December 2021

For PD purposes, counterparties (financial institutions, sovereigns) and countries, rating information provided by Moody's is used. As empirical default rates are not available for all rating classes, PDs for classes without empirical information are linearly interpolated from the next available empirical rates above or below the considered class. For Financial Institutions, country-specific LGDs published by Moody's are used.

Release of loss allowances

In the event of decrease of credit risk, the already recognised loss allowance is reduced accordingly.

Write-offs, recoveries and direct write-offs

When a loan is uncollectible, it is written off against the related loss allowance set aside. Such write-offs occur after all the necessary procedures have been completed and the amount of the loss has been determined. Subsequent recoveries of amounts previously written off are recognised in the consolidated and separate Statement of Profit or Loss and other comprehensive income under "(Charge)/Reversal of impairment losses on loans". Uncollectible loans for which no loss allowances have been set aside in full are recognised as direct write-offs.

Non-substantial modification

Non-substantial modification is a modification event that does not result in derecognition of the original asset. The effect is recognised through profit or loss as a modification gain or modification loss. The modification gain or loss is calculated as the difference between the original gross carrying amount and the present value of the modified contractual cash flows discounted at the original effective interest rate.

Property and equipment

All property and equipment are stated at historical cost less accumulated depreciation and impairment losses. Historical cost includes expenditure that is directly attributable to the acquisition of the items. Component parts of an asset are recognised separately if they have different useful lives or provide benefits to the enterprise in a different pattern.

Subsequent costs are included in the asset's carrying amount or are recognised as a separate asset, as appropriate, only when it is probable that future economic benefits associated with the item will flow to the Group and Bank and the cost of the item can be measured reliably. All other repairs and maintenance are charged to the profit or loss during the financial period in which they are incurred.

Land and assets under construction are not depreciated. Depreciation on other major classes of assets is calculated using the straight-line method to allocate their cost to their residual values over their estimated useful lives, as follows:

 Buildings 	2-3%
 Capital expenditures and other remaining fixed assets 	3-10%
• Furniture and fixtures	20-25%
• IT and other equipment	20-25%

The assets' residual carrying values and useful lives are reviewed, and adjusted if appropriate, at each reporting date.

Gains and losses on disposals are determined by comparing proceeds with the carrying amount. These are included in the consolidated and separate statements of profit or loss and other comprehensive income.

Investment properties

Investment properties are properties which are held either to earn rental income or for capital appreciation, or for both. These include properties with currently undetermined future use. Investment properties are measured initially at cost, including transaction costs. The carrying amount includes the cost of replacing part of an existing investment property at the time that cost is incurred if the recognition criteria are met, and excludes the costs of day-to-day servicing of an investment property. Subsequent to initial recognition, investment properties are stated at cost less accumulated depreciation and any impairment.

Investment properties are derecognised when either they have been disposed of or when the investment property is permanently withdrawn from use and no future economic benefit is expected from its disposal. Any gains or losses on the retirement or disposal of an investment property are recognised in Consolidated and Separate profit or loss in the year of retirement or disposal.

Transfers are made to investment property when, and only when, there is a change in use, evidenced by ending of owner-occupation or commencement of an operating lease to another party. Transfers are made from investment properties when, and only when, there is a change in use, evidenced by commencement of owner-occupation or commencement of development with a view to sale.

Intangible assets

Acquired computer software licences are capitalised on the basis of the costs incurred to acquire and bring to use the specific software. Acquired intangible assets are stated at cost less accumulated amortisation and impairment losses.

Amortisation is charged to profit or loss on a straight-line basis over the estimated useful lives of intangible assets. Software has an expected useful life of five to eight years.

Impairment of non-financial assets

Non-financial assets are assessed at each reporting date for any indications of impairment. The recoverable amount of non-financial assets is the greater of their fair value less costs to sell and value in use. In assessing value in use, the estimated future cash flows are discounted to their present value using a pre-tax discount rate that reflects current market assessments of the time value of money and the risks specific to the asset. For an asset that does not generate cash inflows largely independent of those from other assets, the recoverable amount is determined for the cash-generating unit to which the asset belongs. An impairment loss is recognised when the carrying amount of an asset or its cash-generating unit exceeds its recoverable amount.

All impairment losses in respect of non-financial assets are recognized in Consolidated and Separate profit or loss and reversed only if there has been a change in the estimates used to determine the recoverable amount. Any impairment loss is only reversed to the extent that the asset's carrying amount does not exceed the carrying amount that would have been determined, net of depreciation or amortisation, if no impairment loss had been recognised.

Income tax

Income tax expense comprises current and deferred tax. Income tax is recognised in profit or loss except to the extent that it relates to items recognised directly in equity or in other comprehensive income.

Current tax expense is the expected tax payable on the taxable income for the year, using tax rates enacted or substantially enacted at the reporting date, and any adjustment to tax payable in respect of previous years. Current tax payable also includes any tax liability arising from dividends.

Notes to the financial statements - 31 December 2021

On 13 May 2016 the Parliament of Georgia passed the bill on corporate income tax reform (also known as the Estonian model of corporate taxation), which mainly moves the moment of taxation from when taxable profits are earned to when they are distributed. The law has entered into force in 2016 and is effective for tax periods starting after 1 January 2017 for all entities except for financial institutions (such as banks, insurance companies, microfinance organizations, pawnshops), for which the law used to be entered into force from 1 January 2019, but the Government postponed the launch of the 'Estonian model' of taxation for the financial sector till 2023.

The new system of corporate income taxation does not imply exemption from Corporate Income Tax (CIT), rather CIT taxation is shifted from the moment of earning the profits to the moment of their distribution; i.e. the main tax object is distributed earnings. The Tax Code of Georgia defines Distributed Earnings (DE) to mean profit distributed to shareholders as a dividend. However some other transactions are also considered as DE, for example non-arm's length cross-border transactions with related parties and/or with persons exempted from tax are also considered as DE for CIT purposes. In addition, the tax object includes expenses or other payments not related to the entity's economic activities, free of charge supply and over-limit representative expenses.

Deferred tax

Deferred tax is provided for temporary differences between the carrying amounts of assets and liabilities for financial reporting purposes and the amounts used for taxation purposes. The following temporary differences are not provided for: goodwill not deductible for tax purposes, the initial recognition of assets or liabilities that affect neither accounting nor taxable profit and temporary differences related to investments in subsidiaries, branches and associates where the parent is able to control the timing of the reversal of the temporary difference and it is probable that the temporary difference will not reverse in the foreseeable future. The amount of deferred tax provided is based on the expected manner of realisation or settlement of the carrying amount of assets and liabilities until 1 January 2023, using tax rates enacted or substantially enacted at the reporting date.

A deferred tax asset is recognised only to the extent that it is probable that future taxable profits will be available until 1 January 2023 against which the temporary differences, unused tax losses and credits can be utilised. Deferred tax assets are reviewed at each reporting date and are reduced to the extent that it is no longer probable that the related tax benefit will be realised.

Due to the nature of the new taxation system described above, the financial institutions registered in Georgia will not have any differences between the tax bases of assets and their carrying amounts from 1 January 2023 and hence, no deferred income tax assets and liabilities will arise, there on.

Liabilities to banks and customers and other borrowed funds

Liabilities to banks and customers and other borrowed funds are recognised initially at fair value net of transaction costs incurred. Borrowings are subsequently stated at amortised cost; any difference between proceeds net of transaction costs and the redemption value is recognised in the profit or loss over the period of the borrowings using the effective interest method.

Provisions

Provisions are recognised if:

- there is a present legal or constructive obligation resulting from past events;
- it is more likely than not that an outflow of resources will be required to settle the obligation;
- and the amount can be reliably estimated.

Where there are a number of similar obligations, the likelihood that an outflow of resources will be required in a settlement is determined by considering the class of obligations as a whole.

Provisions for which the timing of the outflow of resources is known are measured at the present value of the expenditures, if the outflow will be no earlier than in one year's time. The increase in the present value of the obligation due to the passage of time is recognized as interest expense.

Credit related commitments

The primary purpose of these instruments is to ensure that funds are available to a customer as required. Guarantees and standby letters of credit, which represent irrevocable assurances that the Group and Bank will make payments in the event that a customer cannot meet its obligations to third parties, carry the same credit risk as loans. Documentary and commercial letters of credit, which are written undertakings by the Group and Bank on behalf of a customer authorizing a third party to draw drafts on the Group and Bank up to a stipulated amount under specific terms and conditions, are collateralized by the underlying shipments of goods to which they relate or cash deposits and, therefore, carry less risk than a direct borrowing.

Commitments to extend credit represent unused portions of authorizations to extend credit in the form of loans, guarantees or letters of credit. With respect to credit risk on commitments to extend credit, the Group and Bank is potentially exposed to loss in an amount equal to the total unused commitments, if the unused amounts were to be drawn down. However, the likely amount of loss is less than the total unused commitments since most commitments to extend credit are contingent upon customers maintaining specific credit standards.

Subordinated debt

Subordinated debt consists mainly of liabilities to shareholder which in the event of insolvency or liquidation are not repaid until all non-subordinated creditors have been satisfied. There is no obligation to repay early.

Following initial recognition at fair value, the subordinated debt is measured at amortised cost. Premiums and discounts are accounted for over the respective terms in the profit or loss under "interest expense".

Share capital and share premium

Ordinary shares are classified as equity. Incremental costs directly attributable to the issue of ordinary shares and share options are recognized as a deduction from equity, net of any tax effects. When share capital is increased, any difference between the registered amount of share capital and the actual consideration received is recognized as share premium.

Dividends

Dividends on ordinary shares are recognised as a distribution from equity in the period in which they are approved by the Group's shareholders.

Interest income and expense

Interest income and expense are recorded for all debt instruments, other than those at FVTPL, on an accrual basis using the effective interest method. As part of interest income or expense this method defers all fees paid or received between the parties to the contract that are an integral part of the effective interest rate, transaction costs and all other premiums or discounts. The Group and Bank does not have interest income on debt instruments at FVTPL calculated at nominal interest rate during 2021.

Fees integral to the effective interest rate include origination fees received or paid by the entity relating to the creation or acquisition of a financial asset or issuance of a financial liability, for example fees for evaluating creditworthiness, evaluating and recording guarantees or collateral, negotiating the terms of the instrument and for processing transaction documents. Commitment fees received by the Group and Bank to originate loans at market interest rates are integral to the effective interest rate if it is probable that the Group and Bank will enter into a specific lending arrangement and does not expect to sell the resulting loan shortly after origination. The Group and Bank does not designate loan commitments as financial liabilities at FVTPL.

Interest income is calculated by applying the effective interest rate to the gross carrying amount of financial assets, except for (i) financial assets that have become credit impaired (Stage 3), for which interest income is calculated by applying the effective interest rate to their AC, net of the ECL, and (ii) financial assets that are purchased or originated credit impaired, for which the original credit-adjusted effective interest rate is applied to the AC.

Fee and commission income and expenses

Fee and commission income and expenses are generally recorded on an accrual basis by reference to completion of the specific transaction assessed on the basis of the actual service provided as a proportion of the total services to be provided.

Commissions for payment transfers and cash transactions and debit/credit card issuance fees, which are earned on execution of the underlying transaction, are recorded upon completion of the transaction. Account maintenance, internet bank and SMS service fees are recognized based on the applicable service contracts, usually on a time-proportion basis.

Loan commitment fees for loans that are likely to be drawn down are deferred (together with related direct costs) and recognised as an adjustment to the effective interest rate of the loan. Loan syndication fees are recognised as revenue when the syndication has been completed and the Group and Bank have retained no part of the loan package for itself or has retained a part at the same effective interest rate as the other participants.

Leases

At inception of a contract, the Group assesses whether a contract is, or contains, a lease. A contract is, or contains, a lease if the contract conveys the right to control the use of an identified asset for a period of time in exchange for consideration.

As a lessee

Group and Bank recognize a right-of-use asset and a lease liability at a lease commencement date. The right-of-use asset is initially measured at cost, which comprises the initial amount of the lease liability adjusted for any lease payments made at or before the commencement date, plus any initial direct costs incurred and an estimate of costs to dismantle and remove any improvements made.

The right-of-use asset is subsequently depreciated using the straight-line method from the commencement date to the end of the lease term. In addition, the right-of-use asset is periodically reduced by impairment losses, if any, and adjusted for certain remeasurements of the lease liability.

The lease liability is initially measured at the present value of the minimum lease payments that are not paid at the commencement date, discounted using the interest rate implicit in the lease or, if that rate cannot be readily determined, the Group's/Bank's incremental borrowing rate. Generally, incremental borrowing rate is used as the discount rate.

Lease payments included in the measurement of the lease liability comprise of fixed payments, including insubstance fixed payments.

The lease liability is measured at amortized cost using the effective interest method. It is remeasured when there is a change in future lease payments or in assessment of whether the Bank will exercise extension or termination option. A corresponding adjustment is made to the carrying amount of the right-of-use asset, or the amount is recorded in profit or loss if the carrying amount of the right-of-use asset has been reduced to zero.

The Bank presents right-of-use assets and lease liabilities as separate line-item in the consolidated and separate statement of financial position.

The Bank has elected not to recognize right-of-use assets and lease liabilities for leases of low-value assets and short-term leases. The Bank recognizes the lease payments associated with these leases as an expense on a straight-line basis over the lease term.

4. USE OF ESTIMATES AND JUDGEMENTS

The preparation of consolidated and separate financial statements in conformity with IFRSs requires management to make judgements, estimates and assumptions that affect the application of accounting policies and the reported amounts of assets, liabilities, income and expenses. Actual results may differ from those estimates.

Estimates and underlying assumptions are reviewed on an ongoing basis. Revisions to accounting estimates are recognised in the period in which the estimates are revised and in any future periods affected.

Judgements

Information about critical judgements in applying accounting policies that have the most significant effect on the amounts recognised in the Consolidated and Separate financial statements is included in the following judgements:

- Classification of financial assets: assessment of the business model within which the assets are held and
 assessment of whether the contractual terms of the financial asset are solely payments of principal and
 interest on the principal amount outstanding.
- Modification of financial assets: When financial assets are contractually modified (e.g. renegotiated), the Group and Bank assesses whether the modification is substantial and should result in derecognition of the original asset and recognition of a new asset at fair value. This assessment is based primarily on qualitative factors, described in the relevant accounting policy and it requires significant judgment. In particular, the Group and Bank applies judgment in deciding whether credit impaired renegotiated loans should be derecognised and whether the new recognised loans should be considered as credit impaired on initial recognition. The derecognition assessment depends on whether the risks and rewards, that is, the variability of expected (rather than contractual) cash flows, change as a result of such modifications. Management determined that risks and rewards did not change as a result of modifying such loans and therefore in substantially all such modifications, the loans were neither derecognised nor reclassified out of the credit-impaired stage.
- ECL: Establishing the criteria for determining whether credit risk on the financial asset has increased significantly since initial recognition, determining methodology for incorporating forward-looking information into measurement of ECL and selection and approval of models used to measure ECL.

Assumptions and estimations uncertainty

Information about assumptions and estimation uncertainties that have a significant risk of resulting in a material adjustment in the next financial year is included in the following notes:

Establishing the criteria for determining whether credit risk on financial assets has increased significantly since initial recognition, determining methodology for incorporating forward-looking information into measurement of ECL and selection and approval of model used in ECL – Note 28(a);

5. NEW STANDARS AND INTERPRETATIONS NOT YET ADOPTED

A number of new standards are effective for annual periods beginning after 1 January 2021 and earlier application is permitted; however, the Group and Bank has not early adopted the new or amended standards in preparing these consolidated and separate financial statements.

The following new and amended standards are not expected to have a significant impact on the Group's and the Banks consolidated and separate financial statements.

- COVID-19-Related Rent Concessions (Amendment to IFRS 16).
- Property, Plant and Equipment: Proceeds before Intended Use (Amendments to IAS 16).
- Reference to Conceptual Framework (Amendments to IFRS 3).
- Classification of Liabilities as Current or Non-current (Amendments to IAS 1).

Notes to the financial statements - 31 December 2021

- Definition of Accounting Estimates (Amendments to IAS 8).
- IFRS 17 Insurance Contracts and amendments to IFRS 17 Insurance Contracts.
- Onerous Contracts Cost of Fulfilling a Contract (Amendments to IAS 37).
- Annual Improvements to IFRS Standards 2018-2020 (Amendments to IFRS 1, IFRS 9, IFRS 16 and IAS 41).
- Deferred Tax Related to Assets and Liabilities arising from a Single Transaction (Amendments to IAS 12).

6. CASH AND BALANCES WITH THE NBG

Consolidated and Separate

The cash and balances with the National Bank of Georgia (NBG) comprise the following items:

in '000 GEL	31 December 2021	31 December 2020
Cash on hand	39,659	38,625
Balances at the NBG excluding mandatory reserves	26,143	7,664
Nostro accounts other than with NBG	120,817	153,618
Loss allowance for balances with NBG and Nostro accounts	(17)	(5)
Total cash and balances with the NBG in the statement of financial position	186,602	199,902

In 2021, Fitch Ratings affirmed the Government of Georgia's short term Issuer Default Rating of "B" and long-term Issuer Default Rating of "BB" with the stable outlook (2020: short term "B" and long-term "BB").

The following cash and equivalents were considered as cash for the cash flow statement:

in '000 GEL	31 December 2021	31 December 2020
Cash and balances with NBG, net	186,602	199,902
Due from banks with a maturity up to three months (Note 7)	15,164	31,978
Total cash and cash equivalents in the consolidated and separate	201.766	231,880
statement of cash flows	201,700	231,000

Balances with the NBG above exclude the mandatory reserve deposit which is a non-interest bearing deposit calculated in accordance with regulations issued by the NBG. Refer to Note 29 for the estimated fair value of cash and cash equivalents. The interest rate analysis of cash and cash equivalents is disclosed in Note 28. As at 31 December 2021 the Group and Bank has one bank (2020: one bank), whose balance exceeds 10% of equity. The gross amount of the balance as at 2021 was GEL 115,928 thousand (2020: GEL 139,129 thousand).

As at 31 December 2021 the Group and Bank allocates cash equivalents under Stage 1 for the purposes of identifying expected credit loss under IFRS 9 (31 December 2020: Stage 1). Management estimates that ECL is immaterial at reporting dates.

7. DUE FROM BANKS

Consolidated and Separate

in '000 GEL	31 December 2021	31 December 2020
Due from Banks in OECD* countries	-	3,651
Due from Banks in non-OECD countries	15,164	28,328
Loss allowance for loans to banks	-	(1)
Total due from banks	15,164	31,978

^{*} Organisation for Economic Cooperation and Development

The following table details the credit ratings of due from banks as assessed by Fitch Ratings:

in '000 GEL

Neither past due nor impaired	AA-	A-	BBB	BB-	В-		B+	В	Total
31 December 2021	-	-	-	15,005		-	-	159	15,164
31 December 2020	-	-	3,652	17,004		-	10,002	1,320	31,978

Refer to Note 29 for the estimated fair value of each class of amounts due from banks. The interest rate analysis is disclosed in Note 28. Information on related party balances is disclosed in Note 31.

8. INVESTMENTS IN DEBT SECURITIES

Consolidated and Separate

Figures below represent Investment securities measured at amortized cost.

in '000 GEL	31 December 2021	31 December 2020
Certificates of deposit of the NBG	11,836	19,209
Treasury bills issued by the Government of Georgia	29,854	32,256
Total investments in debt securities	41,690	51,465

No investment in debt securities are past due or impaired. As at 31 December 2021 the Group and Bank allocates investment securities under Stage 1 for the purposes of identifying expected credit loss under IFRS 9 (31 December 2020: Stage 1). Management estimates that ECL is immaterial at reporting dates.

9. INVESTMENTS

Investments in subsidiaries

Separate

Investment in subsidiaries (related to separate financial statements)

Investment in subsidiaries as at the reporting dates were as follows:

	Country of	Ownership as at	Investment as at
Subsidiary	incorporation	31 December 2021	31 December 2021 ('000 GEL)
LLC ProCredit Property	Georgia	100.00%	6,100
	Country of	Ownership as at	Investment as at
Subsidiary	incorporation	31 December 2020	31 December 2020 ('000 GEL)
LLC ProCredit Property	Georgia	100.00%	6,100

LLC Procredit Property is a wholly-owned subsidiary of Procredit Bank Georgia, which was formed under Georgian Law on 23 July 2007. The principal operations of the company are holding and managing movable and immovable properties acquired through auctions from the Bank's defaulted customers. As at 31 December 2021 net assets of the Subsidiary is GEL 11,932 thousand (2020: GEL 10,335 thousand).

Investments in equity securities

Consolidated and Separate

Equity investments comprise shares in the following companies:

	Ownership	Amount At	Ownership	Amount At
in '000 GEL	interest	31 December 2021	interest	31 December 2020
JSC Creditinfo Georgia	21.08%	95	21.08%	95
JSC United Clearing Center Georgia	6.25%	54	6.25%	54
JSC American Academy in Tbilisi	4.73%	50	4.73%	50
S.W.I.F.T.SCRL	0.12%	35	0.12%	35
Total		234		234

The Bank does not have significant influence over JSC Creditinfo Georgia.

10. LOANS AND ADVANCES TO CUSTOMERS

Consolidated and Separate

The table below presents contractual size and outstanding amounts of loans and advances to customers as at 31 December 2021:

in '000 GEL		ECL		
(except for number of outstanding loans and loan sizes)	Gross	allowance	Net	Share of total
At 31 December 2021	amount	for impairment	amount	portfolio
Wholesale and retail loans				
loan size up to EUR 50,000	24,383	(617)	23,766	1.79%
loan size EUR 50,000 to EUR 250,000	156,005	(4,636)	151,369	11.38%
loan size more than EUR 250,000	270,457	(2,982)	267,475	20.11%
Total wholesale and retail loans	450,845	(8,235)	442,610	33.29%
Agricultural, forestry and fishing loans				
loan size up to EUR 50,000	3,864	(146)	3,718	0.28%
loan size EUR 50,000 to EUR 250,000	16,513	(631)	15,882	1.19%
loan size more than EUR 250,000	21,540	(855)	20,685	1.56%
Total agricultural, forestry and fishing loans	41,917	(1,632)	40,285	3.03%
Production loans				
loan size up to EUR 50,000	10,621	(496)	10,125	0.76%
loan size EUR 50,000 to EUR 250,000	76,253	(3,644)	72,609	5.46%
loan size more than EUR 250,000	155,816		153,672	
Total production loans	242,690	(6,284)	236,406	17.78%
Transportation and storage loans				
loan size up to EUR 50,000	2,060	(26)	2,034	0.15%
loan size EUR 50,000 to EUR 250,000	15,198	(101)	15,097	1.14%
loan size more than EUR 250,000	29,041	(532)	28,509	2.14%
Total transportation and storage loans	46,299	(659)	45,640	3.43%
Other economic activities				
loan size up to EUR 50,000	20,134	(555)	19,579	1.47%
loan size EUR 50,000 to EUR 250,000	134,690		130,839	9.84%
loan size more than EUR 250,000	321,693	(6,739)	314,954	23.69%
Total other economic activities loans	476,517	(11,145)	465,372	35.00%
Total Business loans	1,258,268	(27,955)	1,230,313	92.52%
Housing loans				
loan size up to EUR 50,000	24,354	(928)	23,426	1.76%
loan size EUR 50,000 to EUR 250,000	68,923	(1,669)	67,254	5.06%
loan size more than EUR 250,000	4,802	(37)	4,765	0.36%
Total housing loans	98,079	(2,634)	95,445	7.18%
Investment loans				
loan size up to EUR 50,000	3,705	(191)	3,514	0.26%
loan size EUR 50,000 to EUR 250,000	396	(11)	385	0.03%
Total investment loans	4,101	(202)	3,899	0.29%
Other loans	75	(3)	72	0.01%
Total Private loans	102,255	(2,839)	99,416	7,48%
Total	1,360,523	(30,794)	1,329,729	100.00%

The table below presents contractual size and outstanding amounts of loans and advances to customers as at 31 December 2020:

in '000 GEL		ECL		
(except for number of outstanding loans and loan sizes)	Gross	allowance for	Net	Share of total
At 31 December 2020	amount	impairment	amount	portfolio
Wholesale and retail loans				
loan size up to EUR 50,000	25,994	(1,130)	24,864	1.84%
loan size EUR 50,000 to EUR 250,000	166,833	(4,293)	162,540	12.00%
loan size more than EUR 250,000	250,865	(1,954)	248,911	18.37%
Total wholesale and retail loans	443,692	(7,377)	436,315	32.20%
Agricultural, forestry and fishing loans				_
loan size up to EUR 50,000	3,707	(46)	3,661	0.27%
loan size EUR 50,000 to EUR 250,000	19,649	(552)	19,097	1.41%
loan size more than EUR 250,000	18,404	(205)	18,199	1.34%
Total agricultural, forestry and fishing loans	41,760	(803)	40,957	3.02%
Production loans				
loan size up to EUR 50,000	11,671	(650)	11,021	0.81%
loan size EUR 50,000 to EUR 250,000	77,439	(3,875)	73,564	5.43%
loan size more than EUR 250,000	126,254	(2,763)	123,491	9.11%
Total production loans	215,364	(7,288)	208,076	15.36%
Transportation and storage loans				
loan size up to EUR 50,000	2,977	(40)	2,937	0.22%
loan size EUR 50,000 to EUR 250,000	17,939	(131)	17,808	1.31%
loan size more than EUR 250,000	25,081	(173)	24,908	1.84%
Total transportation and storage loans	45,997	(344)	45,653	3.37%
Other economic activities				
loan size up to EUR 50,000	27,522	(805)	26,717	1.97%
loan size EUR 50,000 to EUR 250,000	147,389	(8,013)	139,376	10.29%
loan size more than EUR 250,000	352,306	(9,136)	343,170	25.33%
Total other economic activities loans	527,217	(17,954)	509,263	37.59%
Total Business loans	1,274,030	(33,766)	1,240,264	91.54%
Housing loans	-	-	-	_
loan size up to EUR 50,000	31,926	(1,096)	30,830	2.28%
loan size EUR 50,000 to EUR 250,000	79,100	(2,720)	76,380	5.64%
loan size more than EUR 250,000	3,441	(70)	3,371	0.25%
Total housing loans	114,467	(3,886)	110,581	8.16%
Investment loans				
loan size EUR 50,000 to EUR 250,000	3,390	(89)	3,301	0.24%
loan size more than EUR 250,000	732	(44)	688	0.05%
Total investment loans	4,122	(133)	3,989	0.29%
Other loans	93	(4)	89	0.01%
Total Private loans	118,682	(4,023)	114,659	8.46%
Total	1,392,712	(37,789)	1,354,923	100.00%

The size categories above refer to the amounts originally disbursed to one single borrower.

As at 31 December 2021 and 2020 the Group and the Bank had no borrowers or groups of connected borrowers whose loan balances exceeded 10% of equity.

The following table discloses the changes in the expected credit loss allowance and gross carrying amount for loans and advances to customers carried at amortised cost between the beginning and the end of the reporting period:

Consolidated and Separate

in '000 GEL	Stage 1	Stage 2	Stage 3	POCI	Total
Gross outstanding amount as at 1 January 2021	1,274,576	74,702	41,401	2,033	1,392,712
New financial assets originated	489,328	-	-	111	489,439
Modification of contractual cash flows of financial assets	(404)	1,342	(361)	-	577
Derecognitions	(249,713)	_	(4,783)	(522)	(255,019)
Write-offs	-	-	(12,058)	-	(12,058)
Changes in interest accrual	1,288	1,075	1,016	46	3,425
Repayments	(145,952)	(5,211)	(4,247)	(40)	(155,450)
Transfer from Stage 1 to Stage 2	(28,218)	28,218	-	-	-
Transfer from Stage 1 to Stage 3	(383)	-	383	-	-
Transfer from Stage 2 to Stage 1	2,840	(2,840)	-	-	-
Transfer from Stage 2 to Stage 3	-	(13,137)	13,137	-	-
Transfer from Stage 3 to Stage 2	-	991	(991)	-	-
Transfer from Stage 3 to Stage 1	562	-	(562)	-	-
Foreign exchange and other movements	(93,743)	(6,869)	(2,423)	(69)	(103,104)
Gross outstanding amount as at 31 December 2021	1,250,181	78,271	30,512	1,559	1,360,523

in '000 GEL	Stage 1	Stage 2	Stage 3	POCI	Total
Gross outstanding amount as at 1 January 2020	1,025,618	36,433	30,492	1,137	1,093,680
New financial assets originated	380,500	-	-	460	380,960
Modification of contractual cash flows of financial assets	(466)	1,768	(250)	-	1,052
Derecognitions	(133,638)	-	(1,840)	-	(135,478)
Write-offs	-	-	(3,493)	-	(3,493)
Changes in interest accrual	5,684	1,530	1,298	436	8,948
Repayments	(111,367)	(5,062)	(3,287)	-	(119,716)
Transfer from Stage 1 to Stage 2	(132,667)	132,667	-	-	-
Transfer from Stage 1 to Stage 3	(1,593)	-	1,593	-	-
Transfer from Stage 2 to Stage 1	96,752	(96,752)	-	-	-
Transfer from Stage 2 to Stage 3	-	(16,557)	16,557	-	-
Transfer from Stage 3 to Stage 2	-	4,074	(4,074)	-	-
Transfer from Stage 3 to Stage 1	32	-	(32)	-	-
Foreign exchange and other movements	145,721	16,601	4,437	-	166,759
Gross outstanding amount as at 31 December 2020	1,274,576	74,702	41,401	2,033	1,392,712

The total amount of loans recoveries of amounts previously written off during the year 2021 was GEL 8,547 thousand (2020: GEL 6,441 thousand).

Further analysis of loans is detailed in Note 28.

The table below show reconciliations from the opening to the closing balances of the expected credit loss allowance of loans to customers:

Consolidated and Separate

	Stage 1	Stage 2	Stage 3	(POCI)	Total
Balance at 1 January 2021	(10,123)	(4,519)	(22,633)	(514)	(37,789)
New financial assets originated	(3,375)	-	-	-	(3,375)
Release due to derecognition	1,820	-	4,197	-	6,017
Transfer from Stage 1 to Stage 2	478	(478)	-	-	-
Transfer from Stage 1 to Stage 3	8	-	(8)	-	-
Transfer from Stage 2 to Stage 1	(57)	57	-	-	-
Transfer from Stage 2 to Stage 3	-	1,078	(1,078)	-	-
Transfer from Stage 3 to Stage 2	-	(80)	80	-	-
Transfer from Stage 3 to Stage 1	(10)	-	10	-	-
Increase in PDs/LGDs/EaDs	(3,805)	(741)	(8,401)	(915)	(13,862)
Decrease in PDs/LGDs/EaDs	5,836	684	3,352	-	9,872
Usage of allowance	-	-	12,058	-	12,058
Increase due to modification without derecognition	(51)	(852)	(6,156)	-	(7,059)
Decrease due to modification without derecognition	392	118	106	-	616
Foreign exchange and other movements	693	390	1,595	50	2,728
Balance at 31 December 2021	(8,194)	(4,343)	(16,878)	(1,379)	(30,794)

	Stage 1	Stage 2	Stage 3	(POCI)	Total
Balance at 1 January 2020	(6,319)	(1,567)	(15,577)	(97)	(23,560)
New financial assets originated	(2,375)	-	-	-	(2,375)
Release due to derecognition	464	784	2561		3,809
Transfer from Stage 1 to Stage 2	1,189	(1,189)	-		-
Transfer from Stage 1 to Stage 3	28	-	(28)		-
Transfer from Stage 2 to Stage 1	(1,469)	1,469	-		-
Transfer from Stage 2 to Stage 3	-	904	(904)	-	-
Transfer from Stage 3 to Stage 2	-	(64)	64		-
Transfer from Stage 3 to Stage 1	(1)	-	1		-
Increase in PDs/LGDs/EaDs	(3,925)	(2,730)	(7,039)	(417)	(14,111)
Decrease in PDs/LGDs/EaDs	3,443	1,606	3,939		8,988
Usage of allowance	-	_	3,493	-	3,493
Increase due to modification without derecognition	(432)	(3,187)	(6,521)	-	(10,140)
Decrease due to modification without derecognition	347	-	-		347
Foreign exchange and other movements	(1,073)	(545)	(2,622)		(4,240)
Balance at 31 December 2020	(10,123)	(4,519)	(22,633)	(514)	(37,789)

Analysis by credit quality of loans outstanding at 31 December 2021 is as follows:

		Agriculture, forestry and		Transport ation and	Other economic				
in '000 GEL	trade	fishing	Production		activities	Housing	Investment	Other	Total
Stage 1									
Not in Arrears	436,017	34,604	223,508	33,517	415,406	91,966	3,671	72	1,238,760
- less than 30 days overdue	1,481	4,281	-	1,402	3,436	784	36	-	11,421
Total Stage 1 loans	437,498	38,885	223,508	34,919	418,842	92,750	3,707	72	1,250,181
Stage 2									
Not in Arrears	4,607	771	8,736	1,346	48,160	2,454	30	-	66,104
- less than 30 days overdue	-			10,035	-	179	17	-	10,230
- 31 to 90 days overdue	834		- 763	-	55	235	49	-	1,937
Total Stage 2 loans	5,441	77 1	9,499	11,381	48,215	2,868	96	-	78,271
Stage 3									_
Not in Arrears	1,690		- 7,337	-	5,955	1,021	19	3	16,025
- less than 30 days overdue	272		- 384	-	716	194	-	-	1,566
- 31 to 90 days overdue	-			-	-	-	57	-	57
- over 90 days overdue	5,823	2,261	1,962	-	1,350	1,245	222	-	12,864
Total Stage 3 loans	7,785	2,261	9,683	-	8,021	2,460	298	3	30,512

		Agriculture, forestry and		Transport ation and	Other				
in '000 GEL	trade	fishing	Production		economic activities	Housing	Investment	Other	Total
POCI						<u> </u>			
Not in Arrears	120			-	60	-		-	180
- over 90 days overdue	-			-	1,380	-		-	1,380
Total POCI loans	120		- -	-	1,440	-	-	-	1,560
Less impairment provisions	(8,234)	(1,632	(6,285)	(659)	(11,145)	(2,634)	(202)	(3)	(30,794)
Total loans and advances to customers	442,608	40,285	236,405	45,641	465,373	95,445	3,900	72	1,329,729

Analysis by credit quality of loans outstanding at 31 December 2020 is as follows:

		Agriculture, forestry and		Transport ation and	Other economic				
in '000 GEL	trade	fishing	Production		activities	Housing	Investment	Other	Total
Stage 1									
Not in Arrears	427,102	38,593	187,745	45,914	453,797	105,911	3,679	90	1,262,831
- less than 30 days overdue	1,640		- 8,079	_	633	1,370	20	-	11,742
Total Stage 1 loans	428,742	38,593	3 195,824	45,914	454,430	107,281	3,699	90	1,274,573
Stage 2									
Not in Arrears	5,584	2,142	5,930	83	51,107	3,602	243	-	68,691
- less than 30 days overdue	-	582	1,169	_	2,464	_	_	-	4,215
- 31 to 90 days overdue	531			-	789	397	79	-	1,796
Total Stage 2 loans	6,115	2,724	7,099	83	54,360	3,999	322	-	74,702
Stage 3									
Not in Arrears	4,462	60	7,647	-	4,199	1,131	98	3	17,600
- less than 30 days overdue	185		- 248	-	152	88	-	-	673
- 31 to 90 days overdue	161		- 405	-	75	_	_	-	641
- over 90 days overdue	3,568	377	4,141	-	12,434	1,968	3	-	22,491
Total Stage 3 loans	8,376	437	7 12,441	-	16,860	3,187	101	3	41,405

		Agriculture, forestry and		Transport ation and	Other economic				
in '000 GEL	trade	fishing	Production	storage	activities	Housing	Investment	Other	Total
POCI									_
Not in Arrears	416	6	· -	-	-	-		-	422
- over 90 days overdue	44			-	1,567			-	1,611
Total POCI loans	460	(·	-	1,567		-	-	2,033
Less impairment provisions	(7,377)	(803)	(7,288)	(344)	(17,954)	(3,886)	(133)	(4)	(37,789)
Total loans and advances to customers	436,315	40,957	7 208,076	45,653	509,263	110,581	3,989	89	1,354,923

Loans in arrears more than 90 days are classified as impaired loans. Loans in arrears with less than or equal to 30 days overdue are considered unimpaired.

The size categories above refer to the amounts originally disbursed to the groups of connected borrowers.

Impact of COVID 19

Global COVID-19 Pandemic that the world has been experiencing in 2020 has pushed the global economies into recession. External shocks placed financial sector under stress conditions as well.

Similar to most of the countries, Georgian economy is also facing the challenges caused by the pandemic. The pressure on key economic sectors is still ongoing and the magnitude or the possible length of the crisis is yet unknown.

Due to the lockdown and sharp decline in performance of vulnerable sectors, dramatic increase of financial risks, especially credit risks, is almost inevitable.

The key assumption of the analysis is that the decline in the economy will have a direct impact on solvency of the borrowers, consequently effecting expected credit losses on the loan portfolio. However the Bank faced environment with readiness due the structure of the portfolio. Bank maintains robust financial performance and comply with all regulatory requirements. During 2020, as a result of the COVID 19 pandemic the Bank has provided a moratorium and restructuring options to its customers on the repayment of principal and interest. All COVID 19 moratoriums have expired by October, 2021. As at 31 December 2021 the remaining amount of gross book value of portfolio expired moratorium is GEL 249 million (2020: GEL 74 million).

During 2021 Bank's was continuing operations in regular and usual manner and there were no interruptions caused by pandemic. Management closely monitors the development of the situation on the world and Georgian markets in order to minimize negative consequences and respond to mitigate the impact of such events and circumstances as they occur. The Bank has conducted a stress test and monitors liquidity on a daily basis as part of the operational and strategic management of liquidity risk in order to ensure compliance with prudential liquidity ratios, match the actual volume of liquid assets to their required level, as well as ensure long-term liquidity safety.

Collateral

The general creditworthiness of a customer tends to be the most relevant indicator of credit quality of the loan extended to it. However, collateral provides additional security and the Group and Bank generally requests the borrowers to provide it.

For loans to customers which are performing, the fair value of collateral is assessed by an external professional appraiser and checked by the collateral valuation specialist. After the initial assessment bank performs annual review of collateral price.

The following tables provide information on collateral securing loans and advances to customers by type of collateral as at 31 December 2021 and 2020:

in '000 GEL At 31 December 2021	Real estate	Financial guarantees *	Cash collateral	Other	Guarantors	No collateral	Total
Wholesale and trade	338,678	54,831	1,666	6,182	30,188	11,065	442,609
Agriculture, forestry and fishing	33,170	5,436	-	87	1,592	-	40,285
Production	157,349	39,122	7,133	13,164	12,869	6,767	236,405
Transportation and storage	26,264	6,101	-	10,724	2,481	70	45,641
Other economic activities	391,408	33,962	1,279	21,175	15,617	1,931	465,373
Housing	92,444	-	3	84	878	2,035	95,445
Investment loans	1,290	-	381	-	325	1,904	3,900
Other	-	-	-	-	-	72	72
Total	1,040,603	139,453	10,461	51,416	63,952	23,845	1,329,729

in '000 GEL At 31 December 2020	Real estate	Financial guarantees *	Cash collateral	Other	Guarantors	No collateral	Total
Wholesale and trade	344,558	49,046	-	6,367	22,750	13,594	436,315
Agriculture, forestry and fishing	35,976	3,788	-	118	941	133	40,956
Production	140,091	39,532	276	17,020	6,711	4,445	208,075
Transportation and storage	27,171	3,234	-	13,132	1,865	249	45,652
Other economic activities	435,308	37,147	461	19,516	8,282	8,553	509,267
Housing	107,737	-	133	112	767	1,832	110,581
Investment loans	1,255	-	489	-	203	2,042	3,989
Other	-	-	-	-	-	89	89
Total	1,092,097	132,747	1,359	56,265	41,518	30,937	1,354,923

^{*}From international financial institutions.

As at 31 December 2021 and 2020 'Other' collateral consists from: Shares in companies, Movable properties (Vehicles, Equipment), Household Goods, Livestock, Inventory, Receivables.

The tables above exclude overcollateralization and include value of collateral (mainly real estate) for Stage 3 loans, which exceeds the carrying amount of the Stage 3 loans at each reporting date.

If loan is collateralized by multiple type of collateral the collateral should be considered in the indicated order: Cash collateral, Financial Guarantees, Real estate and only last Movable collateral.

Refer to Note 29 for the estimated fair value of each class of loans and advances to customers. For more information on credit risk management and interest rate analysis of loans and advances to customers refer to Note 28.

11. INVESTMENT PROPERTIES

Consolidated

in '000 GEL	2021	2020
Net book value at 1 January	5,103	6,417
Additions	-	120
Disposals	-	(1,346)
Depreciation for the year	(154)	(164)
Disposal of depreciation		76
Net book value at 31 December	4,949	5,103
Total acquisition costs	6,422	6,422
Accumulated depreciation	(1,473)	(1,319)
Net book value at 31 December	4,949	5,103

Rental income in 2021 under operating leases was GEL 1,286 thousand (2020: GEL 1,308 thousand).

Separate

in '000 GEL	2021	2020	
Net book value at 1 January	5,094	5,247	
Additions	-	-	
Depreciation for the year	(154)	(154)	
Net book value at 31 December	4,940	5,094	
Total acquisition costs	6,413	6,413	
Accumulated depreciation	(1,473)	(1,319)	
Net book value at 31 December	4,940	5,094	

Management estimates that the fair value of the investment properties approximates their carrying amount. The fair value estimate is categorized into Level 3 of the fair value hierarchy, because of significant unobservable adjustments used in the valuation method. The fair value was determined based on market prices in recent transactions or announced asking prices of similar properties. Key unobservable input used for sales comparison approach is price per square meter of similar properties. Adjustments are applied to the observable prices based on the difference between subject assets and analogues.

12. INTANGIBLE ASSETS

The development of intangible assets is shown in the following table:

Consolidated and Separate

in '000 GEL	2021	2020
Net book value as at 1 January	781	544
Additions	1,582	869
Disposal	(27)	-
Amortisation for the year	(844)	(632)
Disposal of amortisation	27	=
Net book value as at 31 December	1,519	781
Total acquisition costs as at 31 December	6,996	5,441
Accumulated amortisation as at 31 December	(5,477)	(4,660)
Net book value as at 31 December	1,519	781

13. PROPERTY AND EQUIPMENT

The development of property and equipment was as follows:

Consolidated and Separate

	Lan	d &	bui	ldings
--	-----	-----	-----	--------

	Dana & Danaings,		
	assets under	Other	
in '000 GEL	construction	fixed assets	Total
Net book value at 1 January 2020	41,737	9,261	50,998
Additions	108	1,967	2,075
Disposals - at cost	(1,969)	(391)	(2,360)
Depreciation for the year	(1,038)	(3,135)	(4,173)
Disposals - accumulated depreciation	954	381	1,335
Net book value at 31 December 2020	39,792	8,083	47,875
Total acquisition costs	48,101	32,787	80,888
Accumulated depreciation	(8,309)	(24,704)	(33,013)
Net book value at 1 January 2020	39,792	8,083	47,875
Additions	10	1,635	1,645
Disposals - at cost	(2,010)	(810)	(2,820)
Depreciation for the year	(958)	(2,603)	(3,561)
Disposals - accumulated depreciation	310	798	1,108
Net book value at 31 December 2021	37,144	7,103	44,247
Total acquisition costs	46,101	33,612	79,713
Accumulated depreciation	(8,957)	(26,509)	(35,466)
Net book value at 31 December 2021	37,144	7,103	44,247

14. RIGHT-OF-USE ASSETS

Consolidated and Separate

Right-of-use assets

in '000 GEL	2021	2020
Net book value at 1 January	1,951	2,871
Additions	360	217
Disposals	(408)	(1,224)
Depreciation for the year	(392)	(669)
Disposals - accumulated depreciation	183	756
Net book value at 31 December 2021	1,694	1,951

15. OTHER ASSETS

At 31 December 2021 and 2020, other assets were as follows:

Consolidated

in '000 GEL	31 December 2021	31 December 2020
Accounts receivable from credit card and online payment system companies	1.260	071
and money transfer agencies	1,260	971
Security deposit	557	593
Other	165	166
Loss allowance for account receivables	(34)	(73)
Total other financial assets	1,948	1,657
Non-current		
Repossessed properties	1,937	3,411
Prepayments for court fees and charges, net of provision	362	963
Prepayments for fixed assets	215	473
Current		
Prepayments for various services	2,536	2,783
Inventory and other	498	381
Total other non-financial assets	5,548	8,011
Total	7,496	9,668

Separate

in '000 GEL	31 December 2021	31 December 2020
Accounts receivable from credit card and online payment system companies	1,242	851
and money transfer agencies	1,242	031
Security deposit	557	593
Other	166	167
Loss allowance for account receivables	(34)	(73)
Total other financial assets	1,931	1,538
Non-current		
Repossessed properties	96	300
Prepayments for court fees and charges, net of provision	362	963
Prepayments for fixed assets	215	473
Current		
Prepayments for various services	2,389	2,644
Inventory and other	498	379
Total other non-financial assets	3,560	4,759
Total	5,491	6,297

The Group and Bank allocates other financial assets under Stage 1 for the purposes of identifying expected credit loss under IFRS 9 (31 December 2021: Stage 1). ECL at the year ends is shown in the above table.

Refer to Note 29 for the estimated fair value of other financial assets. Information on related party balances is disclosed in Note 31.

Comparative information is reclassified to conform to the presentation of 2021. The Group and the Bank have reclassified repossessed properties from investment property to other assets. The management believes that such classification reflect more accurate disclosure of economic substance of the transaction.

16. DUE TO BANKS

Due to banks consists of short-term loans obtained on the interbank market, as well as funds kept by other banks on correspondent accounts with the Bank.

Consolidated and Separate

in '000 GEL	31 December 2021	31 December 2020
Banks in OECD countries	-	54,594
Banks in non-OECD countries	1,103	1,123
Total	1,103	55,717

Refer to Note 29 for the estimated fair value of due to banks. Information on related party balances is disclosed in Note 31.

17. CUSTOMER ACCOUNTS

Customer accounts consist of deposits due on demand, savings deposits and term deposits. The following table shows a breakdown by customer groups:

Consolidated

in '000 GEL	31 December 2021	31 December 2020
Current accounts	280,200	300,628
- private individuals	74,285	87,509
- legal entities	205,915	213,119
Savings accounts	370,631	354,934
- private individuals	201,087	197,093
- legal entities	169,544	157,841
Term deposit accounts	359,121	321,616
- private individuals	233,822	227,539
- legal entities	125,299	94,077
Other liabilities to customers	1,777	226
Total	1,011,729	977,404

Separate

in '000 GEL	31 December 2021	31 December 2020
Current accounts	286,526	306,210
- private individuals	74,285	87,509
- legal entities	212,241	218,701
Savings accounts	370,631	354,934
- private individuals	201,087	197,093
- legal entities	169,544	157,841
Term deposit accounts	359,121	321,616
- private individuals	233,822	227,539
- legal entities	125,299	94,077
Other liabilities to customers	1,777	225
Total	1,018,055	982,985

At 31 December 2021, the Group and Bank had included pending client transfers of GEL 1,777 thousand (2020: GEL 226 thousand) in other liabilities to customers.

The category "legal entities" includes liabilities to non-governmental organisations (NGOs) and public-sector institutions.

The following table shows a breakdown of customer accounts by economic sector:

Consolidated

in '000 GEL	31 December 2021	31 December 2020
Private individuals	509,193	512,141
Trade and services	352,205	307,116
Transportation and communications	24,164	50,799
Construction	32,528	35,790
Manufacture	41,028	26,350
Government	22,456	22,456
Agriculture and forestry	22,966	15,260
Mining and mineral processing	397	3,083
Other	6,791	4,409
Total	1,011,729	977,404

Separate

in '000 GEL	31 December 2021	31 December 2020
Private individuals	509,194	512,141
Trade and services	358,531	312,697
Transportation and communications	24,164	50,799
Construction	32,528	35,790
Manufacture	41,028	26,350
Government	22,456	22,456
Agriculture and forestry	22,966	15,260
Mining and mineral processing	397	3,083
Other	6,791	4,409
Total	1,018,055	982,985

At 31 December 2021, the Group and Bank had 105 customers (2020: 134 customers) with balances above GEL 1,000 thousand. The aggregate balance of these customers was GEL 367,417 thousand (2020: GEL 435,341 thousand) or 36 % (2020: 44 %) of total customer accounts.

At 31 December 2021, customer accounts included deposits of GEL 10,370 thousand (2020: GEL 1,531 thousand) held as collateral for on-balance exposures and GEL 3,287 thousand (2020: GEL 4,258 thousand) held as collateral for irrevocable commitments under financial and performance guarantees and letters of credit refer to Note 30.

Interest rate analysis is disclosed in Note 28. Information on related party balances is disclosed in Note 31. Refer to Note 29 for the estimated fair value of each class of customer accounts.

18. OTHER BORROWED FUNDS

Consolidated and Separate

Liabilities to international financial institutions are an important source of financing for the Group and Bank. Below are reported medium- to long-term loans from international financial institutions:

in '000 GEL

Liabilities with fixed interest rates	Due	31 December 2021	31 December 2020
Ministry of Finance of Georgia	December 2026	1,589	2,198
European Investment Bank (EIB)	March 2023	11,489	20,371
European Investment Bank (EIB)	April 2024	11,564	17,225
European Investment Bank (EIB)	July 2022	6,302	13,410
European Investment Bank (EIB)	October 2024	12,234	17,355
European Investment Bank (EIB)	February 2024	2,838	4,227
European Investment Bank (EIB)	April 2022	826	
European Investment Bank (EIB)	December 2026	17,384	-
Council of Europe Development Bank (CEB)	August 2022	3,343	7,114
Council of Europe Development Bank (CEB)	April 2027	43,816	50,505
European Bank for Reconstruction and	August 2024	52,434	60,303
Development (EBRD)	August 2024	32,434	00,303
ProCredit Holding AG & Co. KGaA	May 2024	54,008	63,370
ProCredit Holding AG & Co. KGaA	April 2024	15,822	
ProCredit Bank AG, Frankfurt am Main	June 2021	-	6,594
ProCredit Bank AG, Frankfurt am Main	August 2027	30,126	34,727
ProCredit Bank AG, Frankfurt am Main	April 2024	15,823	17,946
Total liabilities with fixed interest rates		279,598	336,222
Liabilities with variable interest rates			
European Bank for Reconstruction and	July 2026	34,794	
Development(EBRD)	July 2020	34,794	-
European Bank for Reconstruction and	February 2024	38,816	57,481
Development(EBRD)	redition 2024	30,010	37,401
European Bank for Reconstruction and	September 2023	17,571	26,409
Development(EBRD)	September 2023	17,371	20,409
GREEN FOR GROWTH FUND, SOUTHEAST EUROPE	December 2025	34,806	40,383
S.A., SICAV-SIF(GGF)	December 2023	34,000	40,363
ProCredit Bank AG, Frankfurt am Main	July 2024	31,717	36,590
Council of Europe Development Bank (CEB)	August 2021	-	3,530
Oesterreichische Entwicklungsbank AG(OEeB)	January 2026	40,369	42,384
Oesterreichische Entwicklungsbank AG(OEeB)	February 2024	37,265	
Total liabilities with variable interest rates		235,338	246,636
Total liabilities		514,936	582,858

Below table shows maturity analysis of other borrowed funds as at 31 December 2021 and 31 December 2020 based on carrying amount.

As at 31 December 2021 (in '000 GEL)	less than 1 year	1 - 5 years	More than 5 years	Total
Other borrowed funds	78,186	398,256	38,494	514,936
As at 31 December 2020(in '000 GEL)	less than 1 year	1 - 5 years	More than 5 years	Total

Refer to Note 29 for the estimated fair value of other borrowed funds. The interest rate analysis is disclosed in Note 28. Information on related party balances is disclosed in Note 31. Undiscounted cash flows are shown in note 28.

19. OTHER LIABILITIES

Consolidated and Separate

in '000 GEL	31 December 2021	31 December 2020
Liabilities to InnovFIN/DCFTA	5,147	=
Account payable	421	538
Other	1,396	465
Total other financial liabilities	6,964	1,003
Received prepayments and deferred fees from guarantees issued	157	459
Total other liabilities	7,121	1,462

In its lending business with SMEs the Group and Bank cooperates closely with the European Investment Bank (EIB) and the European Investment Fund (EIF). Of particular note is the agreement with the EIF for the InnovFin & DCFTA guarantee programmes, which provides proportional guarantees for lending.

The table provides the balance of funds paid by the Guarantor under the Guarantee in respect of Defaulted Amounts.

Refer to Note 29 for the estimated fair value of other financial liabilities.

Note for the separate other liabilities is not materially different from consolidated note, hence one schedule is presented above which provides consolidated balances of other liability as at 31 December 2021 and 2020.

20. INCOME TAXES

The applicable income tax rate is 15% for Georgian companies. Income tax expenses recorded in profit or loss for the year comprise the following:

Consolidated

in '000 GEL	2021	2020
Current tax charge	10,103	27
Deferred tax charge	(1,348)	1,035
Income tax expense for the year	8,755	1,062

Reconciliation between the expected and the actual taxation charge is provided below:

in '000 GEL	2021	2020
Profit before tax	50,200	29,797
Theoretical tax charge at statutory rate of 15% Tax effect of items which are not deductible:	7,530	4,470
 Non-tax deductible expenses/(income)/ effects of change of tax legislation 	1,225	(3,408)
Income tax expense for the year	8,755	1,062

The tax effect of the movements in the temporary differences is detailed below and is recorded at the rate of 15% (2020:15%).

in '000 GEL	31 December	Charge to	31 December	Credit to	1 January
Deferred tax on:	2021	profit or loss	2020	profit or loss	2020
Allowances for losses on loans and					
advances to customers	1,219	(1,418)	2,637	1,202	1,435
Other temporary differences	72	70	2	(167)	169
Total deferred tax liability	1,291	(1,348)	2,639	1,035	1,604

There are no material unrecognized deferred tax assets or liabilities, or any taxes recognized directly in equity or other comprehensive income.

Note for the separate income tax is not materially different from the consolidated note, hence one schedule is presented above which includes consolidated balances related to income taxes as at and for the year ended 2021 and 2020.

21. SUBORDINATED DEBT

Consolidated and Separate

The subordinated debt can be broken down as follows:

in '000 GEL	Due	31 December 2021	31 December 2020
Subordinated debt with fixed interest rates			
ProCredit Holding AG & Co. KGaA	April 2025	-	25,169
ProCredit Holding AG & Co. KGaA	April 2025	7,882	8,390
ProCredit Holding AG & Co. KGaA	September 2028	17,518	20,194
Total		25,400	53,753

Creditors' claims to repayment of these liabilities are subordinated to the claims of other creditors. There is no obligation to repay early. In the case of liquidation or insolvency, these creditors will only be paid after the claims of all non-subordinated creditors have first been satisfied.

The Group and Bank made prepayment of subordinated loan, due to the unnecessarily high level of capital ratio.

Refer to Note 29 for the disclosure of the fair value of subordinated debt. The interest rate analysis is disclosed in Note 28. Information on related party balances is disclosed in Note 31.

22. SHARE CAPITAL AND SHARE PREMIUM

Shareholder structure is as follows:

in '000 GEL

(except for the number of shares)	31	December 2	021	3:	1 December	2020
	Size of stake	Number of	Amount of	Size of	Number of	Amount of
Shareholder	in %	shares	share capital	stake in %	shares	share capital
ProCredit Holding AG & Co. KGaA	100%	22,496,561	112,483	100%	20,070,275	100,352
Total	100%	22,496,561	112,483	100%	20,070,275	100,352

At 12 November 2021, the Group and the Bank issued additional 2,426,286 ordinary shares, the par value per share is GEL 5.00. The purchase price per share is GEL 13.57.

in '000 GEL	Number of ordinary	Share capital	Share premium
(except for the number of shares)	shares issued	Amount	Amount
At 31 December 2020	20,070,275	100,352	51,324
At 31 December 2021	22,496,561	112,483	72,118

Dividends

The holders of ordinary shares are entitled to receive dividends as declared from time to time and are entitled to one vote per share at annual and general meetings of the Bank. The Bank may determine the distribution of annual and interim profits in the form of dividends.

In 2021 dividend of GEL 48,618 thousand (GEL 2.16 per share) were declared and paid (2020: No dividends were declared).

23. NET DEBT RECONCILIATION

Consolidated and Separate

The table below sets out an analysis of our debt and the movements in our debt for each of the periods presented. The debt items are those that are reported as financing in the statement of cash flows.

	Liabilities from financing activities			
	Other borrowed funds	Subordinated debt	Lease Liabilities	Total
Balance at 1 January 2021	582,858	53,753	2,300	638,911
Proceeds	54,051		_	54,051
Repayments	(64,509)	(23,647)	(558)	(88,714)
Total changes from financing cash flows	(10,458)	(23,647)	(558)	(34,663)
The effect of changes in foreign exchange rates Other changes	(57,758)	(4,244)	(328)	(62,330)
Interest expense	12,692	3,430	112	16,234
New lease liability	-	-	360	360
Interest paid	(12,398)	(3,892)	-	(16,290)
Balance at 31 December 2021	514,936	25,400	1,886	542,222

	Liabilities from financing activities				
	Other borrowed funds	Subordinated debt	Lease Liabilities	Total	
Balance at 1 January 2020	406,707	45,314	2,938	454,959	
Proceeds	162,592	_	_	162,592	
Repayments	(71,822)	-	(1,648)	(73,470)	
Total changes from financing cash flows	90,770	-	(1,648)	89,122	
The effect of changes in foreign exchange rates	85,672	8,565	643	94,880	
Other changes					
Interest expense	19,084	3,569	150	22,803	
New lease liability			217	217	
Interest paid	(19,375)	(3,695)	-	(23,070)	
Balance at 31 December 2020	582,858	53,753	2,300	638,911	

24. NET INTEREST INCOME

Consolidated and Separate

Included within "net interest income" are interest income and expenses, as well as the unwinding of premiums and discounts on financial instruments at amortised cost.

in '000 GEL

Interest and similar income calculated using effective interest rate method	2021	2020
Loans and advances to customers	104,975	88,809
Investment in debt securities	4,520	3,605
Cash and cash equivalents and due from banks	2,222	2,382
Total interest income calculated using effective interest rate method	111,717	94,796
Interest and similar expenses Customer accounts	(20,626)	(19,308)
Other borrowed funds	(12,692)	(14,796)
Subordinated debt	(3,430)	(3,569)
Lease liabilities	(112)	(150)
Due to banks	(2,147)	(125)
Total interest expenses	(39,007)	(37,948)
Net interest income	72,710	56,848

25. FEE AND COMMISSION INCOME AND EXPENSES

Consolidated and Separate

in '000 GEL

Fee and commission income	2021	2020
Payment transfers and cash transactions	3,984	3,723
Account maintenance fee	4,165	3,472
Debit/credit card service fee	3,049	2,701
Letters of credit and guarantees	2,281	1,823
Internet bank fee	21	21
SMS service fee	5	5
Other fee and commission income	94	90
Total fee and commission income	13,599	11,835
Fee and commission expenses		
Debit/credit card service fee	(5,691)	(5,533)
Account maintenance fee	(1,383)	(1,249)
Letters of credit and guarantees	(4,937)	(4,813)
Payment transfers and transactions	(212)	(103)
Service fee	(96)	(93)
Total fee and commission expenses	(12,319)	(11,791)
Net fee and commission income	1,280	44

Comparative information is reclassified to conform to the presentation of 2021. The Group and the Bank have reclassified commission on Letters of credit and guarantees from interest expense to fee and commission expenses. The management believes that such classification reflect more accurate disclosure of economic substance of the transaction.

26. OTHER ADMINISTRATIVE EXPENSES

Consolidated

Other administrative expenses include the following items:

in '000 GEL	2021	2020
Communication and IT expenses	6,934	5,553
Depreciation and amortization	4,798	5,473
Consulting services	3,603	3,035
Personnel recruitment, training and other staff-related expenses	3,058	2,399
Consulting and legal services	1,107	849
Utilities and electricity	967	761
Marketing, advertising and entertainment	699	649
Repair and maintenance	360	490
Insurances	389	363
Transport	315	337
Audit and other financial services	129	266
Office rent	127	116
Security service	20	96
Taxes other than on income	2,028	1,753
Other	505	384
Total	25,039	22,524

Administrative expenses above includes GEL 129 thousand (2020: GEL 266 thousand) fees incurred for audit and other professional services provided by Auditor/Audit Firm as defined in the Law of Georgia on Accounting, Reporting and Auditing.

Of the total personnel and administrative expenses, expenses of GEL 984 thousand were incurred on staff training and related activities during 2021 (2020: GEL 812 Thousand).

In 2021 the monthly average number of persons employed by the Group and Bank was 273 people (2020:275).

Consolidated other administrative expenses presented above are not materially different from separate amounts.

Breakdown of monthly average number of employees by categories is as follows:

	2021	2020
Senior Management	3	3
Middle Management	20	21
Other staff	250	251
Total	273	275

27. OTHER OPERATING INCOME AND EXPENSES

Consolidated

(a) Other operating income

in '000 GEL	2021	2020
Gain from disposal of property, and equipment	563	1,577
Rental income from investment properties	1,286	1,308
Income from sale of repossessed properties	2,252	787
Other operating income	760	1,418
Total	4,861	5,090

(b) Other operating expenses

in '000 GEL	2021	2020
Loss related to write/sale off of repossessed property	2,415	-
Expenses related for deposit insurance fund	461	488
Expenses from disposal of property and equipment	66	3
Other operating expense	1,061	677
Total	4,003	1,168

Consolidated other operating income and expenses presented above are not materially different from separate amounts.

28. FINANCIAL RISK AND CAPITAL MANAGEMENT

Consolidated and Separate unless otherwise indicated.

Management of the Overall Group and Bank Risk Profile - Capital Management

Objectives

Overall, the Group and Bank is not allowed to take on more risk than it is capable of bearing. The capital management of the Group and Bank has the following objectives:

- Ensuring that the Group and Bank is equipped with a sufficient volume and quality of capital at all times to cope with (potential) losses arising from different risks even under extreme circumstances.
- Ensuring full compliance by the Bank with external capital requirements set by the regulator of the Georgian banking sector.
- Meeting the internally defined minimum capital adequacy requirements.
- Enabling the Group and Bank to implement its plans for growth while following its business strategy.

Processes and procedures

The capital management of the Group and Bank is governed by the Policy on Capital Management and the Policy on ICAAP (Internal Capital Adequacy Process). To ensure that the above stated objectives are met, the Group and Bank uses four indicators. Aside from regulatory and Basel III/Capital Requirements Regulation (CRR) ratios, the Tier1 leverage ratio and ICAAP are monitored on a monthly basis by the General Risk Unit and the Parent's General Risk Management Committee.

Compliance with external and internal capital requirements

External minimum capital requirements are imposed and monitored by the local banking supervision authorities of Georgia. Capital adequacy is calculated and reported to the members of the Group and Bank General Risk Management Committee on a monthly basis. These reports include rolling forecasts to ensure not only current but also future compliance (quarterly).

As at 31 December 2021 the Group and Bank was in compliance with the regulatory capital adequacy requirements imposed by the NBG according to the guidelines of the Basel Committee (Basel II /III). The following table shows the capital adequacy ratios as calculated in accordance with those requirements:

As at 31 December 2021	2021	2021	2020	2020
(Pillar I + Pillar II)	Actual	Requirement	Actual	Requirement
Tier 1 Capital /RWA	15.65%	11.83%	12.45%	7.30%
Tier 1 + Tier 2 Capital /RWA	18.20%	15.82%	16.51%	11.05%

NBG introduced Pillar II buffers which were to be maintained from December 2017. As of 31 December 2021, the minimum requirements including set buffers for Tier 1 equals to 11.83% and for Regulatory capital 15.82% of the total risk weighted assets. Unhedged credit risk is excluded from total risk weighted assets for Pillar I and added as a buffer. The requirements are increased compared to December 2020. During 2021, the bank has fully recovered the capital buffer requirements released due to pandemics with the consent of NBG.

During 2021, the bank increased/recovered the following buffers in regards with the capital:

- The conservation buffer in volume of 2.5% of the total risk weighted assets has been recovered.
- Currency induced credit risk (CICR) buffer coefficient has been restored to 75%.

Additionally, in the framework of the General Risk Assessment Program, NBG increased the net GRAPE buffer from 1.4% to 1.5%, due to the latest macroeconomic developments, consideriing the effects of the pandemics on the economy.

Starting from January 1, 2023 the commercial banks will be required to calculate CICR buffer based on dollarization level of the total loan portfolio, which will result in increased capital requirement for the bank.

Additionally, capital adequacy is monitored by using a uniform capital adequacy calculation across the Parent in compliance with the Basel III requirements as set forth under the European Capital Requirements Directive and Capital Requirements Regulation (CRR). The following table shows the Basel III / CRR capital adequacy ratios of the Group and Bank:

Consolidated and Separate:

As at 31 December	2021*	2020*
Tier 1 Capital / RWA	21.10%	17.86%
Tier 1 + Tier 2 Capital / RWA	22.96%	21.05%
in '000 GEL		
As at 31 December	2021*	2020*
Ordinary share capital	112,483	100,352
Share premium	72,118	51,324
Prior period retained earnings	91,413	62,678
Profit for first nine months	30,173	22,973
Less other adjustments	(1)	(3)
Less dividends paid in current year	(48,618)	-
Less intangible assets	(1,519)	(781)
Tier I capital	256,049	236,543
Adjusted Tier I capital	256,049	236,543
Subordinated loans	22,542	48,170
Tier II capital	22,542	48,170
Total regulatory capital	278,591	284,713
		_
in '000 GEL		
As at 31 December	2021*	2020*
RWA on balance	1,059,862	1,165,362
RWA off balance	35,874	35,185
RWA from open currency position	309	7,828
RWA from operational risk	117,564	115,978
Total RWA	1,213,609	1,324,353

^{*} These amounts are unaudited.

The Group and Bank uses a combination of straight equity and subordinated debt, mainly issued by the Parent for capital management purposes.

With respect to leveraging, a lower limit for the ratio of Tier 1 capital to recognized and unrecognized exposures (Tier 1 leverage ratio) was introduced in 2011 according to which the leverage ratio of the Group and Bank should not fall below 5%. As at 31 December 2021 and 2020 the Group and Bank's leverage ratio was above 10%.

ICAAP

In addition to regulatory capital ratios, the Group and Bank assesses its capital adequacy by using the concept of ICAAP to reflect the specific risk profile of the Group and Bank, i.e. comparing potential losses arising from its operations with its risk bearing capacity.

The risk bearing capacity of the Group and Bank is defined as equity (net of intangibles) plus subordinated debt with the maturity of over one year, which amounted to GEL 293 million as at 31 December 2021 (2020: GEL 295 million). The Resources Available to Cover Risk (RAtCR) was set at 60% of the risk-taking potential, i.e. GEL 176 million, unaudited for 2021 (2020: GEL 177 million, unaudited). For calculating potential losses in the different risk categories the following concepts are used:

- Credit risk (clients): Based on a regularly updated migration analysis on the loan portfolio, the historical loss rates are calculated and applied to the current loan portfolio as well as the off-balance portfolio to calculate potential loan losses;
- Counterparty risk: The calculation of potential losses due to counterparty risk is based on the probability of
 default arising from the respective international rating of the counterparty or its respective country of
 operation;
- Market risks: Whereas historical currency fluctuations are statistically analysed and the highest variances (99% confidence level) are applied to current currency positions, interest rate risk is measured by the economic value impact which represents the change in present value of the bank's future cash flows which would result in the case of interest rate shock. The economic value risk has a longer term perspective;
- Operational risk: The calculation of economic capital required to cover operational risk on bank level is made according to Regulation (EU) No. 575/2013 (Capital Requirements Regulation, CRR). The value used for the internal capital adequacy calculation equals the capital charge under the Standardised Approach.

The volume of economic capital to cover credit risk stayed stable as at 31 December 2021 and 2020. Counterparty, interest rate and currency risk limit utilisation remained low. All risks combined, as quantified by the methods established in the Group and Bank Standards for Bank ICAAP, are below 60% of the Group and Bank's total risk taking potential as defined. Other risks have been assessed as not sufficiently relevant for the Group and Bank or as relevant, but not quantifiable.

The table below shows the distribution of the RAtCR among the different risk categories as determined by the Parent's Risk Management Committee and the level of utilisation for the Group and Bank as at the end of December 2021.

					Limit Used
Risk	Risk	Limit	Limit	Actual	(in % of risk
Factor	Detail	(in %) *	(in '000 GEL)*	(in '000 GEL)*	bearing capacity)*
Credit Risk	Credit Risk (Clients)	33.0%	96,546	46,427	15.9%
Counterparty Risk	Sovereign and	5.0%	14,628	3,413	1.2 %
	Commercial Banks		14,020	3,713	1.2 /0
Market Risk	Interest Rate Risk	10.0%	29,256	17,984	6.1%
Market Risk	Currency Risk	2.0%	5,851	217	0.1%
Operational Risk	Operational Risk	10.0%	29,256	9,405	3.2%
Resources Available to		60.0%	175,537	77,446	26.5%
Cover Risk		00.0%	1/5,55/	77,440	20.5%

As at the end of December 2020 the distribution of RAtCR was as follows:

					Limit Used
Risk	Risk	Limit	Limit	Actual	(in % of risk
Factor	Detail	(in %)*	(in '000 GEL)*	(in '000 GEL)*	bearing capacity)*
Credit Risk	Credit Risk (Clients)	33.0%	97,197	49,240	16.7%
Counterparty Risk	Sovereign and	5.0%	14.727	4,677	1.6 %
Counterparty Kisk	Commercial Banks	3.070 14,727	4,727 4,07	1.0 /0	
Market Risk	Interest Rate Risk	10.0%	29,454	21,941	7.4%
Market Risk	Currency Risk	2.0%	5,891	2,466	0.8%
Operational Risk	Operational Risk	10.0%	29,454	9,278	3.2%
Resources Available to		60.0%	176,723	97.603	29.7%
Cover Risk		00.0%	170,723	87,602	4 29.1%

^{*} These amounts are unaudited.

(a) Credit risk

Credit risk is defined as the danger that the party to a credit transaction will not be able, or will only partially be able, to meet its contractually agreed obligations towards the Group and Bank. As house bank for small and medium businesses, ProCredit bank is lending institution in which loans to customers dominate statement of financial position Consequently, customer credit risk is the most important risk that the Group and Bank faces.

Credit risk is defined as the risk of losses due to a potential non-fulfilment of the contractual payment obligations associated with a customer credit exposure.

The management of credit risk from customer credit exposures is based on a thorough implementation of the following lending principles:

- Analysis of the debt capacity of borrowers.
- Documentation of the credit risk assessments, assuring that the analysis performed can be understood by knowledgeable third parties.
- Avoidance of over indebting the Group and Bank's borrowers.
- Building a personal and long term relationship with the client and maintaining regular contact.
- Regular monitoring of borrower's capacity.
- Monitoring of loan repayment, fulfilment of covenants.
- Practising effective arrears management.
- Exercising strict collateral collection in the event of default.
- Investing in well-trained and highly motivated staff implementing carefully designed and well-documented processes.
- Application of the "four-eyes principle".

The differentiation between individually significant and insignificant credit exposures leads to distinct processes in lending for the different types of credit exposures. The processes are distinguished mainly in terms of segregation of duties; the information collected from the clients, ranging from audited financial statements to self-declarations; the key criteria for credit exposure decisions based on the financial situation of the borrower. All credit decisions are taken by a credit committee consisting representatives of front and back office staff members.

The granularity of the credit exposure portfolio is an effective credit risk mitigating factor. The core business of the Group and Bank, lending to small and medium enterprises, necessitated a high degree of standardization in lending processes and ultimately led to a high degree of diversification of these exposures in terms of geographic distribution and economic sectors.

Nevertheless, lending to medium-sized enterprises, i.e. larger credit exposures exceeding the threshold of EUR 500,000 constitutes a supplementary area of the Group and Bank's business in terms of its overall strategic focus. Many of these clients are dynamically growing enterprises that have been clients of the Group and Bank for many years.

Nonetheless, the higher complexity of these businesses requires an appropriate analysis of the business, the project that is to be financed and any connected entities. A strict division of front and back office functions is applied and requirements for both documentation and collateral are typically more stringent.

Overall, the loan portfolio of the Group and Bank includes 394 borrower group credit exposures of more than USD 250,000 (2020: 373 borrower group credit exposures).

The quality of the loan portfolio is monitored on an ongoing basis.

The central element of IFRS 9 Impairment Model approach for the Group and Bank is the expected credit loss model for the recognition and measurement of impairment.

The model requires the recognition of expected credit losses in a timely manner to ensure that the amount of expected credit losses recognised at each reporting date reflects the changes in the credit risk of the financial instruments.

As such, the model is forward-looking and it replaces the incurred loss model for recognition of credit losses, by recognising credit losses not necessarily triggered by a potential loss event.

Specifically, the model addresses the IFRS 9 requirements on measurement of expected credit losses based on reasonable and supportable information that is available without undue cost or effort, including historical, current and forecasted information.

Credit risk in the context of the calculation of loan loss provisions is quantified by the expected loss due to client default risk. In general, the expected loss (EL) is determined by the exposure at default (EAD), the probability of a default (PD), and the loss rate (LGD):

 $ECL = EAD \times PD \times LGD$.

Exposure at default:

- Only a part of the off-balance amount might be used in the case of a default. This is quantified by the credit conversion factors (CCF).
- All or a part of the total exposure might be repaid prematurely within the considered time period. This situation is quantified by the methods for full and partial prepayments.

Probability of default:

- The PDs are specified for the relevant time horizon (one year or lifetime). In particular, there is an adaption for maturities below one year.
- PDs are defined for all risk-relevant sub-portfolios (like business, private, or restructured clients), and depend on several client characteristics (like the risk classification for business clients).
- PDs are specified as point-in-time (PiT) forecasts, that is, they take into account the macroeconomic outlook of the upcoming period, and time trend.
- The uncertainty inherent in the macroeconomic outlook of the upcoming period is addressed by considering several macroeconomic scenarios, using them to derive alternative PiT PD forecasts, and applying a weighted average of them as the final parameter for the LLP calculation.

Loss given default:

- LGDs are specified by client exposure size classes. The estimates are averages of cured and non-cured and of collateralized and non-collateralized loss defaulted exposures.
- As PDs, LGDs are specified as weighted averages of PiT forecasts based on different scenarios of the macroeconomic outlook.

Loans and advances to customers

Loans and advances to customers are recorded when the Group and Bank advances money to purchase or originate a loan due from a customer. Based on the business model and the cash flow characteristics, the Group and Bank classifies loans and advances to customers into AC category.

Impairment allowances are determined based on the forward-looking ECL models. Note 28 provides information about inputs, assumptions and estimation techniques used in measuring ECL, including an explanation of how the Group and Bank incorporates forward-looking information in the ECL models.

Increase of loss allowances

For the recognition of loss allowances, a three-stage model is used based on expected credit losses.

- Stage 1: All financial assets are generally classified as "Stage 1" at initial recognition except for purchased or originated credit impaired (POCI) assets which are treated and reported separately within Stage 3. The Group and Bank establishes loss allowances in an amount equivalent to the 12 month expected credit losses, insofar as there has not been a significant increase in credit risk since initial recognition. For exposures with a remaining maturity of less than 12 months, the used probability of default (PD) reflects the remaining maturity.
- Stage 2: If the credit risk increases significantly, then "Stage 2" classification is assigned, and loss allowances are established in an amount equivalent to the lifetime expected credit losses.
- Stage 3: Defaulted financial assets are assigned to "Stage 3" and loss allowances are likewise established in an amount equivalent to the lifetime expected credit losses considering a 100% probability of default (lifetime ECL credit impaired). For significant exposures, risk provisioning is determined on the basis of recoverable cash flows. For insignificant exposures, loss allowances are determined on the basis of portfolio-based parameters. Stage 3 also includes financial assets which are already impaired at initial recognition ("POCI"). These are measured initially at fair value and without loss allowances. Regardless of future changes in the credit risk, POCI assets remain in Stage 3 until their disposal.

This model outlines three stages based on changes in the exposure's credit risk since the date of initial recognition.

Stage 1 includes exposures that have not had a significant increase in credit risk since initial recognition or that have low credit risk at the reporting date, including those that transfer back from Stage II due to decrease in credit risk. For these exposures, one-year expected credit losses are recognised in the profit or loss and a loss allowance is established. One-year expected losses refer to the expected credit losses that result from default events possible within 12 months after the reporting date.

Stage 1 comprises financial assets for which credit risk has not significantly increased since initial recognition as well as those showing low credit risk as of the reporting date or for which no triggers for Stage 2 or 3 allocation apply. Assets are allocated in Stage 1 upon initial recognition except for purchased or originated credit impaired (POCI) assets which are treated and reported separately within Stage 3. For assets in Stage 1, the expected credit losses arising from possible default events within the 12 months following the reporting date (12 month ECL) are recognised as expenses. For exposures with a remaining maturity of less than 12 months, the used probability of default (PD) reflects the remaining maturity.

Credit exposures are not considered to have low credit risk simply because of the value of collateral if the loan would not be considered low credit risk without that collateral. Loan contracts are also not considered to have low credit risk simply because they have a lower risk of default than other credit products or relative to the credit risk of the jurisdiction within which an entity operates.

All exposures in this stage consist of the portfolio that does not show any signs of increased credit risk

Stage 2 includes exposures that have had a significant increase in credit risk since initial recognition (unless they have low credit risk at the reporting date) and there is no objective evidence of impairment. For these assets, lifetime expected losses are recognised. Lifetime expected losses are the expected credit losses that result from all possible default events over the expected life - maturity of a loan.

Stage 2 comprises financial assets for which credit risk has significantly increased since initial recognition, but for which there is no objective indication of impairment. This assessment takes account for appropriate and plausible information. Loss allowances are established in an amount equivalent to the expected credit losses over the entire remaining maturity, i.e. lifetime expected losses (lifetime ECL not credit impaired).

The significant increase in credit risk is established based on both quantitative and qualitative information

Based on the comparison of the remaining lifetime PD of an exposure at each reporting date against its remaining lifetime PD at the date of origination. The loss parameters are based on the internal risk classification system for the rated exposures. A SICR occurs if the difference in PDs exceeds a pre-defined threshold (the threshold is specified as a separate parameter, predetermined threshold for each risk class is set as 2.5) and the respective asset will be transferred from Stage 1 to Stage 2. Inversely, a transfer from Stage 2 to 1 is possible when the associated credit risk is reduced significantly.

Significant increase in credit risk occurs when at least one of the following events is detected:

- customer is in arrears more than 30 days (including PAR 30 during month) but less than 90 days
- significant worsening of the financial situation of the customer resulting in a downgrade of the risk classification to 6 or 7
- standard or watch restructuring event(s)

After being transferred into Stage 2, the lifetime expected credit loss must be determined.

Stage 3 includes exposures that have objective evidence of impairment at the reporting date. For these assets, lifetime expected losses are recognised and interest revenue is calculated on the net carrying amount (gross carrying amount adjusted for the loss allowance).

Stage 3 includes all exposures that are credit impaired as of the reporting date. The respective calculation of loss allowances is performed based on the lifetime expected credit losses considering a 100% probability of default (lifetime ECL credit impaired).

An exposure is considered as credit impaired and transferred to Stage 3 when the following or similar characteristics apply at the reporting date:

- client is in arrears more than 90 days
- qualitative and quantitative criteria based on which the bank considers the clients' unlikeliness to pay in full without realising collateral
- client is assigned to Risk Classification 8
- impaired restructuring event(s)
- bankruptcy procedure is initiated
- the bank has started legal proceedings against the client
- credit fraud event
- other signs of impairment indicating that full repayment from the client cannot be expected.

After being transferred into Stage 3, the lifetime expected credit loss must be determined.

Individually insignificant credit exposures

For individually insignificant credit exposures showing signs of impairment, an individualised impairment test is typically not performed, as the operational costs do not justify an extensive impairment test for each of these clients. Instead, the assessment of expected losses is based on the methodology as defined in the Description of the credit risk model for LLPs. Only in exceptional cases may the bank perform an impairment test for individually insignificant credit exposures through an assessment for specific individual impairment.

Individually significant credit exposures are monitored by the respective Credit Committee and Business Client Adviser or Credit Analyst. For such credit exposures, the committee assesses whether objective evidence of impairment exists, i.e.:

- An impaired restructuring event
- The bank has initiated court procedures.
- Bankruptcy proceedings have been initiated.
- Past due days in arrears of 90 days.
- A credit fraud event.
- A downgrade of risk classification to 8 for all clients with small and medium credit exposures.
- Originated Credit Impairment exposures (POCI) at initial recognition.
- Other signs of impairment.

For individually significant exposures a discounted cash flow approach is applied in order to calculate the respective ECL. Expectations regarding both the timing and the amount of future cash flows are conservative and adequately reflects the uncertainties of the future. In the assessment and measurement of ECL the Group and Bank is using at least two different scenarios based on forward-looking information including macroeconomic factors. This concerns any net expected future payments from the customer and its guarantor (s), as well as expected net recoveries on collateral. The expected direct costs of collateral recoveries is based on actually incurred costs in previous, comparable cases as well as on external standards such as established costs for presenting cases to the court, execution costs as percentages of the collateral value etc. The expected cash inflows from the customer or its guarantor(s) are based on the assessment of the payment capacity of the respective customer or guarantor(s). Additionally, in using multiple scenarios, the client's payment capacity should be affected by one or several relevant macroeconomic indicators.

In cases where a relevant financial analysis showing the payment capacity of the customer or guarantor(s) is not available, only cash flows from collateral are assumed. The amount that can be recovered on collateral and the expected time until recovery is estimated based on the previous relevant experience of the Bank with collateral enforcement on comparable collateral items and forward looking information formed on projected macroeconomic data and the forecasted collateral price. At least two different scenarios are used for focused cash flows received from collateral sales.

If the Bank's internal data is not reliable or comparable enough, the Bank uses sufficient and reliable information from external sources that supports the assumptions used for the timing and value of expected future cash flows from collateral.

Risk classification process

The risk classification system for small and medium clients comprises an important part of the process for determining an increase in credit risk and, consequently, the classification of the loan portfolio. Prior to initial disbursement, each credit exposure is assigned one of the risk classes -1 to 8 (1 being the best and 8 the worst). Assigning a risk class implies an extensive analysis of multiple qualitative and quantitative criteria at client level, which are assessed in regular basis to identify the increase in credit risk through the classes.

ProCredit grants new loan exposures to performing clients. Additional exposures for clients with risk classification 6, 7 or 8 are not allowed.

	Stage 2 loan portfolio	Stage 3 portfolio
At 31 December 2021	5.8%	2.2%
At 31 December 2020	5.4%	3.0%

According to the policies of the Bank, usually only short-term credit exposures may be issued without being well collateralised. Credit exposures with a higher risk profile are always covered with solid collateral, typically real estate.

The Group and Bank's policy on the treatment of repossessed property requires that all goods obtained due to customers' defaults be sold to third parties in order to avoid any conflict of interest arising from the below-market valuation of collateral. Also, repossessed property is sold at the highest possible price via public auction, and any remaining balance after the payment of principal, interest and penalty is credited to the customer's account. Most repossessed property consists of land and buildings. A smaller part is composed of inventory, equipment and vehicles.

The structure of the loan portfolio is regularly reviewed by the Credit Risk Department, in order to identify potential events which could have an impact on large portion of the loan portfolio (common risk factors) and, if necessary, limit the exposure towards certain sectors of the economy.

The Group and Bank follows a guideline that limits concentration risk in its loan portfolio by ensuring that large credit exposures (those exceeding 10% of regulatory capital) must be approved by the Parent's Credit Risk Committee and Supervisory Board. No single large credit exposure may exceed 25% of the Group and Bank's regulatory capital.

Larger credit exposures are analysed and monitored, both by the responsible employees through regular monitoring activities enabling early detection of risks, and through the regular reviews carried out by the Credit Committee. Information about related parties of the borrowers is typically collected prior to lending.

Expected credit loss model requires the recognition of expected credit losses in a timely manner to ensure that the amount of expected credit losses recognised at each reporting date reflects the changes in the credit risk of the financial instruments.

As such, the model is forward-looking and it replaces the incurred loss model for recognition of credit losses, by recognising credit losses not necessarily triggered by a potential loss event.

Specifically, the model addresses the IFRS 9 requirements on measurement of expected credit losses based on reasonable and supportable information that is available without undue cost or effort, including historical, current and forecasted information. This model outlines three stages based on changes in the exposure's credit risk since the date of initial recognition.

Credit risk from interbank placements and issuer risk

Conceptual risk management framework

The objective of counterparty and issuer risk management is to prevent the Group and Bank from incurring losses caused by the unwillingness or inability of a financial counterparty (e.g. a commercial bank) or issuer to fulfil its obligations towards the Group and Bank. This type of risk is further divided into:

- principal risk: the risk of losing the amount invested due to the counterparty's failure to repay the principal in full on time:
- replacement risk: the risk of loss of an amount equal to the incurred cost of replacing an outstanding deal with an equivalent one on the market;
- settlement risk: the risk of loss due to the failure of a counterparty to honor its obligation to deliver assets as contractually agreed;
- issuer risk: the probability of loss resulting from the default and insolvency of the issuer of a security;
- market price risk: the risk of loss due to the drop of the market value of securities as interest rates increase.

Counterparty and issuer risks evolve especially from the Group and Bank's need to invest its liquidity reserve, to conclude foreign exchange transactions, or to buy protection on specific risk positions. Excess liquidity is placed in the interbank market with short maturities, typically up to three months. Foreign exchange transactions are also concluded with short maturities, typically up to two days. Derivative contracts, which are used to protect the Group and Bank against foreign currency risk, may have maturity of up to one year. Furthermore, as a result of the Group and Bank's efforts to finance its lending activities with retail deposits, there is also an exposure towards the NBG. This is because the NBG requires banks operating in its territory to hold a mandatory reserve on a NBG account, the size of which depends on the amount of deposits taken from customers or other funds used to fund the Group and Bank's operations.

The counterparty and issuer risks are managed according to the Counterparty Risk Management Policy (incl. Issuer Risk), which describes the counterparty/issuer selection and the limit setting process, as well as by the Treasury Policy, which specifies the set of permissible transactions and rules for their processing. As a matter of principle, only large international banks and, for local currency business, local banks with a good reputation and financial standing are eligible counterparties. As a general rule, the Group and Bank applies limits of up to 10% of its regulatory capital for exposures to banking groups in non-OECD countries and up to 25% for those in OECD countries with maximum remaining maturity of 3 months. Higher limits and longer maturities are subject to approval by the Parent's General Risk Management Committee.

The Asset Liability Committee (ALCO) ensures that every counterparty is subject to a thorough analysis, typically conducted by the General Risk Unit in collaboration with the Compliance and Anti-Money Laundering (AML) Unit. If the counterparty is approved, a limit for the maximum exposure is set.

According to the Counterparty Risk Management Policy the Group and Bank is not supposed to conduct any speculative trading activities. However, for liquidity management purposes, the Group and Bank is allowed to buy and hold securities (treasury bills and certificates of deposits). The inherent issuer risk is managed by the provisions of the Treasury Policy. Among other requirements, the policy stipulates that the securities in GEL should preferably be issued by the Government of Georgia or the NBG, or in case of foreign currency by international and/or multinational institutions with very high credit ratings (i.e. an international rating of AA- or better).

The following table provides an overview of the types of counterparties and issuers with whom the Group and Bank concludes transactions.

	31 December	r 31 December		
in '000 GEL	2021	In %	2020	In %
Banking groups	15,164	5%	31,978	10%
OECD banks	-	0%	3,651	1%
Non-OECD banks	15,164	5%	28,327	9%
NBG	242,679	84%	242,332	79%
Mandatory reserve	204,717	71%	215,459	70%
Other exposures	37,962	13%	26,873	9%
Government of Georgia	29,854	10%	32,256	11%
Treasury bills	29,854	10%	32,256	11%
Total counterparty and issuer exposure	287,697	100%	306,566	100%

The exposure to the NBG is primarily related to the mandatory reserve requirement which makes up 71% (2020: 70%) of the Group's and Bank's counterparty and issuer exposure. The distribution of the NBG and government exposures across currencies can be seen in the following table:

in '000 GEL

31 December 2021	GEL	EUR	USD	Total
NBG	36,926	43,675	162,078	242,679
Mandatory reserve	-	43,607	161,110	204,717
Balances at NBG excluding mandatory reserves	25,091	68	968	26,127
Certificates of deposits of NBG	11,835	-	-	11,835
Government of Georgia	29,854	-	-	29,854
	66,780	43,675	162,078	272,533

1000	\sim
	GEI

31 December 2020	GEL	EUR	USD	Total
NBG	26,649	48,505	167,178	242,332
Mandatory reserve	-	48,442	167,017	215,459
Balances at NBG excluding mandatory reserves	7,440	63	161	7,664
Certificates of deposits of NBG	19,209	-	-	19,209
Government of Georgia	32,256	-	-	32,256
	58,905	48,505	167,178	274,588

(b) Liquidity risk

"Liquidity risk' is the risk that the Group and Bank will encounter difficulty in meeting obligations associated with its financial liabilities that are settled by delivering cash or another financials asset. Liquidity risk arise from mismatches in the timing and amounts of cash flows, which is inherent to the Group's and Bank's operations and investments.

The liquidity risk management (LRM) system is tailored to the specific characteristics of the Group and Bank. Portfolio of loans given comprises of large number of short and medium-term exposures to small and medium sized businesses. The majority of the loans are disbursed as annuity term loans and have low default rates. This leads to highly diversified, reliable cash inflows. The usage of financial markets instruments is low. All of these factors limit possible liquidity risk concentrations and warrant a relatively simple and straightforward LRM system.

Liquidity risk in the narrowest sense (risk of insolvency) is the danger that the Group and Bank will no longer be able to meet its current and future payment obligations in full, or in a timely manner. Liquidity risk in a broader sense (funding risk) is the danger that additional funding can no longer be obtained, or can only be obtained at increased market interest rates.

The ALCO determines the liquidity strategy of the Group and Bank and sets the liquidity risk limits. The Treasury and Cash Management Unit manage the Group and Bank's liquidity on a daily basis and is responsible for the execution of the ALCO's decisions. Compliance with strategies, policies and limits are constantly monitored by the General Risk Unit.

In addition to the requirements set by the local regulatory authorities, the standards that the Group and Bank applies in this area are guided by the Liquidity Risk Management Policy and the Treasury Policy. Both policies were first implemented by the Group and Bank in 2009 and are updated on an annual basis. These policies are also in line with the Principles for Sound Liquidity Risk Management defined by the Basel Committee on Banking Supervision EU regulation 575/2013 [Capital Requirement Regulation -CRR] and EU directive 2013/36/EU [Capital Requirement Directive - CRD IV]. Limit breaches and exceptions to these policies are subject to decisions of the Parent's ALCO and Parent's General Risk Management Committee.

The Treasury and Cash Management Unit manages liquidity on a daily basis using a cash flow analysis tool. This tool is designed to provide a realistic picture of the future liquidity situation. It includes assumptions about deposit and loan developments and helps to forecast liquidity risk indicators.

The key tools for measuring liquidity risks includes a forward looking liquidity gap analysis, which shows the contractual maturity structure of assets and liabilities and estimates future funding needs based on certain assumptions.

Starting with the estimation of future liquidity in a normal financial environment, the assumptions are increasingly tightened in order to analyse the Group and Bank's liquidity situation in adverse scenarios (stress tests). Based on the gap analyses, a set of key liquidity risk indicators and early warning indicators are calculated on daily and monthly basis and are closely monitored.

The main indicator of short-term liquidity is the sufficient liquidity indicator (SLI), which compares the amounts of assets available and liabilities assumed to be due within the next 30 days. The indicator must be above 1, which implies that the Group and Bank has sufficient funds to repay the liabilities simulated to be due within the next 30 days. This is complemented by the indicators, which was implemented in 2018 — "survival period", which is the time-period during which the bank can meet all its payments due without needing to generate additional (i.e. still not contracted) funds, i.e. the period within which the bank does not have negative liquidity gaps in any of the time-buckets. The defined minimum survival period limits is at least 90 days on total currency level, as well as on total hard currency level and local currency level.

The Group and Bank also analyses its liquidity situation from a more structural perspective, taking into account the liquidity gaps of the later time buckets and additional sources of potential liquidity. The respective key indicator is defined as the Liquidity Position. This analysis also takes into account credit lines which can be drawn by the Group and Bank with some time delay, and other assets which take some time to liquidate.

In addition to prescribing the close monitoring of these early warning indicators, the Liquidity Risk Management Policy also defines reporting triggers related to interbank market indicator, negative short-term liquidity gap, deposit concentration and Liquidity Coverage Ratio (set forth under Basel III). If one of the reporting triggers is passed the ALCO and the Parent's ALCO or General Risk Management Committee must be involved in decisions on appropriate measures.

In order to safeguard the liquidity of the Group and Bank even in stress situations, the potential liquidity needs in different scenarios are determined. The result is analysed and on this basis the Group and Bank's liquidity reserve target is determined by the ALCO. The results of these stress tests are also used to determine liquidity standby lines provided by the Parent to the Group and Bank if necessary.

The Group and Bank also aims to diversify its funding sources. Depositor concentrations are monitored in order to avoid dependencies on a few large depositors.

The Group and Bank also minimises its dependency on the interbank market. The Group and Bank's policies stipulate that the total amount of interbank liabilities should not be higher than the minimum of: 4% of total liabilities of the bank / EUR 20m. In addition, total amount of overnight funding should not be higher than the minimum of: 3% of total liabilities / EUR 15m. Higher limits need to be approved by the Parent's ALCO.

The following tables show the remaining contractual maturities of the undiscounted financial assets and financial liabilities. The remaining contractual maturity is defined as the period between the reporting date and the contractually agreed due date of the asset or liability, or the due date of a partial payment under the contract for an asset or liability.

in '000 GEL	Up to	1-3	3 – 12	1 -5	More than	Total gross amount inflow	Carrying
At 31 December 2021	1 month	months	months	years	5 years	(outflow)	amount
Non-derivative Financial Assets						,	
Cash and balances with the NBG (including mandatory reserve)	318,891	9,354	30,639	20,750	11,685	391,319	391,319
Due from banks	15,164	-	-	-	-	15,164	15,164
Loans and advances to customers Investments in debt securities Other financial assets	41,533 105 1,948	104,910 13,295	418,947 7,869	763,951 8,511	321,478 25,553		1,329,729 41,690 1,948
Derivative Assets	1,5 .0					1,5.0	1,5 .0
- Inflow - Outflow	49,202 (48,479)	49,478 (48,926)	-	-	-	98,681 (97,405)	1,306 (100)
Total Financial Assets	378,364	128,111	457,455	793,212	358,716	2,115,861	1,781,056
Non-derivative Financial Liabilities							
Due to banks	1,103	-	-	-	-	1,103	1,103
Customer accounts	662,303	46,832	153,391	103,884	58,500	1,024,909	1,011,729
Other borrowed funds	9,427	21,235	53,645	415,829	39,507	539,642	514,936
Other financial liabilities	6,090	394	379	101	-	6,964	6,964
Lease liability	82	79	227	1,523	336	,	1,886
Subordinated debt	<u>-</u>	-	1,145	14,026	19,354		25,400
Total Financial Liabilities	679,005	68,540	208,787	535,363	117,697		1,562,018
Liquidity Gap	(300,641)	59,571	248,668	257,849	241,019		
Cumulative Liquidity Gap, excluding credit related commitments and guarantees	(300,641)	(241,070)	7,598	265,447	506,466	i	
Credit related commitments and guarantees	(178,414)	-	-	-	-	(178,414)	

in '000 GEL	Up to	1-3	3 – 12	1 -5	More than	Total gross amount inflow	Carrying
At 31 December 2020	1 month	months	months	years	5 years	(outflow)	Amount
Non-derivative assets Financial Assets						,	
Cash and balances with the NBG (including mandatory reserve)	342,837	7,960	32,679	22,532	9,353	415,361	415,361
Due from banks	31,986	-	-	-	-	31,986	31,978
Loans and advances to customers	51,580	84,946	417,239	698,098	350,856	1,602,719	1,354,923
Investments in debt securities	6,002	20,561	5,177	8,511	26,797	67,048	51,465
Other financial assets	1,657	-	-	-	-	1,657	1,657
Total Financial Assets	434,062	113,467	455,095	729,141	387,006	2,118,771	1,855,384
Non-derivative Financial Liabilities	-	<u>-</u>	<u>-</u>	<u>-</u>		-	_
Due to banks	29,455	-	26,346	-	-	55,801	55,717
Customer accounts	669,311	37,275	153,024	105,513	43,795	1,008,918	977,404
Other borrowed funds	4,755	22,985	55,184	478,621	66,388	627,933	582,858
Other financial liabilities	1,003	-	-	-	-	1,003	1,003
Lease liability	46	142	346	1,670	594	2,798	2,300
Subordinated debt	-	-	3,905	47,601	23,524	75,030	53,753
Derivative liabilities							
- Inflow	404	54,083	81,683	-	-	136,170	2 415
- Outflow	(404)	(54,505)	(84,785)	-	-	(139,694)	3,415
Total Financial Liabilities	704,570	59,980	235,703	633,405	134,301	1,767,959	1,676,450
Liquidity Gap	(270,508)	53,487	219,392	95,736	252,705		
Cumulative Liquidity Gap, excluding credit related commitments and guarantees	(270,508)	(217,021)	2,371	98,107	350,812		
Credit related commitments and guarantees	(161,839)	-	-	-	-	(161,839)	

The Group/Bank's capability to discharge its liabilities relies on its ability to realize an equivalent amount of assets within the same period of time.

As at 31 December 2021, total current accounts within 'Customer accounts' amounted to GEL 280,200 thousand (2020: GEL 300,628 thousand). Within amounts of the customer accounts for the period of the preceding three years on a monthly basis, current accounts end-of-month balances have not fallen below GEL 166,320 thousand. Significant part of total current accounts represents current accounts from legal entities (around 73%) which historically are of long-term nature.

The Parent's financial risk management team together with the Group/Bank' risk management conducts historical analysis, annually to determine cash flow behavior of customer accounts. Based on the result of this analysis, the outflow rates are applied on customer accounts. The Group/Bank performs regular estimation and stress test analysis of liquidity position for all financial assets and liabilities including customer accounts. Based on expected liquidity analysis Bank maintains robust liquidity position for next 12 months from the date these Financial Statements are authorized for issues. The longer-term liquidity and funding needs are covered in the 5-year business plan.

As at 31 December 2021, the Group and Bank was in compliance with the sufficient liquidity indicator limit set at 1 according to the Liquidity Risk Management Policy as well, as with "survival period" limit set at 90 days.

As mentioned above, the Group and Bank also performs stress test calculations in order to safeguard its liquidity. The result is analysed and the Group and Bank's liquidity reserve target is determined by ALCO. The results of the stress tests are also used to determine liquidity stand-by lines provided by the Parent to the Group and Bank if necessary.

The Group and Bank aims to rely primarily on customer deposits for its funding. This source is supplemented by funding received from international financial institutions (IFIs), such as the CEB, OeEB, EIB and EBRD which provide earmarked funds under targeted financing programmes (e.g. for lending to SMEs). In order to further diversify its sources of funds, the Group and Bank also maintains relationships with other banks, especially for short-term liquidity lines. In addition, the Parent and also ProCredit Bank Germany provide short- and long-term funding.

In order to maintain a high level of diversification among its customer deposits, the Group and Bank has implemented a deposit concentration indicator, which is the share of deposits of 5 largest non-financial customer depositors or of all non-financial customer depositors having more than 1% share in the total non-financial customer deposits portfolio which can be withdrawn in the next 30 days in the total non-financial customer deposits. Customers excluding financial institutional clients include all private individuals and legal entities, excluding financial institutional clients. Financial institutional clients are the ones which are assigned to the client category "Institutional" and sub-category "Financial and insurance activities".

The table below shows the approximate distribution of funding sources as at 31 December 2021 and 2020. It shows that, as mentioned above, customer deposits are by far the largest source of funds. Other main sources of funding are liabilities to the companies under Parent's control and IFIs.

In %	31 December 2021	31 December 2020
Customer deposits	65.9%	58.6%
Liabilities to the companies under Parent's control	9.7%	17.2%
Liabilities to IFIs	23.9%	24.3%
Other liabilities	0.5%	0.1%

Overall, the Group and Bank considers its funding sources to be sufficiently diversified, especially given that the bulk of the funds are provided by a large number of customer deposits.

I. Funding risk

The business plan, which is reviewed annually, serves as the basis for determining medium-term funding needs in regard to both equity and debt financing for the Group and Bank. In order to ensure sufficient liquidity at all times, the Parent holds a liquidity reserve, which can be tapped in case of emergency.

The Group and Bank still considers funding risk to be low due to strong reliance on customer deposits as well as the fact that the Group and Bank continues to access funding from various international sources.

(c) Market risk

Market price risk for the Group and Bank is defined as currency risk (i) and interest rate risk (ii).

i. Currency risk

The assets and liabilities of the Group and Bank are denominated in more than one currency. If the assets and liabilities in one currency do not match, the Group and Bank has an open currency position (OCP) and is exposed to potentially unfavourable changes in exchange rates.

Due to the still developing financial market, a history of high inflation and exchange rate fluctuations a considerable part of private savings in Georgia is held in USD or EUR. Also, loans in USD and EUR which are available at (nominally) lower interest rates and have longer maturities (as compared to GEL loans) still play an important role in the financing of many of the country's businesses. As a result, foreign currencies play a major role in the Group and Bank's operations.

Currency risk management is guided by the Foreign Currency Risk Management Policy. This policy was first implemented by the Group and Bank in 2009 and is updated on an annual basis. Its adherence to this policy is constantly monitored by the Parent's financial risk team at the group level, and amendments as well as exceptions to this policy are decided by the Parent's ALCO or General Risk Management Committee.

The Treasury and Cash Management Unit is responsible for continuously monitoring the developments of exchange rates and foreign currency markets. The Treasury and Cash Management Unit also manages the currency positions of the Group and Bank on a daily basis. As a general principle, all currency positions should be kept as low as possible at end-of-day; long or short positions for speculative purposes are not permitted. According to the Treasury Policy, derivatives may only be used for hedging purposes to close positions of the Group and Bank as well as for liquidity purposes. Permissible foreign exchange derivatives are currency forwards (including non-deliverable forwards) and currency swaps. The Group and Bank's foreign currency exposures are monitored and controlled on a daily basis by the Treasury back office and General Risk Unit.

Developments in the foreign exchange markets and the currency positions are regularly reported to the ALCO, which is authorised to take strategic decisions with regard to Treasury activities. In cases where exceptions to the Group and Bank's policy may be necessary or violations to the limits may have occurred, the General Risk Unit reports to the Parent's ALCO or General Risk Management Committee and proposes appropriate measures.

The Group and Bank aims to keep currency positions as low as possible and ensures that an open currency position remains within the limits at all times. For the purpose of currency risk management the Group and Bank has established two levels of control: early warning indicators and limits. In cases where the positions cannot be brought back below 5% of the CRR capital for a single currency, or 7.5% for the aggregate of all currencies, the bank's ALCO and the Parent's ALCO have to be informed and appropriate measures taken. This mechanism helps to ensure that the Group and Bank's total Open currency position (OCP) does not exceed 10% of CRR capital. Exemptions from the limit or strategic positions are subject to approval by the Parent's ALCO or General Risk Management Committee.

The Group's OCPs were within the aforementioned limits as at 31 December 2021.

The following significant exchange rates applied during the year:

in GEL	Average rate 2021	Average rate 2020	Reporting date spot rate 31 December 2021	Reporting date spot rate 31 December 2020	
USD 1	3.2192	3.1137	3.0924	3.2902	
EUR 1	3.8079	3.5551	3.5025	4.0374	

The following tables show the distribution of financial monetary assets and liabilities across its material operating currencies:

in '000 GEL			Other		
As at 31 December 2021	EUR	USD	currencies	GEL	Total
Assets					_
Cash and balances with the NBG (including	05 292	252 619	1 721	10 600	201 210
Mandatory reserve deposits with NBG)	95,282	253,618	1,731	40,688	391,319
Due from banks	102	57	-	15,005	15,164
Investments in debt securities	-	-	-	41,690	41,690
Loans and advances to customers	503,610	446,666	-	379,453	1,329,729
Other financial assets	291	996	-	661	1,948
Total financial assets	599,285	701,337	1,731	477,497	1,779,850
Liabilities					
Due to banks	-	1,103	-	-	1,103
Customer accounts	175,700	624,095	1,204	210,730	1,011,729
Other borrowed funds	314,936	165,046	-	34,954	514,936
Other financial liabilities	4,200	782	-	1,982	6,964
Lease liability	37	1,812	-	37	1,886
Subordinated debt	17,518	7,882	-	=	25,400
Total financial liabilities	512,391	800,720	1,204	247,703	1,562,018
Net position	86,894	(99,383)	527	229,794	217,832
The effect of derivatives	(85,218)	98,681	(247)	(11,941)	1,276
Net position after derivatives	1,676	(702)	280	217,853	219,108

in '000 GEL			Other	Local	
As at 31 December 2020	EUR	USD	currencies	currency	Total
Assets					
Cash and balances with the NBG (including mandatory reserve)	110,936	279,118	1,409	23,898	415,361
Due from banks	3,953	1,020	-	27,005	31,978
Investments in debt securities	-	-	-	51,465	51,465
Loans and advances to customers	583,956	463,520	-	307,447	1,354,923
Other financial assets	106	678	=	873	1,657
Total financial assets	698,951	744,336	1,409	410,688	1,855,384
Liabilities					_
Due to banks	54,593	1,124	-	-	55,717
Customer accounts	163,796	614,612	486	198,510	977,404
Other borrowed funds	323,797	232,567	-	26,494	582,858
Other financial liabilities	170	31	-	802	1,003
Lease liability	113	2,187	-	-	2,300
Subordinated debt	20,194	33,559	-	=	53,753
Total financial liabilities	562,663	884,080	486	225,806	1,673,035
Net position	136,288	(139,744)	923	184,882	182,349
The effect of derivatives	(138,887)	135,362	-	-	(3,525)
Net position after derivatives	(2,599)	(4,382)	923	184,882	178,824

In order to identify maximum expected losses associated with currency fluctuations (USD and EUR), seven years of historical currency movements are statistically analyzed and considered to be reasonably possible at the reporting date. Historical rate of fluctuation is used to stress the net foreign currency position subject to 99% and 95% confidence levels. 1-year holding period are applied to current currency positions:

in '000 GEL

As at 31 December 2021	95% confidence	99% confidence
Maximum loss (VaR)	181	214
Average loss in case confidence interval is exceeded	124	148

in '000 GEL

As at 31 December 2020	95% confidence	99% confidence
Maximum loss (VaR)	(1,708)	(1,921)
Average loss in case confidence interval is exceeded	(1,175)	(1,325)

During 2021, the local currency appreciated by 13.2% to EUR and 6.0% to USD that was the significant fluctuation. However, since the Bank maintain its "closed-positions" policy, any fluctuations on the foreign currency markets will have a minor effect on the Bank's financial results.

ii. Interest rate risk

Interest rate risk specifies the risk that movements in market interest rates will adversely affect the Bank's economic value and its interest earnings and eventually capital. Interest rate risk arises from structural differences between the maturities of assets and those of liabilities. The average maturity of loans typically exceeds that of customer deposits, thus exposing the Group to interest rate risk as described above. In order to keep the interest rate risk at acceptable level, the most of the Group's short-term loans are offered at fixed interest rates while loans with longer maturities are disbursed with floating interest rates. Given that financial instruments to mitigate interest rate risks (hedges) are only available for hard currencies such as EUR and USD, this requires the Group to closely monitor interest rate risk.

The Group's and Bank's approach to measuring and managing interest rate risk is guided by the Interest Rate Risk Management Policy.

There are two indicators, which the bank uses for managing interest rate risk: economic value impact and interest earnings indicator.

Economic value risk

The economic value of the Bank is the net present value of all future expected cash flows, i.e. the present value of expected cash inflows from assets minus the present value of expected cash outflows from liabilities. The present value of expected cash flows that depend on interest rates from the Bank's off-balance sheet items is also considered. Economic value risk is the risk that the net present value of expected cash flows from already contracted interest rate sensitive assets and liabilities will decrease.

The economic value risk is measured by the economic value impact which represents the change in present value of the bank's future cash flows which would result in the case of an interest rate shock. The economic value risk has a longer term perspective and therefore identifies the risk arising from long term re-pricing. The size of the economic value impact depends on the repricing structure and characteristics of interest sensitive assets and liabilities, as well as on the assumed interest rate change

Interest earnings risk

Interest earnings risk considers how changes in interest rate could affect the Bank's profitability over a defined time horizon given its current re-pricing structure. The interest earnings risk has a short term perspective (up to one year) and identifies the risk arising from shorter term re-pricing mismatches. It is measured by the interest earnings impact, factoring in also the effect of fair-value change of financial instruments.

For EUR or USD, a parallel shift of the interest rate curve by +/- 200 bps is assumed. For the local currency, the definition of a shock is derived from historic interest rate volatilities over the last seven deviations from the Interest Rate Risk Policy and violations of interest rate limits are subject to approval by the Parent's General Risk Management Committee.

The Group's interest rate risk position is monitored by the General Risk Management Committee. The indicators are also reported to the Parent's General Risk Management Committee.

Beyond monitoring and limiting interest rate risk in the sense of re-pricing risk, the Group also aims to align the maturities of its assets and liabilities which generate interest earnings and interest expenses.

The table below presents the aggregated amounts of the Group's and the Bank's financial assets and liabilities at carrying amounts, categorised by the earlier of contractual interest re-pricing or maturity dates.

: 1000 CEI	Tim 40	1 2	2 ((12	1 5	Mana 4han	Non-	
in '000 GEL As at 31 December 2021	Up to 1 month	1-3	3 - 6	6 -12 months	1 -5 vears	More than 5 years	interest bearing	Total
Assets	1 monu	months	months	шошы	years	3 years	bearing	Total
Cash and balances with the NBG								
(including Mandatory reserve	281,998	_	_	_	_	_	109,321	391,319
deposits with NBG)							,	
Due from banks	15,000	-	_	_	_	_	164	15,164
Investments in debt securities		13,065	6,229	_	22,370	-	26	41,690
Loans and advances to customers	249,913	142,116	198,352	236,876	439,565	53,404	9,503	1,329,729
Other financial assets	_	-	-	-	-	· -	1,948	1,948
Total financial assets	546,911	155,181	204,581	236,876	461,935	53,404	120,962	1,779,85
Liabilities								
Due to banks	_	_		_	_	_	1,103	1,103
Customer accounts	385,671	44,076	44,262	105,250	107,443		,	1,011,729
Other borrowed funds	115,442			81,683	210,743		2,610	
Other financial liabilities	-	-	- 5,270	-	210,713	30,320	6,964	
Lease liability	_	_	_	_	_	_	1,886	1,886
Subordinated debt	_	_	_	_	7,731	17,512	157	25,400
Total liabilities	501.113	104,708	49,560	186,933	325,917		297,806	1,562,01
Net interest sensitivity gap	45,798		155,021	49,943	136,018			
- to a second the second to th						(,,-	-	
							Non-	
in '000 GEL	Up to	1 - 3	3 - 6	6 -12	1 -5	More than		
in '000 GEL As at 31 December 2020	Up to 1 month			6 -12 months	1 -5 years	More than 5 years		Total
	-						interest	Total
As at 31 December 2020 Assets Cash and balances with the NBG	1 month						interest bearing	
As at 31 December 2020 Assets Cash and balances with the NBG (including mandatory reserve)	1 month 286,849						interest bearing 128,512	415,361
As at 31 December 2020 Assets Cash and balances with the NBG (including mandatory reserve) Due from banks	1 month						interest bearing	415,361
As at 31 December 2020 Assets Cash and balances with the NBG (including mandatory reserve) Due from banks Investment securities available-for-	1 month 286,849 27,005	months -	months - -	months -		5 years	interest bearing 128,512 4,973	415,361 31,978
As at 31 December 2020 Assets Cash and balances with the NBG (including mandatory reserve) Due from banks Investment securities available-forsale	286,849 27,005 4,949	months 20,222	months	months 3,866	years -	5 years 22,370	interest bearing 128,512 4,973 58	415,361 31,978 51,465
As at 31 December 2020 Assets Cash and balances with the NBG (including mandatory reserve) Due from banks Investment securities available-forsale Loans and advances to customers	286,849 27,005 4,949	months -	months	months -		5 years 22,370	128,512 4,973 58 13,646	415,361 31,978 51,465 1,354,923
As at 31 December 2020 Assets Cash and balances with the NBG (including mandatory reserve) Due from banks Investment securities available-forsale Loans and advances to customers Other financial assets	1 month 286,849 27,005 4,949 158,267	months - 20,222 145,642 -	months 229,277	3,866 252,791	years	5 years - 22,370 107,010	128,512 4,973 58 13,646 1,657	415,361 31,978 51,465 1,354,923 1,657
As at 31 December 2020 Assets Cash and balances with the NBG (including mandatory reserve) Due from banks Investment securities available-forsale Loans and advances to customers	1 month 286,849 27,005 4,949 158,267	months - 20,222 145,642 -	months	3,866 252,791	years -	5 years - 22,370 107,010	128,512 4,973 58 13,646 1,657	415,361 31,978 51,465 1,354,923 1,657
As at 31 December 2020 Assets Cash and balances with the NBG (including mandatory reserve) Due from banks Investment securities available-forsale Loans and advances to customers Other financial assets Total financial assets	1 month 286,849 27,005 4,949 158,267	months - 20,222 145,642 -	months 229,277	3,866 252,791	years	5 years - 22,370 107,010	128,512 4,973 58 13,646 1,657	415,361 31,978 51,465 1,354,923 1,657
As at 31 December 2020 Assets Cash and balances with the NBG (including mandatory reserve) Due from banks Investment securities available-forsale Loans and advances to customers Other financial assets Total financial assets Liabilities	1 month 286,849 27,005 4,949 158,267	months - 20,222 145,642 - 165,864	months 229,277 - 229,277	3,866 252,791	years	5 years - 22,370 107,010 - 129,380	128,512 4,973 58 13,646 1,657 148,846	415,361 31,978 51,465 1,354,923 1,657 1,855,384
As at 31 December 2020 Assets Cash and balances with the NBG (including mandatory reserve) Due from banks Investment securities available-forsale Loans and advances to customers Other financial assets Total financial assets Liabilities Due to banks	286,849 27,005 4,949 158,267 - 477,070	months - 20,222 145,642 - 165,864	months 229,277 - 229,277 26,265	3,866 252,791 - 256,657	years 448,290 448,290	5 years - 22,370 107,010 - 129,380	128,512 4,973 58 13,646 1,657 148,846	415,361 31,978 51,465 1,354,923 1,657 1,855,384
As at 31 December 2020 Assets Cash and balances with the NBG (including mandatory reserve) Due from banks Investment securities available-forsale Loans and advances to customers Other financial assets Total financial assets Liabilities Due to banks Customer accounts	286,849 27,005 4,949 158,267 	months - 20,222 145,642 - 165,864	months 229,277 - 229,277 26,265 55,858	3,866 252,791 - 256,657	years	5 years - 22,370 107,010 - 129,380 - 36,248	128,512 4,973 58 13,646 1,657 148,846	415,361 31,978 51,465 1,354,923 1,657 1,855,384 55,717 977,404
As at 31 December 2020 Assets Cash and balances with the NBG (including mandatory reserve) Due from banks Investment securities available-forsale Loans and advances to customers Other financial assets Total financial assets Liabilities Due to banks Customer accounts Other borrowed funds	286,849 27,005 4,949 158,267 - 477,070	months - 20,222 145,642 - 165,864	months 229,277 - 229,277 26,265 55,858	3,866 252,791 - 256,657	years 448,290 448,290	5 years - 22,370 107,010 - 129,380 - 36,248	128,512 4,973 58 13,646 1,657 148,846 1,145 303,353 4,004	415,361 31,978 51,465 1,354,923 1,657 1,855,384 55,717 977,404 582,858
As at 31 December 2020 Assets Cash and balances with the NBG (including mandatory reserve) Due from banks Investment securities available-forsale Loans and advances to customers Other financial assets Total financial assets Liabilities Due to banks Customer accounts Other borrowed funds Other financial liabilities	286,849 27,005 4,949 158,267 	months - 20,222 145,642 - 165,864	months 229,277 - 229,277 26,265 55,858	3,866 252,791 - 256,657	years	5 years - 22,370 107,010 - 129,380 - 36,248	128,512 4,973 58 13,646 1,657 148,846 1,145 303,353 4,004 1,003	415,361 31,978 51,465 1,354,923 1,657 1,855,384 55,717 977,404 582,858 1,003
As at 31 December 2020 Assets Cash and balances with the NBG (including mandatory reserve) Due from banks Investment securities available-forsale Loans and advances to customers Other financial assets Total financial assets Liabilities Due to banks Customer accounts Other borrowed funds Other financial liabilities Lease liability	286,849 27,005 4,949 158,267 	months - 20,222 145,642 - 165,864	months 229,277 - 229,277 26,265 55,858	3,866 252,791 - 256,657 92,080 53,317	448,290 448,290 448,290 83,644 240,402	5 years 22,370 107,010 129,380 36,248 54,870	128,512 4,973 58 13,646 1,657 148,846 1,145 303,353 4,004 1,003 2,300	415,361 31,978 51,465 1,354,923 1,657 1,855,384 55,717 977,404 582,858 1,003 2,300
As at 31 December 2020 Assets Cash and balances with the NBG (including mandatory reserve) Due from banks Investment securities available-forsale Loans and advances to customers Other financial assets Total financial assets Liabilities Due to banks Customer accounts Other borrowed funds Other financial liabilities Lease liability Subordinated debt	286,849 27,005 4,949 158,267 477,070 28,307 371,559 85,516	20,222 145,642 - 165,864	months 229,277 - 229,277 26,265 55,858 52,583	3,866 252,791 - 256,657 92,080 53,317 - 32,902	448,290 448,290 448,290 20,187	5 years - 22,370 107,010 - 129,380 - 36,248 54,870	128,512 4,973 58 13,646 1,657 148,846 1,145 303,353 4,004 1,003 2,300 664	415,361 31,978 51,465 1,354,923 1,657 1,855,384 55,717 977,404 582,858 1,003 2,300 53,753
As at 31 December 2020 Assets Cash and balances with the NBG (including mandatory reserve) Due from banks Investment securities available-forsale Loans and advances to customers Other financial assets Total financial assets Liabilities Due to banks Customer accounts Other borrowed funds Other financial liabilities Lease liability	286,849 27,005 4,949 158,267 	months - 20,222 145,642 - 165,864	months 229,277 - 229,277 26,265 55,858 52,583	3,866 252,791 - 256,657 92,080 53,317	448,290 448,290 448,290 83,644 240,402	5 years 22,370 107,010 129,380 36,248 54,870 - 91,118	128,512 4,973 58 13,646 1,657 148,846 1,145 303,353 4,004 1,003 2,300 664	415,361 31,978 51,465 1,354,923 1,657 1,855,384

In quantitative terms, the risks associated with interest rate fluctuations are currently limited by stipulating that the interest rate risk exposure (economic value impact in present value) of the Group and the Bank following an interest rate shock of +/- 200 bps on EUR/USD and historical worst case for local currency, may not exceed 15% of total capital for all currencies. As at 31 December 2021, the Group and the Bank were in compliance with these requirements. According to new model, positive effects are considered as zero. Cumulative interest earnings impact for 12 months shows the following figures as at 31 December 2021:

in '000 GEL	Impact on profit or loss (equals impact on equity)				
	Probable adverse case	escenario	Stress scenario		
	2%	-2%	5%	-5%	
EUR	-	(901)	-	(984)	
USD	-	-	-	-	
GEL	-	(4,347)	-	(10,779)	
	-	(5,248)	-	(11,763)	

As at 31 December 2020, the impact of cumulative interest earnings was as follows:

in '000 GEL	Impact on profit or loss (equals impact on equity)					
	Probable adverse case	scenario	Stress scenario			
	2%	-2%	5%	-5%		
EUR	(2,589)	2,589	(6,475)	6,475		
USD	(1,977)	1,977	(4,945)	4,945		
GEL	(2,922)	2,922	(7,304)	7,304		
	(7,488)	7,488	(18,725)	18,725		

The scenarios for interest rate sensitivity calculations are taken from Basel regulations.

The Group and Bank monitors interest rates for its financial instruments by each major currency. The table below summarizes average interest rates based on reports reviewed by key management personnel:

A t	31	Dec	am	har	20	21
Aι	31	Dec	еш	ner.	4 U	41

in % p.a.	EUR	USD	GEL
Financial assets			_
Due from banks	-	-	10.50
Loans and advances to customers	5.03	6.16	13.51
Financial liabilities			
Due to other banks	-	-	-
Customer accounts	0.52	1.85	3.56
Other borrowed funds	1.74	2.01	9.60
Subordinated debt	5.94	7.90	
At 31 December 2020			
in % p.a.	EUR	USD	GEL
Financial assets			
Due from banks	(0.51)	-	8.02
Loans and advances to customers	5.16	6.60	11.37
Financial liabilities			
Due to other banks	0.91	-	-
Customer accounts	0.57	1.94	3.31
Other borrowed funds	1.91	2.91	9.24
Subordinated debt	5.94	7.90	

iii. Country risk

Country risk is defined as the risk that the Group and the Bank may not be able to enforce rights over certain assets in a foreign country (expropriation risk) or that a counterparty in a foreign country is unable to perform an obligation because specific political, economic or social risks prevailing in that country have an adverse effect on the credit exposures (transfer and convertibility risk). Given the nature of the Group's and the Bank's business and the environment in which it operates, the Group/Bank defines country risk more broadly to refer to the possible adverse impact that significant country-specific external macroeconomic, socio-political or regulatory factors can have on the Group's/Bank's earnings, capital or liquidity. In particular, it includes the risk of direct or indirect government intervention in the business operations of the Group/Bank in the form of nationalization or seizure of assets, or significant market or regulatory intervention.

The Group's/Bank's business strategy is to focus on meeting the demand for credit exhibited by small and medium businesses in the local market. Therefore, it does not normally enter into cross-border transactions or incur country risks. However, as stated above, for the purpose of financial risk management the Group/Bank may need to enter into cross-border transactions, e.g. for the purpose of investing excess liquidity in bond exposures to highly rated international or multinational institutions.

Broader country risk issues are addressed by, and inherent in the Group's/Bank's policies and methodologies for the management of credit, market, liquidity, counterparty/issuer and operational risk. As cross-border exposures are controlled by the Group's/Bank's and the Parent's risk management functions, the Group/Bank is exposed to country risk only to a limited degree.

(d) Operational risk

The operational risk is defined as the risk of loss resulting from inadequate or failed internal processes, people or systems or from external events. This definition includes fraud risk, IT and information security risks, legal risk, reputational risk and outsourcing risk. Policies on operational risk management have been implemented since 2009; they have been approved by the Management of the bank and are updated annually. The principles set forth in the policies are in compliance with the requirements for the standardized approach for operational risk pursuant to CRR, the operational risk management regulations of the National Bank of Georgia, the cybersecurity framework of the National Bank of Georgia and international best practices.

The aim of operational risk management is to detect risks at an early stage and to avoid recurrence of loss events. The main tools utilized are the group-wide Risk Event Database (RED), the annual risk assessments of operational and fraud risks, established Key Risk Indicators (KRI) and the analysis of all new services and processes in a structured procedure, the New Risk Approval (NRA) process.

The Risk Event Database was developed to ensure that all operational risk events identified in the ProCredit group are documented, analyzed and communicated effectively. All ProCredit banks document their risk events using the provided framework, which ensures that adequate attention is paid to the implementation of necessary corrective or preventive measures for reducing or avoiding operational and fraud risk.

In contrast to the ex-post analysis of risk events as recorded in the Risk Event Database, annual risk assessments are systematically performed in order to identify and evaluate key risks and assess the adequacy of the control environment. These two tools complement each other and provide an overall picture of the operational risk profile for ProCredit Bank.

Risk indicators are also used to identify elevated fraud risk in specific areas of banking operations or specific outlets that could be used by potential fraudsters. These indicators are analyzed regularly and where needed preventive measures are agreed on.

To complete the management of operational risk, all new services need to be analyzed to identify and manage potential risks before implementation (NRA process).

In order to limit IT risks, the ProCredit group has defined standards for IT infrastructure, business continuity and information security. At bank level, ProCredit Bank incorporates the requirements from the National Bank of Georgia into the IT/information security risk management framework. Regular controls of information security and business continuity are part of existing processes and procedures. The bank carries out a classification of its information assets and conducts an annual risk assessment on its critical information assets. The business continuity framework implemented in the bank ensures that these risks are understood by all members of staff that critical processes are identified and that resources are allocated to restore operations, in line with the prioritization of processes.

(e) Anti-money laundering activities

ProCredit Bank attaches great importance to providing transparent and socially responsible banking services. The Group's/Bank's code of conduct and the exclusion list, together form a binding frame of reference for all of our staff members by documenting ProCredit's refusal to enter into business relationships with individuals or companies whose activities are incompatible with the ProCredit group's and the Bank's ethical values.

ProCredit Bank adheres to the uniform policy framework of the Group/Bank Anti-Money Laundering Policy (Group AML Policy) and accompanying group standards and guidelines, all of which are in compliance with German and EU regulatory requirements as well as the guidelines issued by the Basel Committee on Banking Supervision (BCBS) and the Financial Action Task Force (FATF). In addition to applying international standards and best practice in the area of AML, ProCredit Bank complies with national rules and regulations.

The Group/Bank AML framework includes the following central elements:

- •The Group/Bank AML team at ProCredit Holding acts as the central unit for the prevention of money laundering, terrorism financing and fraud throughout the ProCredit group. Besides providing the group policy framework and performing AML training measures, Group AML conducts regular controls in ProCredit banks to monitor the implementation of the Group AML Policy.
- •The Bank appoints an AML Officer who regularly reports to the Management Board (or the Supervisory Board, if required) of the Bank and to the Group Anti-Money Laundering Officer at ProCredit Holding.
- •Constant AML trainings for all Bank employees are conducted, both when staff enter the Bank and on an ongoing basis within the framework of the Bank's training plan, in accordance with the Group AML Policy.
- •In accordance with the Group Customer Due Diligence (CDD) Standard, ProCredit Bank applies strict Know Your Customer (KYC) rules in its customer due diligence procedures.
- •The bank maintains a risk classification system for its customers and applies due diligence and monitoring procedures accordingly.
- •All customers and transactions of the bank are screened against relevant international sanctions and embargos as well as national and internal lists of politically exposed persons (PEP).
- •The risk of money laundering, terrorism financing, fraud and other financial crime is assessed on an annual basis for the whole ProCredit group, allowing identified risks to be addressed and mitigated through specific measures.
- •The bank co-operates with criminal investigation authorities in the country. All activities raising suspicion of money laundering, terrorism financing or financial crime are reported to the responsible Financial Intelligence Units (FIU) as well as to the Group Anti-Money Laundering Officer. On group level, the Group AML Officer co-operates with criminal investigation and law enforcement agencies in Germany and abroad.

ProCredit Bank has established the compliance function, which bears responsibility for adhering to national banking regulations and reports regularly and ad-hoc basis to the Management of the Bank and to the Group Compliance officer.

The Bank is in full compliance with all regulatory requirements concerning the prevention of money laundering and terrorism financing. Moreover, the Bank has implemented the group wide guidelines on the prevention of money laundering and terrorism financing, which in many respects are stricter than the legal requirements prevailing in the country.

29. FAIR VALUE OF FINANCIAL INSTRUMENTS

A number of accounting policies and disclosures require the determination of fair values for financial assets and liabilities. Fair values have been determined for measurement and disclosure purposes. The Group measures fair values using the following fair value hierarchy that reflects the significance of the inputs used in making the measurements:

- Level 1: quoted market price (unadjusted) in an active market for an identical instrument.
- Level 2: inputs other than quoted prices included within Level 1 that are observable either directly (i.e. as prices) or indirectly (i.e., derived from prices). This category includes instruments valued using: quoted market prices in active markets for similar instruments; quoted prices for similar instruments in markets that are considered less than active; or other valuation techniques where all significant inputs are directly or indirectly observable from market data.
- Level 3: inputs that are unobservable. This category includes all instruments where the valuation technique
 includes inputs not based on observable data and the unobservable inputs have a significant effect on the
 instrument's valuation. This category includes instruments that are valued based on quoted prices for similar
 instruments where significant unobservable adjustments or assumptions are required to reflect differences
 between the instruments.

The Group and Bank estimates the fair value of all financial assets and liabilities as at 31 December 2021 and 2020. Results are provided in the following table:

in '000 GEL	_	202	1	202	20
		Carrying		Carrying	
	Level	value	Fair value	value	Fair value
Financial assets		_			
Cash and cash equivalents	Level 2	186,602	186,602	199,902	199,902
Mandatory reserve deposits with NBG	Level 2	204,717	204,717	215,459	215,459
Due from other banks	Level 2	15,164	15,164	31,978	31,978
Financial Assets at fair value through profit or loss	Level 2	1,306	1,306	-	-
Investments in debt securities	Level 2	41,690	41,899	51,465	53,616
Loans and advances to customers	Level 3	1,329,729	1,317,326	1,354,923	1,338,729
Other financial assets	Level 3	1,948	1,948	1,657	1,657
Total financial assets		1,781,156	1,768,962	1,855,384	1,841,341

in '000 GEL		202	1	202	20
	_	Carrying		Carrying	_
	Level	Value	Fair value	value	Fair value
Financial liabilities	_		_		
Due to other banks	Level 2	1,103	1,103	55,717	55,717
Customer accounts					
Current accounts	Level 2	280,200	280,200	300,628	300,628
Savings accounts	Level 2	370,631	370,631	354,934	354,934
Term accounts	Level 3	359,121	356,914	321,616	329,389
Other liabilities to	Level 2	1,777	1,777	225	225
customers	Level 2	1,///	1,///	223	223
Financial liabilities at fair	Level 2	100	100	3,415	3,415
value	Ecvel 2	100	100	5,415	3,413
Other borrowed funds	Level 3	514,936	520,096	582,858	592,718
Other financial liabilities	Level 3	6,964	6,964	1,003	1,003
Subordinated debt	Level 3	25,400	25,973	53,753	53,753
Total financial liabilities		1,560,232	1,563,758	1,674,149	1,691,782

The estimates of fair value are intended to approximate the price that would be received to sell an asset or paid to transfer a liability in an orderly transaction between market participants at the measurement date. However, given the uncertainties and the use of subjective judgment, the fair value should not be interpreted as being realisable in an immediate sale of the assets or transfer of liabilities.

The Group has determined fair values using valuation techniques. The objective of valuation techniques is to arrive at a fair value determination that reflects the price that would be received to sell the asset or paid to transfer the liability in an orderly transaction between market participants at the measurement date. The valuation technique used is the discounted cash flow model.

The fair value of floating rate instruments that are not quoted in an active market was estimated to be equal to their carrying amount. The fair value of unquoted fixed interest rate instruments was estimated based on estimated future cash flows expected to be received discounted at current interest rates for new instruments with similar credit risk and remaining maturity. In case observable market rates are not available to determine the fair value of financial liabilities measured at amortized cost, rates from Parent's treasury are used as an input for a discounted cash flow model. The Parent's Treasury rates are determined considering the cost of capital depending on currencies and maturities plus a risk margin that depends on an internal risk rating for each institution. These internal rates are regularly compared to those applied for third party transactions.

Where available, the fair value of loans and advances is based on observable market transactions. Where observable market transactions are not available, fair value is estimated using the Group's own fair value model, such as the discounted cash flow technique. Input using the valuation technique includes expected lifetime credit losses, interest rates and prepayment rates. The fair value of deposits from banks and customers is estimated using discounted cash flow techniques, applying the rates that are offered for deposits of similar maturities and terms. The fair value of deposits payable on demand is the amount payable at the reporting date.

30. CONTINGENT LIABILITIES AND COMMITMENTS

The Group/Bank has outstanding commitments to extend credit. These commitments take the form of approved loans limits and overdraft facilities. The Group/Bank provides financial guarantees and letters of credit to guarantee the performance of customers to third parties. These agreements have fixed limits and generally extend for a period of up to five years.

The Group/Bank applies the same credit risk management policies and procedures when granting credit commitments, financial guarantees and letters of credit as it does for granting loans and advances to customers.

in '000 GEL

As at 31 December	2021	2020
Financial guarantees and stand-by letters of credit	14,288	21,245
Performance guarantees	59,969	52,842
Commitments to extend credit:		
- Original term to maturity of one year or less	101,907	86,822
- Original term to maturity of more than one year	2,250	930
Total	178,414	161,839

As at 31 December 2021 the Group/Bank allocates commitments to extend credit, financial guarantees and stand-by letters of credit in Stage 1 and 2 (major part of this exposures are in stage 1) for the purposes of identifying expected credit loss under IFRS 9 (1 January 2020: Stage 1 and 2). The Group/Bank calculates provision of performance guarantees according to IAS 37. Management estimates that ECL is immaterial at reporting dates. The table discloses the nominal principal amounts of contingent liabilities, commitments and guarantees, i.e. the amounts at risk, should contracts be fully drawn upon and clients default. The management believes that a significant portion of guarantees and commitments will expire without being drawn upon; therefore the total of the contractual amounts is not representative of future liquidity requirements.

Tax legislation

The taxation system in Georgia is relatively new and is characterised by frequent changes in legislation, official pronouncements and court decisions, which are sometimes unclear, contradictory and subject to varying interpretation. In the event of a breach of tax legislation, no liabilities for additional taxes, fines or penalties may be imposed by the tax authorities after three years have passed since the end of the year in which the breach occurred.

These circumstances may create tax risks in Georgia that are more significant than in other countries. Management believes that it has provided adequately for tax liabilities based on its interpretations of applicable Georgian tax legislation, official pronouncements and court decisions. However, the interpretations of the relevant authorities could differ and the effect on these financial statements, if the authorities were successful in enforcing their interpretations, could be significant.

Litigation

In the ordinary course of business, the Group/Bank is subject to legal actions and complaints. Management believes that the ultimate liability, if any, arising from such actions or complaints will not have a material adverse effect on the financial condition or the results of future operations of the Group/Bank.

31. RELATED PARTY TRANSACTIONS

The Group and Bank's immediate parent company is ProCredit Holding AG & Co. KGaA, which produces publicly available financial statements.

Parties are generally considered to be related if the parties are under common control, or one party has the ability to control the other party or can exercise significant influence over the other party in making financial or operational decisions. In considering each possible related party relationship, attention is directed to the substance of the relationship, not merely the legal form. The key management personnel include the executive directors of the Group and Bank and their close family members.

The Group and Bank had the following balances outstanding as at 31 December 2021 and 2020 with related parties:

in '000 GEL	Contractual interest	2021	2020
As at 31 December	rate, p.a.	2021	2020
Assets			
Due from banks and cash			
- Entities under common control	(0.75%) to 0.05 %	116,087	140,451
Loans and advance to customers			
- Key management	5%-12 %	464	17
Due to banks			_
- Entities under common control		1,103	55,717
Customer accounts			
- Key management	0.0%-4.5%	178	99
Other borrowed funds			
- Parent	2.78%-2.84%	69,831	81,608
- entities under common control	2.28%-3.2%	77,666	95,857
Subordinated debt			
- Parent	5.9%-7.9%	25,400	53,753

Included in the profit or loss for the year ended 31 December 2021 and 2020 are the following amounts which arose due to transactions with related parties:

in '000 GEL	2021	2020
Interest expense		_
- Parent	5,571	6,334
- entities under common control	2,695	2,190
- key management	3	2
Fees and commission expenses - Parent	4,339	4,288
- entities under common control	2,046	2,152
Other operating income		
- Parent	-	-
Personnel expenses		
- Key management	767	706
Other administrative expenses		
- Parent	3,603	3,035
- entities under common control	4,740	3,328

The transactions leading to the above balances were made in the ordinary course of business and on substantially the same terms as for comparable transactions with entities or persons of a similar standing or, where applicable, with other employees. The transactions did not involve more than the normal risk of payment defaults nor did they comprise other unfavorable features.

The Bank had the following balances outstanding as at 31 December 2021 and 2020 with it subsidiary:

in '000 GEL	2021	2020
As at 31 December	2021	2020
Assets		
Investment in Subsidiaries		
- Subsidiary	6,100	6,100
Liability		
Customer accounts		
- Subsidiary	6,326	5,582

32. EVENTS AFTER THE END OF THE REPORTING PERIOD

Interest Rate Benchmark Reform

It is officially announced that LIBOR (London Interbank Offered Rate) will step by step be phased out as a reference rate across the global financial markets. The Financial Conduct Authority of the United Kingdom announced the dates after which representative LIBOR rates are no longer available:

- Dec. 31, 2021, for all pound sterling, euro, Swiss franc, and Japanese yen settings, and the one-week and two-month U.S. dollar settings; and
- June 30, 2023, for all other USD settings (including the most commonly used three-month and six-month settings).

The Group has currently assets and liabilities that are linked to three-month or six-month LIBOR rate. The Group is planning to offer USD loan products linked to variable rate in the future as well. The transition process from LIBOR to a new rate has already started. In regards to newly issued loans, the Group is planning to move to Term SOFR published by the Chicago Mercantile Exchange (CME Group). Term SOFR is forward-looking, calculated and published on each business day for a range of tenors including one, three, six, and 12 months. Therefore, borrowers and lenders will know the applicable interest rate well in advance of the interest payment date, much like LIBOR. From the perspective of the Group, it means that no major technical development will be needed for this transition. The Group has already implemented software adjustments necessary to use the new reference rate and also updated legal terms of the agreements with clients consequently. Currently the implementation of the new rate is in a testing process, so that no loans linked to the new reference rate have been issued yet. Initially the Group is planning to use only 1 month and 3-month Term SOFR rates. Agreements of existing loans have the legal clause of the transition to the new rate in case of the market disruption or unavailability of the indicated reference rate and the amendments will be performed in line with that clause gradually before June 2023.

According to the publication of IFC form Feb 8, 2022, Term SOFR is assumed to become the preferred SOFR benchmark for USD-based global commercial lending, including in emerging markets. Same is expected to happen on the Georgian Market as well. The Group doesn't have any client funds that are linked to the variable rate, consequently, in this respect no effect in regards of ceasing the publication of LIBOR is expected. In regards of Long-Term funding, the Group has only thee loans denominated in USD and linked to the LIBOR rate. The amount of the liability to be payable after June 2023 is immaterial. The discussion with the IFI-s regarding the amendment of those loan agreements is in process.

Russia-Ukraine War

At the end of February 2022, The Russian military launched a full-scale invasion of Ukraine, which is ongoing as of the date of the issue of the financial statements. The Russian Federation's invasion of Ukraine and the subsequent global response to those military actions may have a financial effects on many entities. These include entities with physical operations in Ukraine, Russia and Belarus, as well as indirect interests (e.g. suppliers and customers, investments and lenders). Sanctions placed on the Russian government, Russian entities and Russian individuals by many jurisdictions may also affect entities, such as a loss of access to financial resources and trade, as well as the consequential effects of sanctions on worldwide prices (e.g. oil, natural gas and other petroleum products).

The Group and Bank does not have a complication of functionality and going operations without interruption. Due to the very dynamic overall situation in Ukraine, the impact of this non-adjusting event on the group and Bank cannot be estimated precisely at the present time. As at 31 December 2021 and the date of these financial statements, the Group and Bank has no significant operations and balances with the companies/individuals effected by the war. The bank with prudent actions maintains solid financial position.

The Group's and Bank's loan portfolio with the dependency on Russia, Ukraine and Belarus is EUR 30.7 mln, 45 client, 8% of total LP. Out of which very high dependency on Russian economy-EUR 18.8 mln, 32 clients, 4.9% of total LP. High dependency —EUR 11.8 mln, 13 clients, 3.1% of total LP. Based on the above analytics of the company dependency on Russian, Ukrainian and Belarusian Economy, does not have such an impact as to pose a threat on Group's and Bank's going concern.

Change in Board of Directors of the Bank

From March 2022 the Bank has new director Marita Sheshaberidze and from April 2022 director Grigol Saliashvili has resigned.

PROCREDIT BANK GROUP

CONSOLIDATED AND SEPARATE MANAGEMENT REPORT

31 December 2021

CONTENTS:

ProCredit Bank Georgia

- 1. Mission Statement
- 2. Who we are:
 - ProCredit today
 - 2021 Highlights
- 3. Business ethic
- 4. International Ratings

Strategy & Performance

- 1. Macroeconomic Development
- 2. Key Figures
- 3. Key Business segments
- 4. Corporate Governance

Risk Management

- 1. Risk Strategy
- 2. Management of Individual Risk

Environmental Management

Our approach to staff

ProCredit Bank Georgia

Mission statement

ProCredit Bank is a development-oriented commercial bank. We offer excellent customer service to small and medium enterprises and to private individuals who have the capacity to save and prefer to do their banking through electronic channels. In our operations, we adhere to a number of core principles: we value transparency in our communication with customers, we do not promote consumer lending, we strive to minimize our ecological footprint, and we provide services that are based both on an understanding of each client's situation and on sound financial analysis.

The direction of our main activities is focusing on small and medium-sized enterprises, as we are convinced that these businesses create jobs and make a vital contribution to the economies in which they operate. By offering simple and accessible deposit facilities and online banking services and by investing in financial education, we aim to promote a culture of savings and financial responsibility.

Our shareholders expect a sustainable return on investment over the long term, rather than being focused on short-term profit maximization. We invest extensively in the training and development of our staff in order to create an open and efficient working atmosphere and to provide a friendly and competent service for our clients.

Who we are: ProCredit today

An international development-oriented group of banks

ProCredit Bank Georgia is part of the international ProCredit group of banks, which operates mainly in Eastern and South-eastern Europe in countries with transition economies as well as in Germany. ProCredit Holding AG & Co. KGaA, based in Frankfurt am Main, Germany, is the parent company of the development-oriented ProCredit group, which consists of commercial banks for small and medium enterprises (SMEs) and private individuals who appreciate modern banking services, who have the capacity to save and who are willing to do their banking through electronic channels. ProCredit Holding's shares are traded on the Prime Standard segment of the Frankfurt Stock Exchange.

During many years of operation in the banking sector, the group has undergone several stages of development, most of which was entailed by strategic changes. The group's core target segments are SMEs with good development prospects. To this business sector, ProCredit banks provide a comprehensive range of banking services following the "Hausbank" principle.

The ProCredit group is serious about its responsibility to offer banking services in all of the countries where it operates; this includes compliance with social, ethical and environmental standards. The operational setup as an international group of banks allows ProCredit customers to take advantage of the transparent and favourable conditions for the most popular banking services.

ProCredit Bank Georgia

ProCredit Bank Georgia has been operating in the Georgian banking sector since 1999. The basic purpose of the bank's activities is to finance small and medium-sized businesses that have long-term development plan. Alongside the business lending, ProCredit Bank also focuses on serving private individuals who appreciate modern banking services.

An important part of the Bank's social responsibility is to care for the environment. To this end, the bank has implemented an environmental management system and uses ecoproducts and, as a result, ProCredit is the first bank in Georgia to obtain ISO 14001 certification.

The Bank's head office is located in Tbilisi, which is the first green office building in Georgia that has been ceritified as energy efficient by EDGE international certification. ProCredit is the only bank in the country to operate its own solar power plant, as well as a rainwater system.

The Bank serves its clients through 4 branches, 1 service points and 7 Self-service areas in Tbilisi, Kutaisi, Batumi and Zugdidi.

ProCredit Bank has one wholly-owned subsidiary, ProCredit Properties LLC, which was formed as a limited liability company under Georgian law on 23 July 2007 with the principal activity of holding and managing movable and immovable properties acquired through auctions resulting from defaults of the Bank's customers. The assets of ProCredit Properties LLC take a share of 0.65% of total assets of ProCredit Bank Georgia.

2021 Highlights

Fitch rating: BB+

Net Profit		
₾ 41,444 mln		
YoY growth	44%	

ROAE	
16.2%	
YoY growth	29%

NIM	
3.9%	
YoY growth	17%

Cost-Income ratio		
45.9%		
YoY reduction	-9%	

NPL rati	0	
2.4%		
YoY reduction	-25%	

Total CAR		
18.2%		
Min	15.8%	
requirement	15.8%	

Business ethic

Part of the overall mission of the ProCredit group is to set standards in the financial sectors in which the group operates. We want to make a difference in terms of not only the target groups we serve and the quality of the financial services we provide but also concerning business ethics. Our strong corporate values play a key role in this respect. Five essential principles guide the operations of the ProCredit institutions:

Transparency: We provide transparent information to our customers, the public and our employees. For example, we ensure that customers fully understand the terms of the contracts, they conclude with us, and we engage in financial education to raise public awareness of the dangers of nontransparent financial offers.

A culture of open communication: We are open, fair and constructive in our communication with each other, and deal with conflicts at work professionally, working together to find solutions.

Social responsibility and tolerance: We offer our clients sound, well-founded advice. Before offering loans to our clients, we assess their economic and financial situation, their business potential and their repayment capacity. On this basis, we help them to choose appropriate loan options from which they can genuinely benefit and to avoid becoming over indebted. Promoting a savings culture is another important part of our mission, as we believe that private savings play an especially crucial role in societies with relatively low levels of publicly funded social welfare provision.

Moreover, we are committed to treating all customers and employees with fairness and respect, regardless of their origin, colour, language, gender or religious or political beliefs.

High professional standards: Our employees take personal responsibility for the quality of their work and always strive to grow as professionals.

A high degree of personal integrity and commitment: Complete honesty is required of all employees in the ProCredit group at all times, and any breaches of this principle are dealt with swiftly and rigorously.

These five values represent the backbone of our corporate culture and are discussed and actively applied in our day-to-day operations.

International Ratings

On 12 August 2021, international credit rating agency FITCH RATINGS has affirmed the rating of ProCredit Bank Georgia "BB+" and has revised and upgraded the Bank outlook from negative to stable. ProCredit Bank continues to maintain the highest possible rating in Georgia and is even one step higher than the country's sovereign rating. This indicates that the Bank's assets have historically demonstrated their high quality, that the Bank has excellent corporate governance and strong risk management.

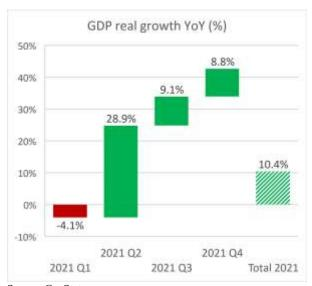
ProCredit Bank's ratings:		
Long-term foreign and local currency IDRs, Outlook Negative	BB+	Affirmed
Short-term foreign and local currency IDRs	В	Affirmed
Viability Rating	bb-	Affirmed
Support Rating	3	Affirmed

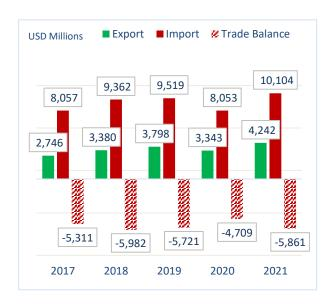
Strategy and Performance

Macroeconomic environment

General overview

After the pandemic-induced recession, the economy has started to recover in 2021. Since the beginning of the second quarter of 2021, restrictions directed at preventing the spread of the pandemic have gradually been eased, significantly changing the economic picture. One reason for the high level of economic growth is obviously the base effect, as severe restrictions were initially imposed in the second quarter of 2020, leading to a significant economic downturn in that period. However, it should be noted that the volume of GDP in 2021 actually exceeded the level of the same period in 2019. Other reasons for the high growth include the activation of pent-up demand accumulated over the months of pandemic-related restrictions, alongside increase of consumption and turism sector was the main driver of economic growth.



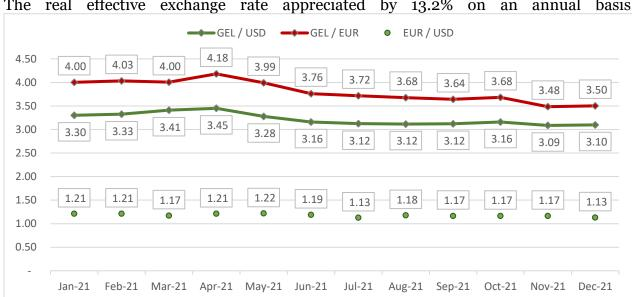


Source: GeoStat

Pandemic-induced supply-side disruptions, rising commodity prices on international markets and elevated costs of global shipping have caused inflation to rise worldwide. The transmission of global inflationary factors to the local market has led to high headline inflation in Georgia. Meanwhile, inflation expectations have also increased. In order to curb inflation expectations, the NBG has maintained a tightened monetary policy stance.



Source: GeoStat



The real effective exchange rate appreciated by 13.2% on an annual basis.

Source: NBG statistics

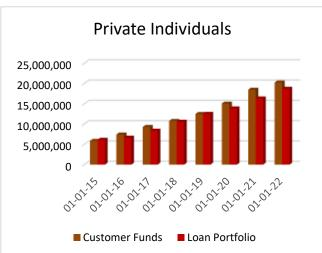
Financial sector

In terms of lending, in 2021 the increase of the business segment was around 11%, followed by household's loan portfolio growth - 15%. Partially here is reflected the effect of revaluation of GEL, as dollarization is still high. The growth of business loans was primarily driven by an increase in loans issued to the agriculture, trade, transport and communications sectors.

On 31 December 2021, the whole credit portfolio of the banking system reached GEL 42.2 bln and its annual increase comprised 13%.

During 2021, the deposits increased by GEL 2.4 bln (7%), and as of December it comprised GEL 37.9 bln. According to the depository structure, an increase of deposits of individuals and legal entities comprised 10% and 4% respectively.





Source: NBG statistics

Key Figures

Consolidated Statement of Financial Position (in '000 GEL)	31.12.2021	31.12.2020
Cash and balances with the NBG	186,602	199,902
Mandatory reserve deposits with NBG	204,717	215,459
Loans and advances to customers	1,360,523	1,392,712
Allowance for losses on loans and advances to customers	(30,794)	(37,789)
Assets other than listed above	118,298	153,074
Total assets	1,839,347	1,923,358
Customer accounts	1,011,729	977,404
Other borrowed funds	514,936	582,858
Total liabilities	1,570,506	1,680,269
Total equity	268,841	243,089
Key Performance Indicators		
Return on average equity (ROAE)	16.2%	12.6%
Return on average asset (ROAA)	2.2%	1.7%
Net interest margin	3.9%	3.3%

Consolidated Statement of Profit or Loss (in '000 GEL)		
Interest income calculated using effective interest rate method	111,717	94,796
Total interest expenses	(39,007)	(37,948)
Net interest income	72,710	56,848
Reversal of impairment losses on loans	3,853	(4,868)
Gains less losses from trading in foreign currency and Foreign exchange translation	10,801	9,515
Other net operating income	2,138	3,966
Personnel and administrative expenses	(39,302)	(35,664)
Profit and total comprehensive income for the year	41,445	28,735
Additional indicators		
Cost-income ratio	45.9%	50.7%
Cost of Credit Risk	-0.28%	0.4%
(Basel III)Tier I capital adequacy ratio/requirement	15.65% /	12.45% /
from NBG	11.83%	7.30%
(Basel III)Total capital adequacy ratio/requirement	18.20% /	16.51%/11.05
from NBG	15.82%	%

ROAE – In 2021, the Bank managed to increase resilient profitability from 12.6% to 16.2%, driven by the increase in net interest income and effective cost management.

Operating income- In 2021, the YoY increase in operating income with 36,7%, is the result of two main drivers – one was increase in NIM followed by stable figures in administration costs and second was decrease of costs on allowances for loans and advances to customers, as reflection of the increased economic activities after eased restrictions related to COVID 19. It should be emphasised that the Bank has not fully used the special reserve created last year according to NBG order, this indicates the high quality of our loan portfolio.

Operating expenses –In 2021, the slight increase on YoY was caused by higher investments in IT development, in order to optimize processes in the long term.

Gains less losses from trading in foreign currency and Foreign exchange translation –In 2021, income from trading in foreign currency is increased by 14%. The Bank aims to reduce currency swaps with PCBG, halfening the volume of swaps in 2021, in order to avoid FX fluctuation effects on P&L.

Net interest margin- In 2021 NIM is increased by 0.6% pp compared to 2020. Both items - interest income and interest expenses have been increased, but more significant is income side, on which notable effect had increase of GEL Loan portfolio share in total loans, as increase of wairs in GEL, inline with tightened monetary policy.

Minimum capital requirements- The Bank's capital adequacy ratios have remained robust and comfortably above the minimum regulatory requirements. From the beginning of 2020, the National Bank of Georgia took emergency measures and temporarily released some of buffers for minimum capital requirements due to COVID-19 pandemics outbreak. Considering more stable situation in 2021 in this regard, PCB Georgia restored conservation buffer from 0% to 2.5% and Currency Induced Credit Risk (CICR) buffer coefficient from 25% to 75% from October 2021. Even with the recovered buffers, the bank was in compliance with the regulatory requirements. It clearly indicates the financial stability of the bank, which recovered from the stress of financial sector.

Key Business segments

Business Clients

The target client group of PCB Georgia reflects the Bank's commitment to contribute actively to economic development. We see ourselves as the "Hausbank" for our clients and attach importance to building long-term relationships with them.

Our business clients are generally characterized by a clear ownership structure, a sustainable business model and a vision of sound and long-term management. We particularly focus on local manufacturing and on innovative, forward-looking companies with the greatest capacity for growth which is expected to result in job creation accordingly having a positive impact on the country's economic and social background.

In addition, as a rule, our business clients need more diversified bank services than only crediting. ProCredit Bank, Georgia is interested to be in partnership with clients in every kind of banking relationship, like usage of current or deposit accounts, transfers, credit relationships, etc.

The Bank views itself as a trustful and professional provider of financial services giving long-term support to sound SMEs, and thus contributing to creating jobs, enhancing capacity for innovation, raising ecological awareness and assuming greater social responsibility.

Our purpose is, through professional business client advisors, to develop stable and long-term banking relationships between the Bank and its business clients. Accordingly consultation or offers made by the bank are based on the profound analysis of the business and meet the clients' needs. Rendering banking services effectively and with responsibility is the most important principle of the Bank.

We target clients that value a transparent, broad-based banking relationship and that seek to work with a bank providing professional, friendly service. As a reliable banking partner, we help clients build their business with well-structured credit facilities. By monitoring their debt capacity and usage of funds, we reduce the risk of being overindebted and support sustainable business expansion and job creation. Therefore, we pride ourselves on having markedly better loan portfolio quality than the banking system. During the year 2021, the total loan portfolio of PCB Georgia decreased by 2.2% (reason of decrease is changes in FX rates as FX adjusted growth was 5.6%) and amounted to the loan portfolio of GEL 1.36 bln. For several years ProCredit Bank Georgia had been gradually exiting from the segment of very small businesses and this process was finalized at the end of 2016. Consequently, the increased average amount of disbursed loan is explained by more focus on small and medium enterprises and financing their business needs.

The main target group of PCB Georgia is SME business customers. The total business Loan Portfolio reached GEL 1.26 bln.

Also, the total deposit portfolio grew by 3.6% (FX adjusted growth - 10.5%) and comprises of GEL 1.01 bln, out of which deposits for business and institutional clients was GEL 494 mln.

The quality of our Loan Portfolio has always been remarkably good, the PAR>30 indicator in 2021 was 1.19% of the gross loan portfolio. This once again indicates the value of sound financial analysis and the importance of working with those SME companies, which are focused on business development and appreciate long-term, reliable partnership with PCB Georgia.

The solid business results of the year 2021 underline the fact that despite economic difficulties due to the pandemic, the Bank managed to keep stable development. The goal of ProCredit Bank is to provide continues financial services to its partners, regardless of fluctuating economic circumstances.

Private Clients

The Bank cooperates with private individuals, who appreciate modern banking services, who have the willingness to save and prefer to do their banking through the modern electronic channels independently. Our target group comprises of such clients who are the shareholders of our business clients, self-employed private individuals and regular income receivers. The Bank promotes a Direct Banking concept, providing a modern digital services based on a responsible approach with a necessary human touch.

Private clients benefit from a strong international and local experience of a developmentoriented group. Our services offered to private clients combine modern technologies, proactive approach towards day to day banking transactions and a responsible attitude to granting credit facilities. The Bank strives to achieve a positive impact through partnership with its private clients via large range of facilities, fair interest rates for loan products and stable environment for their savings, with highly transparent approach. Hence, the bank has built a long-term and stable relationship with its private clients, who account for approximately 50.3% of the deposit base. This partnership is one of the core elements of a business strategy.

ProCredit Bank pursues a Direct Banking strategy for private clients, a completely different experience that provides a full range of banking services through electronic channels. By investing in developing modern technologies, the bank gives the opportunity to its clients to complete day to day transactions independently via remote channels. Simple services, a flat fee, easy access to banking services via online platforms and to multifunctional 24/7 self-service zones are advantages that customers can benefit from. A diversity of remote channels allows the clients to carry out nearly 99% of banking operations independently, whenever and wherever they like.

Our bank does not only provide the stable and safe environment for the individuals who would like to save, but offer the loan products to finance their long-term investments, such as housing and investment loans for renovation of their homes and improving their living standards. Additionally, the bank promotes and is eager to finance environmentally-friendly investments such as purchasing electric vehicles or installing rooftop solar panels.

Hence, establishing a long-term cooperation, which is based on trust and impeccable services that our clients experience with us, is a guarantee of success and a core pillar of our retail business strategy.

Corporate Governance

The rights, tasks and responsibilities of the management authorities of ProCredit Bank are stipulated in the charter, final amendments to which are approved by the General Meeting of Shareholders on November 12, 2021.

Shareholder structure

ProCredit Holding AG & Co. KGaA owns 100% of ProCredit Bank's shares.

ProCredit Holding AG & Co. KGaA, the parent company of the ProCredit group, has the legal form of a partnership limited by shares. ProCredit Holding is managed by the members of the Management Board of ProCredit General Partner AG. The Management Board of the general partner is responsible for managing ProCredit Holding under the requirements established by law, the Articles of Association and the internal rules of procedure for ProCredit General Partner AG, as defined by its Supervisory Board.

The General Meeting of Shareholders is the highest authority in decision-making. The rights, tasks and responsibilities of the management authorities are stipulated in the charter of the Bank, final amendments to which are approved at the Shareholders' Meeting on November 12, 2021.

The shareholders of the Bank carry out their execution rights and decision-making on the General Meeting of Shareholders. The General Meeting of Shareholders reviews and discusses reports about the Bank activities provided by the Supervisory Board of the Bank, approves the audited annual financial statements of the Bank, makes decisions regarding profit distribution, provisioning, change of the capital and selling of assets.

Below, there is the list of shareholders owning more than 5% of ProCredit Holding's, and consequently, the Bank's shares:

	List of shareholders owning 1% and more of issues capital,indicating shar	es
1	ProCredit Holding AG & Co. KGaA	100%
	List of bank beneficiaries indicating names of direct or indirect holders of of shares	5% or more
1	Zeitinger Invest GmbH	17.0%
2	KfW - Kreditanstalt für Wiederaufbau	13.2%
3	DOEN Paticipaties BV	12.5%
4	IFC - International Finance Corporation	10.0%
5	TIAA-Teachers Insurance and Annuity Association	8.6%
6	Other	38.7%

Supervisory Board of the Bank

The Supervisory Board, whose members are appointed by the General Meeting of Shareholders (at least two of which shall be independent members), supervises the Bank's business activities. Members of the Supervisory Board may not be at the same time the Bank's employees.

Based on 3/4 of present votes, the Supervisory Board defines the Bank's business strategy, approves policy guidelines, approves the annual business plan (including the annual operating budget) presented by the Board of Directors of the Bank, discusses and approves the business operations report presented by the Board of Directors during the financial year and prepares the Bank's annual report for submitting to the General Meeting of Shareholders.

Based on its discretion, the Supervisory Board appoints and releases the members of the Board of Directors of the Bank at any time. The Supervisory Board appoints and dismisses the members of the Audit Committee.

The Supervisory Board makes decisions on sources for the refinancing of the Bank, issuance of bonds, loans from international financial institutions. The Supervisory Board delegates the relevant decisions regarding the borrowings to the Board of Directors of the Bank.

The Supervisory Board approves the policy on conflict of interests and changes in the policy. The Supervisory Board approves any transaction, which is permitted by the Georgian legislation, between the Bank and its related parties.

The composition of the Supervisory Board as of December 2021 was as follows:

- 1. Marcel Zeitinger (Chairperson)
- 2. Gian Marco Felice
- 3. Sandrine Massiani
- 4. Nino Dadunashvili (independent member)
- 5. Teona Makalatia (independent member)
- 6. Rainer Peter Ottenstein (independent member)

The Supervisory Board meetings are held at least once a quarter. At the Supervisory Board meeting, the quorum is composed of at least two-thirds of the Supervisory Board members. Decisions on the Supervisory Board meetings are considered by a simple majority of votes present.

Board of Directors of the Bank

The Board of Directors of the Bank leads and performs activities related to the daily functioning of the Bank following the business strategy defined by the Supervisory Board. The members of the Board of Directors are appointed and dismissed by the Supervisory Board.

The Board of Directors of the Bank is represented by 3 (three) Directors. The number of directors must be at least three in accordance with the Statutes of the Bank. The Board of Directors shall make decisions by a simple majority of votes present. The Board of Directors shall be appointed for a maximum period of four years with the right to reappointment.

The composition of the Board of Directors as of December 2021 was as follows:

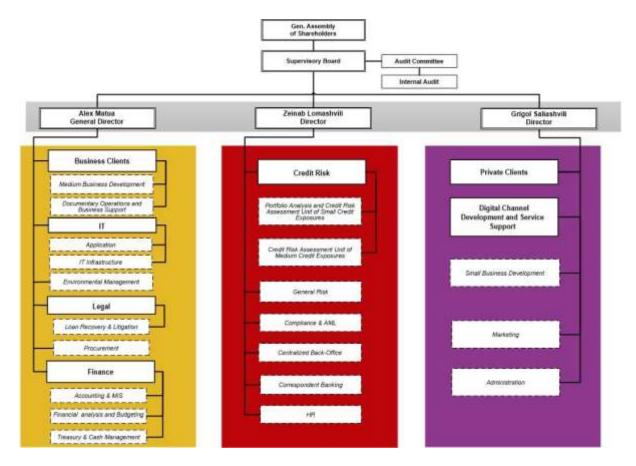
- 1. Alex Matua (General Director)
- 2. Zeinab Lomashvili (Director)
- 3. Grigol Saliashvili (Director)

From March 2022 the Bank has new director Marita Sheshaberidze and from April 2022 director Grigol Saliashvili has resigned.

As stipulated by law, members of the Board of Directors meet all required criteria set forth under banking regulations and are approved by the National Bank of Georgia. The members of the Board of Directors have years of experience working in various departments within the Bank. Each director has completed a full course at ProCredit Management Academy (Furth, Germany).

Where permitted by the law, certain tasks, within the scope of the respective competence, may be delegated to the Bank employees. The Bank operates a system of responsibility delegation, which is regularly monitored through the committees operating in the Bank. At least 2 members of the Board of Directors are present at the committees. Attendance of the member of the Board of Directors which is responsible for the specific field is obligatory.

Members of the Board of Directors of the Bank are responsible for the specific areas based on their education and professional experience:



Risk Management

Risk strategy

An informed and transparent approach to risk management is a central component of Procredit's socially responsible business model. This is also reflected in our risk culture, resulting in decision-making processes that are well-balanced from a risk point of view. The Code of Conduct, which is binding for all staff, plays a key role in this respect as it describes these principles.

In accordance with our simple, transparent and sustainable business strategy, we have a conservative risk strategy. By following a consistent group-wide approach to managing risks, the aim is to ensure that the liquidity and capital adequacy of the Bank is and it continues to be appropriate at all times no matter if external conditions are volatile, as well as to achieve steady business results. The overall risk profile of the Bank is adequate and stable. This is based on an overall assessment of the individual risks as presented in the report.

The Bank's business, risk and IT strategy are updated annually. While the business strategy lists the objectives of the Bank for all material business activities and regions of operation and presents the measures to be taken to achieve them, the Bank risk strategy addresses the material risks arising from the implementation of the business strategy and defines the objectives and measures of risk management. The risk strategy is broken down into strategies for all material risks in the Bank. Both the risk strategy and business strategy of the Group are approved by the Management of ProCredit Holding following discussions with the Supervisory Board. The Bank's strategy documents are based on the Group's strategies and are approved by the Management Board.

The principles of our business activity, as listed below, provide the foundation for our risk management. The consistent application of these principles significantly reduces the risks to which the Bank is exposed.

Focus on core business

ProCredit Bank Georgia, in line with other ProCredit institutions, focuses on the provision of financial services to small and medium businesses as well as to private clients. Accordingly, income is generated primarily in the form of interest income on customer loans and fee income from account operations and payments. All of the Bank's other operations are performed mainly in support of the core business. ProCredit assumes mainly credit risk, currency risk, interest rate risk, liquidity risk and operational risk in the course of its day-to-day operations. At the same time, ProCredit avoids or strictly limits all other risks involved in banking operations.

A high degree of transparency, simplicity and diversification

ProCredit focus on small and medium-sized business entails a very high degree of diversification in both customer loans and customer deposits. In terms of client groups, this diversification spans economic sectors, client groups (SMEs and Private clients) and income groups. The diversification of the loan portfolio is a central pillar of the Bank's credit risk management policy. A further characteristic of our approach is that we seek to provide our clients with simple, easily understandable services. This leads to a high degree of transparency not only for the respective client but also from a risk management point of view. Both the high degree of diversification and our simple, transparent services and processes result in a significant reduction of the Bank's risk profile.

Careful staff selection and intensive training

Responsible banking is characterized by long-term relationships not only with clients but also with the staff. This is why we select our staff very carefully and have made significant investments in training our employees for many reasons. Our intensive training not only efforts to produce a high level of professional competence but, also and above all, trainings promote an open and transparent communication culture. From a risk perspective, well-trained employees who are accustomed to voicing their opinions openly, are an important factor for managing and reducing risk, specifically operational risk and fraud risk.

Organization of the risk management function

Risk management at ProCredit Bank is the overall responsibility of the Management of the Bank, which regularly analyses the risk profile of the Bank and decides on appropriate measures.

The Management of ProCredit Bank is supported by various committees.

- The Credit Risk Management Committees monitor the credit risk profile of the Bank. This includes the monitoring of individual risk positions, limit compliance, and the internal and regulatory requirements regarding credit risk.
- **The Risk Committee**, established at the Supervisory Board of the Bank in 2019 is responsible for submitting the relevant recommendations and suggestions to the Supervisory Board of the Bank in connection with the current and future risk appetite of the Bank.
- The General Risk Management Committee monitors the overall risk profile of the Bank, limit compliance and internal and regulatory capital adequacy. The Committee defines the risk tolerance limits within the limits set by the group-wide risk management framework and the National Bank of Georgia. It supports and advises the Management in connection with market risks, operational risks, including fraud prevention, information and IT security risks.

- The Asset and Liability Committee (ALCO) is responsible for monitoring the liquidity reserve and liquidity management of the Bank, for setting interest rates on loans and deposits, coordinating measures aimed at securing funding for ProCredit Bank and reporting on material developments in financial markets.
- Compliance and AML Committee supports and advises the Management in connection with the ongoing monitoring of the Bank's risk profile regarding money laundering and compliance, as well as in the adoption of suitable measures to prevent AML risks. The Committee is a forum for evaluating compliance risks, discussing the impact of changes in legal regulations and prioritizing identified compliance risks.
- **The Audit Committee** supports and advises the Management in the approval of annual internal audit plans and in monitoring the timely implementation of measures to resolve the findings of internal and external auditors. Moreover, this body aims to achieve ongoing improvement in the Internal Audit Policy.
- The HR Committee is responsible for the approval of the annual staffing and training plan, analyzing the development of the staff structure, staff turnover and the recruitment process, monitoring the staff assessment process and taking the appropriate action based on the results, annually reviewing the salaries and deciding on changes, approving staff transfers, changes of position, promotions, calls to attention, warning letters and periodically reviewing the bank's remuneration practice.
- The Eco Committee supports and advises the Management in connection with environmental impact resulted from lending activity, positioning of the Bank as an environmentally responsible organization and strengthening its reputation, increasing the level of the Bank energy efficiency and encouraging rational use of natural resources, hereby reduction of costs, mitigation of risks resulted from negative environmental impact, raising awareness and the level of knowledge about environmental and energy efficiency topics among the Bank staff and clients.

The Bank has an effective compliance management system which is supported by our Code of Conduct and our approach to staff selection and training. Compliance with the Code of Conduct is compulsory for all staff members. The compliance and risk management functions that bear responsibility for adhering to national banking regulations report regularly and on an ad-hoc basis to the Management of the Bank and the Group's responsible departments. Any conduct, which is inconsistent with the established rules, can be reported anonymously to an e-mail address established for the Bank.

Internal Audit is an independent functional area within the Bank that functionally reports to the Supervisory Board of the Bank via an Audit Committee, which is subordinate to and appointed by the Supervisory Board. It provides support in determining what constitutes appropriate risk management and an appropriate internal control system within the Bank. Once per year, the internal audit department of the ProCredit Bank carries out a risk assessment of Bank's activities to arrive at a risk-based annual audit plan.

The Group Audit team monitors the quality of the audits conducted in ProCredit Bank and provides technical assistance.

Under the banking legislation, the Bank undergoes an external audit on an annual basis. The selection of an external auditor is performed through the tender procedure. Based on the recommendations prepared by the Tender Committee, the Supervisory Board takes the final decision on appointing an external auditor.

The external audit process is always performed by experienced audit firms that are eligible and have rights to perform audit for financial institutions according to the Georgian law. However, in order to maintain impartiality of auditors, the bank consistently follows the practice of rotating audit firms.

Credit Risk

ProCredit Bank Georgia, with ProCredit Group, defines credit risk that losses will be incurred if the party to a transaction cannot fulfill its contractual obligations at all, not in full or not on time. Within overall credit risk we distinguish between customer credit risk, counterparty risk (including issuer risk) and country risk. Credit risk is the most significant risk facing the Bank, and customer credit exposures account for the largest share of that risk.

Customer credit risk

The key objectives of credit risk management are to achieve a high-quality loan portfolio, low risk concentrations within the loan portfolio and appropriate coverage of credit risks within loan loss provisions. Taking into account the diversification of business sectors the Bank cooperates with and the experience ProCredit Bank Georgia has gained in operating in the market over the past 22 years, the Bank has extensive expertise to limit customer credit risk effectively.

ProCredit Bank Georgia serves a broad spectrum of clients, ranging from relatively small business clients with increasingly formalized structures to larger SMEs. For lending operations, we apply the following principles:

- Intensively analyzing the debt capacity of our loan clients (the Bank doesn't apply any scoring model)
- Carefully documenting credit risk analysis and processes conducted during lending operations, ensuring that the analysis performed can be understood by knowledgeable third parties
- Strictly avoiding over-indebtedness of Bank's clients
- Building a personal and long-term relationship with the client, maintaining regular contact
- Strictly monitoring the repayment of credit exposures
- Applying closely customer-oriented, intensified loan management in case of arrears
- Collecting collateral in the event of insolvency

The Bank's framework for managing customer credit risk is presented in the relevant policies and standards, prepared at the ProCredit group level. The policies, among other things, define the responsibilities for managing credit risk in the Bank, the principles for organizing lending business, the principles for granting loans, and the framework for the valuation of collateral for credit exposures. The standards contain detailed explanations of the Bank's lending operations with business clients and private clients and of the range of credit offered. They also set forth the rules governing restructuring, risk provisioning and write-offs. Thus, the policies and standards define risk-mitigating measures for the predisbursement phase (credit risk assessment) and post-disbursement phase (e.g. regular monitoring of the financial situation, review of early warning indicators, and both intensified and problem loan management).

One of the main principles of ProCredit Bank's approach to managing credit risk is intensively analyzing the debt capacity of the Bank's clients and rigorously avoiding their over-indebtedness. It is essentially important to assess FX risks for the clients who have loans in foreign currency and/or have assets/liabilities denominated or indexed in foreign currency. High fluctuation can have a negative impact on payment capacity of the client. For this, the Bank uses a particular model of FX stress at the individual client base. Thus, the availability of buffers for stress situations related to FX fluctuations is considered in the credit committee decision-making process for all credit exposures.

All credit decisions in the ProCredit Bank are taken by a credit committee. Its members have approval limits that reflect their expertise and experience. All decisions on Small and Medium credit exposures are taken by the credit committee at the Bank's head office. If the exposures are particularly significant for the Bank due to its size, the decision is made by the Supervisory Board of the Bank, usually following a positive vote issued by the responsible team at ProCredit Holding.

The credit risk management policies of the Bank limit the possibility for unsecured credit operation. Depending on the risk profile and the term of exposure, loans may also be issued without being fully collateralized. As a general rule, credit exposures with higher risk profile are covered with solid collateral, mostly through mortgages.

The valuation of collateral is conducted by external, independent appraisers. The Bank regularly monitors the value of all collateral items. The verification of external appraisals and the regular monitoring activities are carried out by the specialist staff members at ProCredit Bank Georgia.

In 2021, the share of financial guarantees (InnovFin, Deep and Comprehensive Free Trade Area (DCFTA) agreement with European Union guarantee facilities) in total collateral coverage has relatively increased. Different financial guarantees aim to facilitate access to finance for innovative businesses and SMEs in general. The overall impact of implementing financial guarantee programs for our clients will be positive for the development of the country's economy.

ProCredit Bank Georgia plans to increase the share of financial guarantees, therefore increase the opportunity for more business clients to have access to the funds with lower collateral and/or capitalization requirements.

In total collateral, the main share is comprised of real estate, financial guarantees and cash collateral, which equals approximately 94% in 2021.

Loan portfolio quality

The early detection of an increase in credit risk at the level of individual credit exposures is incorporated into all lending-related processes, resulting in a rapid assessment of the degree of financial difficulty faced by clients. The respective indicators are developed and implemented for the early identification of risks based on quantitative and qualitative risk features. These include, but are not limited to, declining account turnover or volume, high usage of granted credit lines and overdrafts over a longer period of time, and arrears. The responsible staff member checks whether there are indications of increased risk default and, if necessary, ensures that additional steps are taken in accordance with the policies. Reports about risk indicators are regularly delivered to the branch manager, the Bank's head office and in aggregated form to ProCredit Holding. The use of early warning indicators and the close monitoring of clients allow for improved tracking of increases in credit risk related to individual credit exposures (migration risk).

Once a higher risk is detected for credit exposure, it is placed under intensified management. This implies close communication with the client, identification of the source of higher credit default risk and close monitoring of the client's business activities. Decisions on measures to reduce the credit default risk for individual credit exposures are taken by authorized decision-making bodies for the credit exposures in question.

Credit risk at the portfolio level is assessed on a monthly basis and, if necessary, more frequently. This includes an analysis of portfolio structure and quality, restructured exposures, write-offs, the coverage ratio (risk provisions in relation to past due portfolio) and concentration risk. For the ProCredit Bank, the most important indicator of loan portfolio quality is Asset Quality Indicator (AQI).

According to the Asset Quality Indicators loan portfolio is divided into performing, underperforming and default (non-performing) loan portfolio.

The process of assigning exposures to these categories is based on a risk classification system and additional risk characteristics of the exposures (e.g. whether a loan has been restructured). The indicators allow for a clear overview of the quality of the Bank's portfolio and provide support for the process of credit risk management.

We also track the degree to which credit exposures of underperforming and defaulted class (which includes but is not limited to clients past due by more than 30 days and 90 days) are covered with loan loss provisions, as an indicator of the adequate provisioning of our loan portfolio. The portfolio of Forbearance measures (restructured exposures), the corresponding provisions, the level of write-offs and recoveries from written off loans are also closely monitored.

Loan portfolio quality indicators are stable for 2021 and credit risk ratios stay at a comfortable level.

The high granularity of the loan portfolio of the Bank is a highly effective credit risk-mitigating factor for concentration risk. This level of diversification is a consequence of lending to small and medium business in various economic sectors and geographic distribution.

Exceptional events which could have an impact on large areas of the loan portfolio (common risk factor) are analyzed and discussed at the group and bank level. This can lead to the imposition of limits on risk exposures towards certain groups of clients, e.g. in specific sectors of the economy.

Counterparty risk, including issuer risk

ProCredit Bank defines counterparty risk, including issuer risk, as the risk that a counterparty/issuer cannot fulfil its contractual obligations at all, not in full or not on time. Counterparty risk at ProCredit Bank mainly arises from keeping highly liquid assets for managing liquidity. There are also structural exposures towards the National Bank of Georgia in the form of mandatory minimum reserves.

Counterparty risk is managed according to the principle that our liquidity must be placed securely and in a manner, which is as diversified as possible. While the Bank tries to generate some income from these assets, the overriding objective is to ensure secure placement and timely availability, i.e. risk considerations predominate. For this reason, we only work with carefully selected, reliable banks which normally have high credit ratings, we typically place our money for short terms (up to one month, but typically shorter) and we use only a very limited number of simple financial instruments.

Issuer risk is likewise managed according to these principles. ProCredit Bank is prohibited from engaging in speculative trading. As a matter of principle, only highly liquid papers are bought by the Bank, typically with a maximum maturity of one year. Liquidity in local currency is predominantly invested in the papers of the NBG or bonds issued by the Ministry of Finance of Georgia. EUR or USD, on the other hand, are generally placed with banks in the OECD countries. The impact of market price changes on the Bank is limited. The reasons are that the volume of securities is rather low, their maturities are short and issuers are carefully selected based on conservative risk criteria.

Typically, our counterparties are the National Bank of Georgia, the Georgian State and commercial banks. The main types of exposure are account balances, short-maturity term deposits, highly liquid securities, and, on a limited scale, simple derivative instruments for liquidity management and hedging purposes (particularly foreign currency swaps).

The exposures towards counterparties and issuers are managed based on a limit system. ProCredit Bank concludes transactions only with counterparties that have previously been carefully analyzed and for which a limit has been approved. The total limit towards a non-OECD bank or banking group may not exceed 10 % of the ProCredit Bank's CRR capital without prior additional approval from Group ALCO or the Group Risk Management Committee. For an OECD bank, the threshold is 25 %. The typical maximum maturity of our term deposits is one month; longer maturities than 3 months must be approved by Group ALCO or the Group Risk Management Committee. Approval is likewise required before any investments in securities, except for NBG papers in the local currency with a remaining maturity of up to three months.

In order to avoid risk concentrations, an additional maximum limit towards each banking group and each state group (total exposure towards the central bank, government and state-owned entities) exists.

Market risks

Market risks comprise the risk of potential losses from shifts in market prices, such as exchange rates or other parameters which influence prices. Relevant market risks for ProCredit Bank are foreign currency risk and interest rate risk in the banking book. ProCredit Bank manages market risks in such a way that their impact is as limited as possible from an overall risk perspective. In accordance with the Bank's risk strategy, foreign currency risk and interest rate risk may not be incurred for speculative purposes; foreign currency derivatives and interest rate derivatives may only be used for hedging purposes or to obtain liquidity. ProCredit Bank is strictly a non-trading book institution.

Foreign currency risk

We define foreign currency risk as the risk that an institution incurs losses or is negatively affected by exchange rate fluctuations. Foreign currency risk can have adverse effects on income and can lead to a decline in regulatory capital ratios.

Results are impacted negatively when the volume of its assets and liabilities denominated in foreign currencies do not match and the exchange rates move unfavourably. The key risk indicator that captures the balance sheet discrepancy for each currency is the open currency position (OCP). The total OCP is limited to 10% of the Bank's CRR capital unless a deviation from this limit has been approved by the Group ALCO or Group Risk Management Committee. A threshold of 7.5% of a ProCredit bank's CRR capital has been defined as an early warning indicator for the total OCP, and ±5% for each individual currency OCP.

Foreign currency risk can reduce regulatory capital ratios as the capital of the bank is held in the local currency while many of the assets it supports are denominated in foreign currency. In that case, local currency depreciation can result in a significant deterioration of capital adequacy if the foreign currency assets appreciate (from a local perspective) and the Bank, therefore, has higher risk-weighted assets but the capital remains unchanged. To mitigate this risk, the Bank aims to increase the share of assets in the local currency. At least quarterly, currency risk stress tests are performed within the capital adequacy forecasting process that depicts the effects of unfavourable exchange rate developments on the Bank's capital ratios.

Interest rate risk in the banking book

Interest rate risk is the risk of incurring losses driven by changes in market interest rates and arises from structural differences between the repricing maturities of assets and liabilities. It is measured on a regular basis, at least quarterly.

In order to manage interest rate risk, ProCredit Bank focuses on issuing variable-rate loans. In this way, the repricing maturities of assets can be better matched to the repricing maturity of liabilities, even when liabilities have shorter maturities than loans. In order to grant variable-rate loans in a transparent manner, the Bank uses a publicly available interest rate as a benchmark when adjusting the interest rates (LIBOR, EUROBOR, the NBG refinancing rate). Financial instruments to mitigate interest rate risk (hedges) are not available in local currency.

The Bank's approach used to measure, monitor and limit interest rate risk is based on repricing gap analyses. The assets and liabilities are distributed across time buckets according to the terms of the underlying contractual agreements. The Bank measures the interest rate risk based on two indicators: EVI — economic value impact, a longer-term perspective, and IEI — interest earnings indicator, 12 months perspective (P&L effect). The economic value impact (EVI) when simulating a simultaneous detrimental (upward or downward) interest rate shock across all currencies must not exceed 15% of the bank's CRR capital; the early warning indicator for each currency is set at 10% (non-netted in each case). The P&L effect is deemed significant if it exceeds 20% of the bank's projected net Interest Income of the current year as per the business plan (early warning indicator). The limit is set at 25%.

Operational and fraud risk

In line with CRR, we define operational risk as the risk of loss resulting from inadequate or failed internal processes, people or systems or external events. This definition includes fraud risk, IT and information security risks, legal risk, reputational risk and outsourcing risk. Policies on operational risk management have been implemented since 2009; they have been approved by the Management of the bank and are updated annually.

The principles set forth in the policies comply with the requirements for the standardized approach for operational risk pursuant to CRR, the operational risk management regulations of the National Bank of Georgia, the cybersecurity framework of the National Bank of Georgia and international best practices.

The aim of operational risk management is to detect risks at an early stage and to avoid the recurrence of loss events. The main tools utilized are the group-wide Risk Event Database (RED), the annual risk assessments of operational and fraud risks, established Key Risk Indicators (KRI) and the analysis of all new services and processes in a structured procedure, the New Risk Approval (NRA) process.

The Risk Event Database was developed to ensure that all operational risk events identified in the ProCredit group are documented, analyzed and communicated effectively. All ProCredit banks document their risk events using the provided framework, which ensures that adequate attention is paid to the implementation of necessary corrective or preventive measures for reducing or avoiding operational and fraud risk.

In contrast to the ex-post analysis of risk events as recorded in the Risk Event Database, annual risk assessments are systematically performed in order to identify and evaluate key risks and assess the adequacy of the control environment. These two tools complement each other and provide an overall picture of the operational risk profile for ProCredit Bank.

Risk indicators are also used to identify elevated fraud risk in specific areas of banking operations or specific outlets that could be used by potential fraudsters. These indicators are analyzed regularly and where needed preventive measures are agreed on.

To complete the management of operational risk, all new services need to be analyzed to identify and manage potential risks before implementation (NRA process).

In order to limit IT risks, the ProCredit group has defined standards for IT infrastructure, business continuity and information security. At the Bank level, ProCredit Bank incorporates the requirements from the National Bank of Georgia into the IT/information security risk management framework. Regular controls of information security and business continuity are part of existing processes and procedures. The Bank carries out a classification of its information assets and conducts an annual risk assessment on its critical information assets. The business continuity framework implemented in the bank ensures that these risks are understood by all members of staff that critical processes are identified and that resources are allocated to restore operations, in line with the prioritization of processes.

The risk of money laundering and terrorism financing

ProCredit Bank attaches great importance to providing transparent and socially responsible banking services. The Bank's code of conduct and the exclusion list, together form a binding frame of reference for all of our staff members by documenting ProCredit's refusal to enter into business relationships with individuals or companies whose activities are incompatible with the ProCredit group's and Bank's ethical values.

ProCredit Bank adheres to the uniform policy framework of the Group Anti-Money Laundering Policy (Group AML Policy) and accompanying group standards and guidelines, all of which are in compliance with German and EU regulatory requirements as well as the guidelines issued by the Basel Committee on Banking Supervision (BCBS) and the Financial Action Task Force (FATF). In addition to applying international standards and best practice in the area of AML, ProCredit Bank complies with national rules and regulations.

In order to implement the highest standards in this area, any national anti-money laundering, counter-terrorism financing or customer due diligence legislation that is of a higher standard than that provided by the Group AML Policy must be applied by the respective ProCredit Bank.

The Group AML framework includes the following central elements:

- The Group AML team at ProCredit Holding acts as the central unit for the
 prevention of money laundering, terrorism financing and fraud throughout the
 ProCredit group. Besides providing the group policy framework and performing
 AML training measures, Group AML conducts regular controls in ProCredit banks
 to monitor the implementation of the Group AML Policy.
- The Bank appoints a dedicated AML Officer who regularly reports to the Management Board (or the Supervisory Board, if required) of the Bank and to the Group Anti-Money Laundering Officer at ProCredit Holding.
- Constant AML training for all Bank employees are conducted, both when staff enter
 the Bank and on an ongoing basis within the framework of the Bank's training plan,
 in accordance with the Group AML Policy.
- In accordance with the Group Customer Due Diligence (CDD) Standard, ProCredit Bank applies strict Know Your Customer (KYC) rules in its customer due diligence procedures.
- The Bank maintains a risk classification system for its customers and applies due diligence and monitoring procedures accordingly.
- All customers and transactions of the Bank are screened against relevant international sanctions and embargos as well as national and internal lists of politically exposed persons (PEP).

- ProCredit Bank applies consistent measures for data and transaction monitoring. A
 uniform IT-based monitoring system in all ProCredit Banks ensures an equally high
 standard in data, transaction and account monitoring throughout the group.
- The risk of money laundering, terrorism financing, fraud and other financial crime
 is assessed on an annual basis for the whole ProCredit group, allowing identified
 risks to be addressed and mitigated through specific measures.
- The Bank co-operates with criminal investigation authorities in the country. All activities raising suspicion of money laundering, terrorism financing or financial crime are reported to the responsible Financial Intelligence Units (FIU) as well as to the Group Anti-Money Laundering Officer. On the group level, the Group AML Officer co-operates with criminal investigation and law enforcement agencies in Germany and abroad.

ProCredit Bank has established the compliance function, which bears responsibility for adhering to national banking regulations and reports regularly and ad-hoc basis to the Management of the Bank and the Group Compliance Officer.

The Bank is in full compliance with all regulatory requirements concerning the prevention of money laundering and terrorism financing. Moreover, the Bank has implemented group-wide guidelines on the prevention of money laundering and terrorism financing, which in many respects are stricter than the legal requirements prevailing in the country.

Liquidity and funding risk

Liquidity and funding risk addresses the ProCredit Bank's short- and long-term ability to meet its financial obligations in a complete and timely manner, even in stressful situations. In general, liquidity and funding risk is limited in the Bank by the fact that we primarily issue instalment loans with monthly repayments, financed largely by customer deposits. Our deposit-taking operations focus on our target group of business clients and savers, with whom we establish strong relationships. The financial crisis has shown that our customer deposits are a stable and reliable source of funding. As of end-December 2021, the largest funding source was customer deposits.

We measure our short-term liquidity risk using a liquidity gap analysis, among other instruments and monitor this risk based on a 30-day liquidity indicator (Sufficient Liquidity Indicator, SLI) and "Survival period", as well as in accordance with the minimum liquidity ratios stipulated by the National Bank of Georgia (NBG Liquidity Coverage Ratio, LCR) and CRR (CRR Liquidity Coverage Ratio, LCR). The SLI measures whether the institution has sufficient liquidity and expected inflows for the outflows of funds in the next 30 days. The survival period is the time period during which the Bank can meet all its payments due without needing to generate additional funds. The calculations apply outflows derived from historical analyses of deposit movements in the banks. Liquidity Coverage Ratios indicate whether the Bank has sufficient liquidity to cover the net outflows expected in the next 30 days, even in the event of a specified severe economic shock scenario.

In addition, early warning indicators are defined and monitored. The indicators in this respect are: Total SLI or per local and hard currency, Interbank market indicator, Overnight funding indicator and Survival period, based on extended market stress scenario.

Market-related, combined and longer-term stress tests are conducted monthly and ad hoc to make sure that ProCredit Bank keeps sufficient liquid funds to meet its obligations, even in difficult times. Moreover, the Bank has a liquidity contingency plan. If unexpected circumstances arise and the Bank proves not to have sufficient liquid funds, the ProCredit group has also developed a liquidity contingency plan and ProCredit Holding would step in as a "lender of last resort". ProCredit Holding keeps an adequate liquidity reserve available for this purpose. The amount of the liquidity reserve is determined on the basis of group stress tests and monitored on a regular basis.

The liquidity of the Bank is managed on a daily basis by the treasury department based on cash flow projections which are approved by the ALCO and monitored by the risk management department on a daily basis.

ProCredit Bank manages, measures and limits funding risk through business planning, maturity gap analysis and relevant indicators. The funding needs of the Bank, identified in the business planning process, are monitored and regularly reviewed at the group level, as well. Group ALCO and Bank's ALCO monitor the progress of all individually significant transactions with external funding providers, especially international financial institutions. ProCredit Holding and ProCredit Bank Germany also offer bridge financing in the event that a funding project is delayed. An important indicator to measure funding risk is deposit concentration. This is defined as the share of deposits of the 5 largest non-financial customer depositors or all non-financial customer depositors having more than 1% share in the total non-financial customer deposit portfolio. The reporting trigger is set at a level of deposit outflow assumptions.

Capital management

Capital management in the ProCredit group is guided by the principle that neither a ProCredit bank nor the ProCredit group as a whole may at any time incur greater risks than they can bear. This principle is monitored using different indicators for which early warning indicators and limits have been established. The indicators for ProCredit Bank include, in addition to regulatory standards of the National Bank of Georgia, a capital adequacy calculation in accordance with CRR requirements, a Tier 1 leverage ratio in accordance with CRR and an internal capital adequacy assessment.

The capital management framework has the following objectives:

- compliance with regulatory capital requirements
- ensuring internal capital adequacy
- compliance with the internally defined capital requirements and creation of a sufficient capital buffer to ensure the bank's capacity to act
- support for the bank in implementing its plans for continued growth

Whereas the capital requirements for the ProCredit group are imposed and monitored by BaFin and by the Supervisory College pursuant to Section 8a KWG, the ProCredit Bank is subject to the requirements imposed by the National Bank of Georgia.

Pillar 1 and combined buffer

Starting from December 2017, the NBG reviewed the minimum Pillar 1 and Pillar 2 capital requirements and defined additional capital buffers. The minimum requirements for Common Equity Tier 1, Tier 1 and total regulatory capital have been decreased and minimums of 4.5%, 6% and 8%, respectively (7%, 8.5%, 10.5% previously) have been established, excluding additional capital buffers. JSC ProCredit Bank, Georgia is required to hold own funds, which are at all times greater than or equal to the above capital requirements.

Furthermore, banks are required to hold additional combined buffer through Common Equity Tier 1. The combined buffer consists of the conservation, the countercyclical and the systemic buffers. The rate for the conservation buffer has been set at 2.5% of risk-weighted assets, while a rate of 0% has been set for the countercyclical buffer for all banks. The countercyclical buffer can vary within the range from 0% to 2.5% and shall be reviewed periodically, based on the financial and macroeconomic environment. For systemically important commercial banks, the systemic buffer has been introduced. PCB Georgia is not considered a systemic bank; therefore, 0% for systemic buffers is required from the bank.

Pillar 2

In accordance with the Basel III framework, commercial banks within the framework of Pillar 2, should hold capital adequacy buffers for those risks that aren't sufficiently covered under Pillar 1. To formalize and establish this framework, the National Bank of Georgia introduced "Rule on Additional Capital Buffer Requirements for Commercial Banks within Pillar 2".

In accordance with this Rule, Pillar 2 capital requirements include requirements for unhedged currency induced credit risk buffer, which was previously integrated into Pillar 1.

Besides the abovementioned buffer, Pillar 2 framework determines capital buffer for credit portfolio concentration risk (single name as well as sectoral concentration risk), net stresstest buffer based on supervisory stress-test results and net GRAPE buffer determined through the supervisory process - General Risk Assessment Program (GRAPE) by NBG.

It's important to note, that capital buffers under Pillar 2 should be proportionately incorporated in capital requirements. For the purpose of complying with these requirements, commercial banks have been given appropriate timeframes.

COVID-19 Reduced requirements were applicable for the buffers of pillar 1 and pillar 2, therefore above mentioned figures represent standard requirements of the National Bank of Georgia before pandemics. In the last year the bank recovered the capital buffers that were reduced due to COVID-19.

Environmental management

Commitment to environmental protection is an integral part of our identity. Our systematic approach to environmental management aims to: enhance our internal resource efficiency; help mitigate negative environmental and social impacts of our clients' activities; and finance green investments. As of end-2021, 15% of the ProCredit Bank Georgia's loan portfolio consisted of "Green" loans.

Environmental protection and awareness have been important topic for us for many years. We do not support activities that are harmful to the environment and society, and we both maintain and further develop structures to continuously improve our environmental impact and that of our clients. Over time, we have increasingly formalized our approach to managing and improving our environmental performance. Today, we have an established and comprehensive environmental management system (EMS) that for several years has been continuously granted certification under international best practice standards – ISO 14001:2015.

As a group that consists mostly of banks, the indirect aspects and impacts arising from our clients' operations naturally have a higher impact than our own resource consumption and management. At the same time, we see how valuable the continuous improvement of our internal resource consumption is, as we recognise that it supports the spread of green technologies in the countries of operation. Therefore, we have set up an EMS with three pillars to manage all our environmental aspects and impacts.

Pillar I - Internal environmental management

Our approach to internal environmental management is based on processes and procedures that help us to systematically reduce our direct environmental footprint. Through green investments in the banks' infrastructure, we support the spread of green technologies in the countries of operation. Communication about environmental issues raises awareness in ProCredit institutions and leads to improved resource consumption.

Car fleet

For financial institutions the main spurce of carbon emissions is usually emissions from transport. For several years ProCredit Bannk Georgia has tried to reduce the impact from our car fleet by purchasing more and more electric vehicles. By the end of 2021 100% of our car fleet is comprised of EVs. Thus we as an institution, made a huge step towards carbon neutrality.

Head Office building certification

Since December 2020 the Head Office of ProCredit Bank Georgia in Tbilisi has been entered into the list of green buildings around the world. It is the first building in Georgia to have its resource efficiency confirmed with an EDGE international certification. International energy experts audited the bank HQ, which combines modern architectural design with energy, water and material efficiency, following the environmentally-oriented philosophy of ProCredit group.

ProCredit Bank Georgia hopes to become a role model for other companies in the market, encouraging them to take similar environmental initiatives with the aim to reduce their environmental footprint. We have hosted online seminars in 2021 highlighting our success and sharing the experience and benefits of EDGE certification with our partners.

Solar power plant project

ProCredit is the only bank in the country to operate its own solar power plant – with the system being used not only to generate electricity for internal use but also to charge its fleet of electric vehicles.

In June 2020, a 500 m² solar panel array has been installed on the roof of its head office building in the centre of Tbilisi at 21 Alexander Kazbegi Avenue. In 2021 the station generated more than 120 000 kWh of electricity, avoided emiting 10 tons of CO2 and replaced 9% of electricity consumption in head office. The bank's contribution to environmental protection, in particular from the solar power plant project, is clearly visible. Data on solar energy generation, reduced emissions and other saved resources is collated in real-time and displayed on a special-purpose screen on the side of the building, thus making the information available to everyone. In the future we are considering further replacing our electricity consumption by green electricity generated from solar plants.

Water resource management

Water consumption management is one of the most important aspects of our environmental management system. For years we have been introducing measures to use the least possible amount of water in our head office and other buildings. Since June 2018, we collect rainwater from the Head Office (HO) building roof. In 2021 we installed water flow measurement sensors on main water pipes to be able to closely monitor consumption and instantly detect any possible leaks.

Waste management

Waste management is an activity that we value due to its positive impact on the environment, especially in Georgia, where the proper waste management is not very common. We guide with the principle "waste producer pays waste placement/elimination costs." In 2021, Procredit Bank handed over to the waste management company for processing 2400 kg paper and cardboard, 150 kg e-waste and 189 kg glass waste.

Pillar II - Management of environmental and social risk in lending

We operate in a country that is often characterized by businesses that are at a developing level of enforcement of environmental and social standards. However, ProCredit Bank Georgia has been operating in this environment for the last two decades, and we have developed and implemented robust processes for our lending operations. These are tailored to the risk profile of SME clients, facilitating the successful management of high environmental and social standards.

By issuing a credit facility, the Bank aims to contribute to an improvement in the economic situation of the clients and their families and hence to overall economic development. To ensure that the credit exposures granted by the Bank are used in compliance with our ethical, environmental and social standards, a number of eligibility criteria have been defined. These eligibility criteria set the requirements regarding the business activity of the potential borrower, mitigate the likelihood of money laundering and terrorist financing, and consider the environmental and social impact of the potential borrower.

Despite our inclusive approach and openness towards the many different business models of our clients, there are certain harmful practices and activities that ProCredit Bank refuses to support. We do not support activities that are incompatible with our ethical values, such as manufacturing or trading in weapons or narcotics, underground mining and the like, even if such activities are legal. Clearly, activities involving forced labor, child labor, involuntary resettlement, prostitution, etc., are also unacceptable. They are summarized in our Exclusion List, which is also part of our Code of Conduct and in line with IFC's exclusion list, and we do not enter into any business relationships with individuals or companies involved in them.

Our efforts to minimize Environmental & Social risks are not based on simple scoring systems. Rather than simply refusing to do business with companies because they do not score well with regard to certain criteria, we prefer to engage them in dialogue to discuss how our services can help to improve their environmental and social performance in an economically sound way.

We have implemented a three-step process for managing the E&S risk lending in line with the credit cycle, in which we:

- 1. Screen the client's business activities against our Exclusion List.
- 2. Use pre-defined list to categorize the client's activities according to the degree of environmental, health and safety risk.
- 3. Conduct an on-side individual environmental and social risk assessment.

To guide our staff in the analytical process, we have designed an E&S risk categorization system based on international standards that assign individual economic sectors to the high, medium or low environmental risk category, depending on their potential environmental and social impact. Companies with business activities that fall into the medium- or high-risk categories are subjected to an individual assessment of their performance with regard to environmental, health and safety issues. An assessment of the social conditions in a company is carried out for all business clients in order to ensure that proper working conditions are in place and that labor and human rights are respected.

For the assessment of environmental risks, bank staff is supported by a sector-specific assessment form and guidance notes which highlight the particular risks for each sector. This allows our staff to better understand the processes and detect any possible issues, at which point they can discuss with the clients the measures to improve the environmental and social performance of the business.

The purpose of this assessment is to make sure that the company's owners are aware of all environmental, health and safety issues, and that appropriate processes are in place to manage any risks. We foster active discussions with our clients to point out new investment options or changes in common practices that can help them increase their resource efficiency and sustainability. In particular, we look at legal compliance; management of land, waste, water, soil, emissions and hazardous substances; site safety and social integrity. To this end, we interact with all our clients directly and conduct on-site visits to strengthen the relationship.

By 31 December 2021, 74% of the financed activities in the Bank have a low environmental risk and 22 % of activities bear a medium environmental risk, 4% of the loans go towards financing activities with a high environmental risk. Since we acquired new high risk client the exposures of high risk portfolio has increased. That is not to say that clients in these sectors necessarily pose a greater credit risk, but merely that a more specialized assessment system is required to analyze the complexity of their business activity.

The share of the financed activities with high environmental risk in the total portfolio went up to 4 % in 2021 and mainly includes mining stone and sand, importing and distributing of agriculture fertilizers and pesticides related activities, production of pharmaceutical products-bacteriophagesand plastic production.

Generally, we don't refuse the clients with high ecological and environmental risks on financing; instead, we profoundly analyse their activities in the frame of environmental and social risks, to make sure that the risks are managed and that the risks won't transmit into real harmful influence on environment and society.

Pillar III - Green Finance

With our green finance activities, we directly promote green investments in the countries of operation and support clients who want to improve their business processes in an environmentally sound manner by investing in energy efficiency, renewable energies, or environmental protection.

Keeping in mind the environmental problems and high energy intensity in Georgia, we wish to accelerate the adoption of energy-efficient and renewable energy technologies, as well as to incentivize and support businesses with their environmentally-friendly investments. By encouraging our clients to take a green approach to their business, we minimize our indirect environmental impact and contribute to the mitigation of and adaptation to climate change.

For this purpose, we have implemented the Group Guidelines – Green Finance, which define the process and eligibility criteria for providing green finance to businesses and private clients throughout the entire ProCredit Group, including PCB Georgia. In particular, the guidelines promote investments in:

- Energy-efficient equipment and processes (EE)
- Renewable energy technologies (RE)
- Environmentally friendly projects with a direct positive impact on the environment.

2021 in particular has been a milestone year for investment in solar energy. With the instalment of our own solar station on the roof of our head office ProCredit Bank Georgia has always been an innovator on the market and with increased interest from clients we have established our institution as one of the leaders in the field.

One of the main prospects of green portfolio development is development in the evectric vehicle financing market. The market for electric vehicles is growing with considerable pace in Georgia, creating new business opportunities in the field. To show our commitment to EV future and reduce the discomforts of swithching to electric, ProCredit Bank will install free to use electric chargers in every region of Georgia.

By 31 December 2021, the volume of the Green Finance share in the total portfolio consists of 15.0%.

One of our sustainability goals is to continue to promote investments in environmentally-friendly technologies and businesses. We will be focused on carrying out thorough assessments of all our business clients, providing advice for better management of environmental and social risk, and further improving our internal environmental and social regulations. This approach is in line with our long-term development strategy and our core values.

Our Approach to Staff

The success of our business strategy and our ability to deliver valuable service to our clients depends on the skills and attitude of our staff and management. We aim to build strong, visible, sustainable institutions founded on a commitment to staff development and a core set of ethical principles. We aim to sustain, together with our managers, a corporate culture that is proactive, productive and professional, as well as socially responsible, where our staff enjoys a long-term perspective and career-long professional development opportunities.

The strong management teams are key to our solid and long-term oriented approach to staff. The senior managers have a deep understanding of their banks and of the group as a result of having been with the group for on average more than 12 years and of having all graduated from (and now being teachers at) our management academy.

The fact that we generally look for employees who value and seek to promote the "common good" and share a similar set of values is also a key differentiating factor of our approach to staff. In addition to good logical and analytical skills, we pay particular attention to the candidate's philosophical attitude, understanding of democracy, ability to dialogue and capacity for empathy. In that context, we also value candidates with a university background in humanities and social sciences.

The primary objective of our approach to staff recruitment and development is to support the business and risk strategy of the group by having the right profile of employees in order to:

- (1) Provide high quality and customer-oriented services
- (2) Ensure an optimal organization of our branches and departments
- (3) Create an atmosphere for our staff which is both stimulating and enjoyable

A number of key initiatives are now well-established:

• standard recruitment steps for all potential recruits in place and the six-month stipend-supported "ProCredit Onboarding Programme" provided in the Training Center in Serbia, in English (Note: due to the Covid-19 Pandemic, this programme for 2021 was held online);

- structured training for new employees which starts after finishing the abovementioned Onboarding Programme and contains period from 6 months up to one year, according to the position;
- the group's salary structure, where any salary existing in the organization is relevant to the scale steps, where going to the next step (salary raise) takes place according to the qualification and results as shown in the current year. There are additional requirements for salary increases for higher steps, namely mandatory training courses in ProCredit Academies. The scale was fully implemented in 2014;
- a comprehensive approach to staff appraisal, supported by improved software to enable personalized professional development for each employee of the ProCredit group;
- comprehensive training for our middle managers and high potential staff through the ProCredit Banker Academy (one-year course) and the ProCredit Management Academy (three-year course) provided in our international academy in Germany, specialized position-specific pieces of training and group-wide thematic workshops in the areas of, for example, business development, credit risk, environment, as well as general training for all staff, including a one-week ethics course;
- English courses in our language training centers;
- The group-wide Code of Conduct distributed and discussed regularly with all employees.

The ProCredit Bank's remuneration system is in line with our sustainable business and risk strategy and does not encourage excessive risk-taking by our employees. The remuneration structure of the ProCredit Bank has the following objectives:

- to attract and retain staff and managers who have the necessary social and technical skills and have the willingness to engage;
- to encourage staff to assume responsibility, to effectively manage the operations of the bank and to work together as a team;
- to support the development and maintenance of long-term working relationships;
- to ensure that the remuneration is perceived to be transparent and fair in order to
 encourage staff to perform their duties in line with the conservative risk profile of
 the ProCredit Bank.

The remuneration approach in ProCredit Bank aims to provide a long-term perspective to our staff and managers. A transparent salary structure with fixed salaries is a key aspect in this context;

In addition to a fair salary, we offer every ProCredit staff member comprehensive training and rewarding professional opportunities. The potential to participate in our professional development programs represent a significant benefit for our staff. Participation in basic and advanced training measures is thus perceived by our staff to be an important part of the overall compensation package. ProCredit Bank invests significant amounts in training, and the expenditures for training measures are a substantial part of the bank's overall personnel expenses.

PROCREDIT BANK GROUP Management Report - 31 December 2021

Other important factors which build long-term relationships between our staff and ProCredit are the interesting jobs we offer, flat organisational structure, transparent promotion opportunities; it is our standard practice to announce internal vacancies for job openings and filling most of the vacant positions from internal staff; it should also be mentioned that our senior and middle management staff predominantly come from within the bank. All of this we believe creates a stimulating and professional working environment.